Form 10-K

☑ ANNUAL REPORT PURSUANT TO SECTION 13 OR 15(d) OF THE SECURITIES EXCHANGE ACT OF 1934 For the fiscal year ended: **December 31, 2012**

OR

☐ TRANSITION REPORT PURSUANT TO SECTION 13 OR 15(d) OF THE SECURITIES EXCHANGE ACT OF 1934 Commission file no. 1-33741



A. H. BELO CORPORATION (Exact name of registrant as specified in its charter)

Delaware

(State or other jurisdiction of incorporation or organization)

P. O. Box 224866, Dallas, Texas 75222-4866

(Address of principal executive offices, including zip code)

38-3765318

(I.R.S. Employer Identification No.)

(214) 977-8200

(Registrant's telephone number, including area code)

Securities registered pursuant to Section 12(b) of the Act:

Title of each class

Name of each exchange on which registered

Series A Common Stock, \$.01 par value Preferred Share Purchase Rights New York Stock Exchange

Securities registered pursuant to Section 12(g) of the Act:

Series B Common Stock, \$.01 par value (Title of class)

Indicate by check mark if the registrant is a well-known seasoned issuer, as defined in Rule 405 of the Act. Yes \Box No $\underline{\lor}$
Indicate by check mark if the registrant is not required to file reports pursuant to Section 13 or Section 15(d) of the Exchange Act. Yes \square No \square
Indicate by check mark whether the registrant (1) has filed all reports required to be filed by Section 13 or 15(d) of the Securities Exchange Act of 1934 during
the preceding 12 months (or for such shorter period that the registrant was required to file such reports), and (2) has been subject to such filing requirements for
the past 90 days. Yes ☑ No □
Indicate by check mark whether the registrant has submitted electronically and posted on its corporate website, if any, every Interactive Data File required to be

submitted and posted pursuant to Rule 405 of Regulation S-T (§ 232.405 of this chapter) during the preceding 12 months (or for such shorter period that the registrant was required to submit and post such files). Yes \square No \square

Indicate by check mark if disclosure of delinquent filers pursuant to Item 405 of Regulation S-K (§ 229.405 of this chapter) is not contained herein, and will not be contained, to the best of registrant's knowledge, in definitive proxy or information statements incorporated by reference in Part III of this Form 10-K or any amendment to this Form 10-K.

Indicate by check mark whether the registrant is a large accelerated filer, an accelerated filer, a non-accelerated filer, or a smaller reporting company. See the definitions of "large accelerated filer," "accelerated filer" and "smaller reporting company" in Rule 12b-2 of the Exchange Act.

Large accelerated filer:	Accelerated filer: ✓	Non-accelerated filer: □	Smaller reporting company: \square
		(Do not check if a smaller reporting company)	

Indicate by check mark whether the registrant is a shell company (as defined in Rule 12b-2 of the Act). Yes \Box No \Box

The aggregate market value of the registrant's voting stock held by nonaffiliates on June 30, 2012, based on the closing price for the registrant's Series A Common Stock on such date as reported on the New York Stock Exchange, was approximately \$76,462,961.*

Shares of Common Stock outstanding at March 1, 2013: 22,127,409 shares (consisting of 19,726,733 shares of Series A Common Stock and 2,400,676 shares of Series B Common Stock).

* For purposes of this calculation, the market value of a share of Series B Common Stock was assumed to be the same as the share of Series A Common Stock into which it is convertible.

Documents incorporated by reference:

Selected designated portions of the registrant's definitive proxy statement, relating to the Annual Meeting of Shareholders to be held on May 16, 2013, are incorporated by reference into Parts II and III of this Annual Report.

A. H. BELO CORPORATION

FORM 10-K

TABLE OF CONTENTS

		rage
PART I		
Item 1.	Business	PAGE 1
Item 1A.	Risk Factors	PAGE 8
Item 1B.	<u>Unresolved Staff Comments</u>	<u>PAGE 10</u>
Item 2.	<u>Properties</u>	<u>PAGE 11</u>
Item 3.	<u>Legal Proceedings</u>	<u>PAGE 11</u>
PART II		
Item 4.	Mine Safety Disclosures	PAGE 12
Item 5.	Market for Registrant's Common Equity, Related Stockholder Matters and Issuer Purchases of Equity Securities	<u>PAGE 12</u>
Item 6.	Selected Financial Data	<u>PAGE 14</u>
Item 7.	Management's Discussion and Analysis of Financial Condition and Results of Operations	<u>PAGE 15</u>
Item 7A.	Quantitative and Qualitative Disclosures about Market Risk	PAGE 29
Item 8.	Financial Statements and Supplementary Data	PAGE 29
Item 9.	Changes in and Disagreements with Accountants on Accounting and Financial Disclosure	PAGE 29
Item 9A.	Controls and Procedures	PAGE 29
Item 9B.	Other Information	<u>PAGE 30</u>
PART II	<u>II</u>	
Item 10.	Directors, Executive Officers and Corporate Governance	PAGE 31
Item 11.	Executive Compensation	<u>PAGE 31</u>
Item 12.	Security Ownership of Certain Beneficial Owners and Management and Related Stockholder Matters	PAGE 31
Item 13.	Certain Relationships and Related Transactions, and Director Independence	<u>PAGE 31</u>
Item 14.	Principal Accountant Fees and Services	<u>PAGE 32</u>
PART I	<u>v</u>	
Item 15.	Exhibits, Financial Statement Schedules	PAGE 33
	<u>Signatures</u>	<u>PAGE 37</u>
	INDEX TO CONSOLIDATED FINANCIAL STATEMENTS	
	Report of Independent Registered Public Accounting Firm	<u>PAGE 39</u>
	Consolidated Statements of Operations for the Years Ended December 31, 2012, 2011 and 2010	PAGE 40
	Consolidated Statements of Comprehensive Loss for the Years Ended December 31, 2012, 2011 and 2010	PAGE 41
	Consolidated Balance Sheets as of December 31, 2012 and 2011	PAGE 42
	Consolidated Statements of Shareholders' Equity for the Years Ended December 31, 2012, 2011 and 2010	PAGE 43
	Consolidated Statements of Cash Flows for the Years Ended December 31, 2012, 2011 and 2010	PAGE 44
	Notes to Consolidated Financial Statements	PAGE 45

PART I

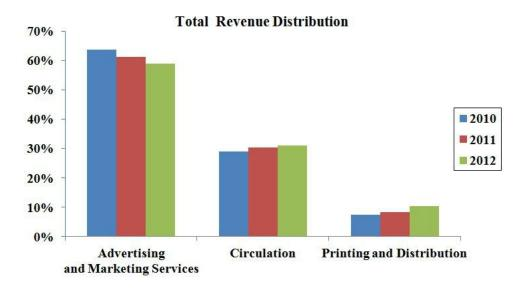
Item 1. Business

A. H. Belo Corporation ("A. H. Belo" or the "Company"), headquartered in Dallas, Texas, is a distinguished newspaper publishing and local news and information company that owns and operates four metropolitan daily newspapers and related websites, with publishing roots that trace to *The Galveston Daily News*, which began publication in 1842. A. H. Belo publishes *The Dallas* Morning News (www.dallasnews.com), Texas' leading newspaper and winner of nine Pulitzer Prizes; The Providence Journal (www.providencejournal.com), the oldest continuously-published daily newspaper in the United States and winner of four Pulitzer Prizes; The Press-Enterprise (www.pe.com) (Riverside, California), serving the Inland Southern California region and winner of one Pulitzer Prize; and the Denton Record-Chronicle (www.dentonrc.com), a daily newspaper operating in Denton, Texas, approximately 40 miles north of Dallas. The Company's newspapers also publish various niche publications targeting specific audiences, and its investments include Classified Ventures, LLC, owner of cars.com, and Wanderful Media, LLC, owner of Find n Save®. A. H. Belo offers digital marketing solutions through 508 Digital and Your Speakeasy, LLC, and also owns and operates commercial printing, distribution and direct mail service businesses. In February 2008, the Company's former parent, Belo Corp. ("Belo") separated its publishing operations in a spin-off transaction (the "Distribution") and A. H. Belo became an independent registrant listed on the New York Stock Exchange (NYSE trading symbol: AHC). All dollar amounts in this Annual Report on Form 10-K are in thousands, except per share amounts unless the context requires otherwise.

The Dallas Morning News' first edition was published on October 1, 1885. It is one of the leading metropolitan newspapers in America and its success is founded upon the highest standards of journalistic excellence, with an emphasis on comprehensive local news and information and community service. The newspaper is distributed primarily in Dallas County and 10 surrounding counties. This coverage area represents the fourth most populous metropolitan area of the country. The Dallas Morning News nine Pulitzer Prizes were awarded for news reporting, editorial writing and photography, with the most recent awarded in April 2010. The Dallas Morning News also publishes Briefing, a condensed newspaper distributed four days per week at no charge to nonsubscribers in select coverage areas; and Al Dia, an award-winning Spanish-language newspaper published on Wednesdays and Sundays and distributed at no charge in select coverage areas. Other news products are also published targeting various communities in the North Texas area. The Dallas Morning News' financial and operating results include the financial and operating results of the Denton Record-Chronicle.

The Providence Journal is the leading newspaper in Rhode Island and southeastern Massachusetts and is the oldest major daily newspaper of general circulation and continuous publication in the United States. The Providence Journal also publishes Journal Express, a weekly publication distributed at no charge to households in select Rhode Island communities. The Press-Enterprise is distributed in the Inland Southern California region, and includes Riverside and San Bernardino Counties. The Press-Enterprise also publishes La Prensa, a weekly Spanish-language newspaper distributed at no charge in select coverage areas, as well as The Weekly, a targeted condensed newspaper distributed mid-week at no charge to nonsubscribers, and Sunday Weekly, a publication that is distributed on Sunday at no charge to nonsubscribers. The Providence Journal and The Press-Enterprise have long histories of journalistic excellence.

The Company's primary revenue is from advertising sold in published issues of its newspapers and on the Company's websites, the sale of newspapers to subscribers and single copy customers, and commercial printing and distribution. The following sets forth the Company's distribution of revenue in 2012, 2011 and 2010 by type:



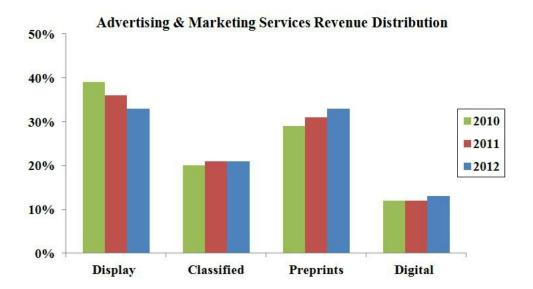
Advertising and Marketing Services Revenue

Advertising and marketing services revenue accounted for approximately 58.7 percent of total revenue for 2012. The Company has a comprehensive portfolio of print and digital advertising products and marketing services and includes:

- **Display** Display revenue results from sales of advertising space within the Company's core newspapers and niche publications to local, regional or national retail and service businesses with local operations, affiliates or resellers.
- Classified Classified revenue, which includes automotive, real estate, employment and other, results from sales of
 advertising space in the classified and other sections of the Company's newspapers.
- **Preprint** Preprint revenue results from sales of preprinted advertisements or circulars inserted into the Company's core newspapers and niche publications, or distributed by mail or third-party distributors to households in targeted areas in order to provide total market coverage for advertisers. The Company developed capabilities that allow its advertisers to selectively target preprint distribution at the sub-zip code level in order to optimize coverage for the advertisers' locations.
- **Digital** Digital advertising revenue results from sales of banner, and other display advertisements and classified advertisements on the Company's websites and on third party websites, such as Yahoo!, *monster.com*, and *cars.com*. Marketing services revenue is generated by the Company's new product initiatives, 508 Digital and Your Speakeasy, LLC ("Speakeasy"), as discussed further in Revenue Initiatives on page 5, and consists of services provided to small to middle-market size businesses that include development of mobile websites, search engine marketing and optimization, social media account management, and content development for its customers' web presence.

In addition to daily newspapers, the Company publishes a number of niche publications which provide a vehicle for delivery of display, classified, preprint, and digital advertising, typically to nonsubscribers of the Company's core newspapers and typically at no charge. These publications target specific demographic groups or geographies and include Spanish-language newspapers and condensed weekly newspapers, as well as luxury and design publications that target high-income consumers in various Texas markets. Most niche publications have related websites and mobile applications, allowing digital access by consumers. The niche publications provide unique content, but also leverage the news content from the core newspapers while using the Company's printing, distribution, and technology infrastructure to drive additional advertising revenue at a low incremental cost.

The following sets forth the distribution of the Company's advertising and marketing services revenue in 2012, 2011 and 2010 by product type:



A. H. Belo's strategy is to increase its revenue base by diversifying its sources of revenue, particularly digital revenue. The Company is focused on advertising revenue stabilization, growth through strategic alliances with online advertisers, creation of new digital and print products that complement the Company's core newspapers and websites, niche and specialty publications, direct mail advertising, total market coverage publications, zoned editions, and event-based publications, all of which are intended to enable the Company's advertisers to reach new or targeted markets. These products allow existing advertisers to reach their target audience through integrated advertising campaigns, while also providing the Company a portfolio of products with which to attract new advertisers. The combined reach of the Company's core daily newspapers, digital platforms, and niche publications allows the Company to maintain its position as a leading local media outlet in each of its markets.

Circulation Revenue

Circulation revenue accounted for approximately 31.0 percent of total revenue for 2012 and includes subscription and single copy sales revenue related to the Company's core newspapers in print and digital formats. A. H. Belo's steadfast commitment to producing superior, unduplicated local content enables the Company's newspapers to charge premium subscription rates. *The Dallas Morning News*, *The Providence Journal* and *The Press-Enterprise* developed and implemented consumer revenue strategies, the goal of which is to maximize the amount of recurring revenue from consumers of the Company's print and digital products and to reduce the Company's reliance on advertising revenue. Accordingly, print home delivery and single copy prices increased by up to 76 percent in certain circulation areas in 2011. Although rates remained relatively flat in 2012, the Company continuously evaluates the willingness and ability of its subscribers to pay higher rates by geographical area and anticipates higher net effective rates in future periods.

In 2011, *The Dallas Morning News* implemented a subscriber content initiative by which access to certain premium content on <u>dallasnews.com</u>, its e-Edition and on applications for mobile and tablet devices is gated, and thereby limited to digital subscribers for varying subscription fees and to home delivery subscribers at reduced rates. Most breaking news, wire stories and classified content remain free on <u>dallasnews.com</u>. The Company continues to assess the level of digital content available to nonsubscribers on <u>dallasnews.com</u> to ensure optimization of total revenue.

The Company's websites, which also include *providencejournal.com*, *pe.com*, and other related websites, offer users comprehensive news and information, user-generated content advertising, e-commerce, and other services. Since 2011, the Company introduced several initiatives to strengthen its ability to engage readers across multiple digital platforms with relevant local customized content and advertising. In addition to providing a digital replica of the newspapers through its e-Editions, the Company offers mobile websites and mobile applications for smart phones, tablets, and e-readers. The Company's journalists expanded their reach and deepened engagement with audiences by delivering news and content through social media platforms, such as blogs, Facebook and Twitter, which direct traffic to its core websites. In 2012, *The Dallas Morning News* acquired *pegasusnews.com*, a local entertainment website, as well as two magazines and their related websites, *Design Guide Texas* and *The Texas Wedding Guide*. Together with *FD Luxe*, these acquisitions strengthen *The Dallas Morning News* 'position as a leading provider of online local entertainment and lifestyles news and information in its markets.

Readership of the Company's newspapers is tracked by Scarborough Research, which estimated the number of individuals reading a newspaper print edition to be 1,666,221 for *The Dallas Morning News*, 568,950 for *The Providence Journal* and 619,181 for *The Press-Enterprise* as included in the September 2012 Publishers' Statements. These readership volumes represent a reach of approximately 37 percent, 56 percent and 26 percent of the designated markets for these newspapers, respectively. The average print and digital volumes associated with A. H. Belo's primary daily newspapers and niche publications are reported and verified by circulation audit agencies, as set forth in the table below:

	20.	12	20	11	20.	10
Newspaper	Daily Circulation ^(a)	Sunday Circulation	Daily Circulation ^(a)	Sunday Circulation	Daily Circulation ^(a)	Sunday Circulation
The Dallas Morning News Group						
The Dallas Morning News ^(b)	267,058	372,930	265,371	374,653	262,227	373,815
Niche publications (b) (c)	120,299	327,719	174,712	_	187,442	_
Total	387,357	700,649	440,083	374,653	449,669	373,815
The Providence Journal Group						
The Providence Journal ^(d)	88,974	119,199	94,357	129,024	101,123	137,339
Niche publications (d)	24,310	_	23,938	_	_	_
Total	113,284	119,199	118,295	129,024	101,123	137,339
The Press-Enterprise Group						
The Press-Enterprise (e)	127,350	151,642	112,228	129,409	109,079	112,357
Niche publications (e)	15,710	_	15,862		10,786	
Total	143,060	151,642	128,090	129,409	119,865	112,357

- (a) Daily circulation is defined as a Monday through Saturday six-day average.
- (b) Average circulation data for *The Dallas Morning News* and its niche publications, including the *Denton Record-Chronicle*, are obtained from its Publisher's Statement for the six-month periods ended September 30, 2012, 2011 and 2010, as filed with the Alliance for Audited Media (the "Audit Bureau"), formerly operating as the Audit Bureau of Circulations. The September 2012 statements are subject to audit. Year over year increases in reported daily circulation for 2012 and 2011 and reported Sunday circulation for 2011 are attributable to an increase in reported digital subscribers for each of these periods.
- (c) In 2012, *The Dallas Morning News* changed *Briefing* and *Al Dia's* weekend circulation from Saturday to Sunday. On August 4, 2011, niche publication *Quick* ceased printing. During 2010, the last full year of publication, *Quick* had an average daily circulation of 13,301.
- (d) Average circulation data for *The Providence Journal* and its niche publications are obtained from its Publisher's Statement for the twenty-six weeks ended September 30, 2012, 2011 and 2010, as filed with the Audit Bureau. The September 2012 statements are subject to audit. Year over year increases in reported digital subscribers for both daily and Sunday circulation in 2012 were offset by a decline in print subscribers during the period.
- (e) Average circulation data for *The Press-Enterprise* and its niche publications are obtained from its Publisher's Statement for the six months ended September 30, 2012, as filed with the Audit Bureau, subject to audit and from its Annual Audit Report for the periods ended September 30, 2012, 2011 and 2010, as filed with Verified Audit Circulation. The September 2012 Publisher's Statement and Annual Audit Report are subject to audit. Year over year increases in reported daily and Sunday circulation for 2012 and 2011 are attributable to an increase in reported digital subscribers for each of these periods.

Printing and Distribution Revenue

Printing and distribution revenue accounted for approximately 10.3 percent of total revenue for 2012 and includes commercial printing, distribution, and direct mail service. The Company provides commercial printing services for certain national newspapers that require regional printing, such as *The Wall Street Journal, The New York Times, USA Today,* and other local newspapers. Newsprint used in the production of large national newspapers is generally provided by the customer. Home delivery and retail outlet distribution services are also provided for certain national and regional newspapers delivered into the Company's coverage areas, such as *The Boston Globe* and *The Los Angeles Times*. The Company also operates a direct mail service business in Phoenix, Arizona and Las Vegas, Nevada.

Raw Materials and Distribution

The basic material used in publishing newspapers is newsprint. Currently, most of the Company's newsprint is obtained through a purchasing consortium. Management believes the Company's sources of newsprint, along with available alternate sources, are adequate for the Company's current needs.

During 2012, Company operations consumed approximately 64,300 metric tons of newsprint at an average cost of \$629 per metric ton. Consumption of newsprint in 2011 was approximately 67,300 metric tons at an average cost of \$635 per metric ton.

The Company's newspapers and other commercial print products are produced at facilities in each geographic market. Distribution of printed products to subscribers, retailers, and newsstands is made under terms of agreements with third-party distributors. The Company believes a sufficient number of third-party distributors exist in each geographic market to allow uninterrupted distribution of the Company's products.

Revenue Initiatives

The Company generally operates the largest newsrooms in the markets it serves and strategically seeks to identify new product and investment opportunities that leverage the scale of its news and advertising content and its operating infrastructure, as well as complementing the Company's subscriber base and digital platforms. In 2012, 508 Digital, a division of *The Dallas Morning* News, was formed, offering marketing services to small companies in the Dallas metropolitan area, that include development of mobile websites, search engine marketing and optimization, and social media marketing for its customers' web presence. The Dallas Morning News and a local advertising agency formed Your Speakeasy, LLC, that targets middle-market business customers and provides turnkey social media account management and content development services. In addition to these digital initiatives, the Company repackaged certain niche products, such as FD Luxe, a luxury magazine and website targeting affluent residents in the Dallas area, and acquired luxury design and wedding guide publications and related websites targeting upscale builders, interior designers, and wedding related businesses in various Texas markets. The Company also acquired the assets of a Dallas entertainment and events website to position *The Dallas Morning News* as the premier website in the North Texas area for event and entertainment news.

The Company believes the brand equity associated with each of its newspapers continues to have significant value in their respective markets. In 2012, The Dallas Morning News initiated a marketing campaign to strengthen its relationship with consumers and create greater awareness of the depth of its news coverage. The marketing campaign, extending into 2013, also promotes upcoming expansion of the newspaper's page count dedicated to local, national, and world news.

Other Interests

In addition to its core newspaper operations, A. H. Belo and Belo, together own 6.6 percent of Classified Ventures, LLC ("Classified Ventures"), a joint venture in which the other owners are Gannett Co., Inc., The McClatchy Company, Tribune Company, and The Washington Post Company. The two principal online businesses that Classified Ventures operates are <u>cars.com</u> and <u>apartments.com</u>. A. H. Belo and Belo, through Belo Lead Management, LLC, also invested in ResponseLogix, Inc., operating as Digital Air Strike (www.digitalairstrike.com). Digital Air Strike provides automotive dealers a suite of digital marketing communications, behavioral targeting and social media solutions.

The Company owns an 11.9 percent interest in Wanderful Media, LLC ("Wanderful"), which owns Find n Save®, a digital shopping platform where consumers can find national and local retail goods and services for sale. This platform combines local media participation with advanced search and database technology to allow a consumer to view online sales circulars and local advertised offers, or search for an item and receive a list of local advertisers and the price and terms offered for the searched item.

During the third quarter of 2012, the Company and a local advertising agency entered into an operating agreement and formed Your Speakeasy, LLC, as discussed above in Revenue Initiatives. The Company owns a 70 percent interest in Speakeasy, and accordingly, consolidated this company's assets, liabilities and results of operations within its Consolidated Financial Statements.

Prior to December 31, 2011, A. H. Belo and Belo each owned a 50 percent interest in Belo Investment, LLC ("Belo Investment"), which held various real estate properties including The Belo Building, a 17-story downtown Dallas office building formerly occupied by A. H. Belo, related parking sites and other downtown Dallas real estate. Effective December 31, 2011, the Company exchanged its membership interest in Belo Investment for an equitable division of its net assets, which resulted in a loss on the investment of \$5,018. In the exchange, the Company received three commercial parking lots and another property in downtown Dallas. See the Consolidated Financial Statements, Note 3 – Investments.

Competitive Strengths and Challenges

The Company's strengths are:

- established, well-known and trusted brands within each of its markets
- a strong, cohesive and stable senior management team, with significant sector experience, focused on strategy and execution

- the ability to innovate and develop new product and service offerings which leverage the Company's brand equity, existing content, distribution platforms, technologies and relationships
- four daily metropolitan newspapers with significantly greater scale of news gathering resources to cover the Company's local markets and produce superior local content at a scale competitors are unlikely to duplicate
- an affluent and educated demographic base in its largest market
- the ability to market, in print and/or digitally, products and services to large and targeted audiences at low marginal costs
- sales personnel with knowledge of the marketplaces in which the Company conducts its business and relationships with current and potential advertising clients
- the ability to effectively manage operating costs according to market pressures

The Company's newspapers, and the newspaper industry as a whole, continue to experience challenges to maintain and grow print revenue and circulation. This results from, among other factors, increased competition from other media, particularly the Internet. The decline in advertising revenue was particularly realized in the display and classified categories, as advertising budgets were reduced and advertisers shifted to other media. In response to these advertising decreases, A. H. Belo continues to diversify its revenue base by introducing new marketing services, increasing circulation prices, and expanding the reach of its online and printed niche products to wider audiences.

The Company also developed broad digital strategies designed to provide readers with multiple platforms for obtaining online access to local news coverage while protecting the Company's core print business. The Company increased its efforts to obtain key demographic data from readers, which allow the Company to provide digital content most desired by readers, and to modify marketing and distribution strategies to enable the Company's newspapers and websites to reach audiences most valued by advertisers. The Company established strategic relationships with major Internet companies, and invested in certain companies with innovative products and/or technologies. In selected cases, A. H. Belo markets, uses and sells products and services provided by companies in which it invested. A. H. Belo also increased its focus on neighborhood and other local community and regional news, both in print and online.

As a result of declining revenue, the Company implemented measures to control operating expenses. These measures include reducing the Company's workforce and benefits, and restructuring the Company's newspapers through organizational realignments.

Strategies and Opportunities

A. H. Belo is committed to publishing newspapers and digital content of the highest quality and integrity, and creating and developing innovative print and digital products addressing the needs of consumers and advertisers. The Company's goal is to produce positive net income and cash flow and create value for shareholders over the long-term through stock price appreciation and dividends. The Company intends to achieve these objectives through the following strategies:

- · market existing print and digital products in an integrated manner that creates sustainable revenue and earnings
- diversify revenue streams through development of innovative new products and services targeted at burgeoning markets
- optimize and leverage marketing and sales capabilities, including consumer demographic data, to implement initiatives
 that enable advertisers to reach high value consumers more effectively
- produce quality local content in the communities served and efficiently manage content to drive revenue over multiple delivery platforms, including print, the Internet and mobile devices
- continue to keep costs closely aligned with revenue, maintain strong liquidity to support future business and product initiatives, and provide flexibility to meet strategic investment opportunities and other cash flow requirements
- strengthen and improve the Company's underlying technology platform while continuously leveraging technology and other innovations to reduce expenses

Competition

The Dallas Morning News competes with one metropolitan daily newspaper in certain areas of the Dallas/Fort Worth metroplex. The Providence Journal competes with four daily newspapers in Rhode Island and southeastern Massachusetts. The Press-Enterprise competes with seven daily newspapers in the Inland Southern California area. The Company's newspapers, including its niche publications, face competition for advertising and circulation revenue in varying degrees from other newspapers and specialized publications distributed in its circulation areas, including nationally circulated newspapers, television, radio, magazines, direct-mail, the Internet, and other advertising media. The secular shift from print to digital media increased competition for audience and advertising from a wide variety of digital alternatives, including news and social media websites, online advertising networks and exchanges, online classified services, advertisements on mobile devices, and other new media formats. The Company's newspapers compete for advertising revenue based on the size and demographics of its subscriber base, advertising results, rates, and customer service. Competition for readers is primarily based on the mode of delivery, quality of the Company's journalism, price, timeliness of its interaction with audiences, and customer service.

The Company's websites and digital applications face competition from Internet sites that provide news, aggregated content from different sources, and sites that allow users to generate content. Competition for advertising revenue is encountered from websites providing platforms for classified advertisements, and major search engines, such as Google and Yahoo!, which offer directory information for local businesses with enhanced functionality, such as mapping and links to reviews. In addition, other forms of digital distribution, such as applications for smart phones and tablets, compete for digital advertising revenue with the Company's websites and digital applications.

Seasonality

A. H. Belo's advertising revenue are subject to moderate seasonality, with advertising revenue typically higher in the fourth calendar quarter of each year because of the holiday shopping season. The level of advertising sales in any period may also be affected by advertisers' decisions to increase or decrease their advertising expenditures in response to anticipated consumer demand and general economic conditions.

Employees

As of December 31, 2012, the Company had approximately 1,800 full-time and 250 part-time employees, of which approximately 290 employees are represented by various employee unions. All union-represented employees are located in Providence, Rhode Island. The Company believes its relations with its employees are satisfactory.

Available Information

A. H. Belo maintains its corporate website at www.ahbelo.com. The Company makes available on its website, free of charge, this Annual Report on Form 10-K, its quarterly reports on Form 10-Q, its current reports on Form 8-K and amendments to those reports, as filed or furnished pursuant to Section 13(a) or 15(d) of the Securities Exchange Act of 1934 (the "Exchange Act"), as amended, as soon as reasonably practicable after the reports are electronically filed with or furnished to the Securities and Exchange Commission (the "SEC").

Item 1A. Risk Factors

Sections of this Annual Report on Form 10-K and management's comments from time to time may contain forward-looking statements that are subject to risks and uncertainties. These statements are based on management's current knowledge and estimates of factors affecting the Company's operations, both known and unknown. Readers are cautioned not to place undue reliance on such forward-looking information as actual results may differ materially from those currently anticipated. In addition, a number of other factors (those identified elsewhere in this document and others, both known and unknown) may cause actual results to differ materially from expectations.

A. H. Belo's businesses operate in highly competitive media markets, and the Company's ability to maintain market share and generate revenue depends on how effectively the Company competes with existing and new competition.

The Company's businesses operate in highly competitive media markets. A. H. Belo's newspapers compete for advertising and circulation revenue with other newspapers, websites, digital applications, magazines, television, radio, direct mail, and other media. The proliferation of the Internet and expansion of digital media and communications, particularly mobile applications, and the development of tablet and mobile devices, increased some consumers' preferences to receive all or part of their news and information digitally. Websites such as *craigslist.com*, *monster.com*, and *cars.com* provide an efficient forum for reaching wide but targeted audiences for classified advertisements. Websites such as Google and Yahoo! are successful in gathering national, local, and entertainment news and information from multiple sources and attracting a broad readership base. The continued development and deployment of new technologies and greater competition from other media increases the challenges to the Company to provide competitive offerings to retain its print and digital customer base of both advertisers and subscribers. Circulation revenue and the Company's ability to achieve price increases for its print products may be affected by competition from other publications and other forms of media available in the Company's various markets, declining consumer spending on discretionary items like newspapers, decreasing amounts of free time, and declining frequency of regular newspaper buying among certain demographic groups. A. H. Belo may incur higher costs competing for advertising dollars and paid circulation, and if the Company's financial condition and results of operations may be adversely affected.

A. H. Belo may be unsuccessful in providing desired types of news and information content on digital platforms.

The Company increased the functionality of the websites associated with its core newspapers and offered applications for smart phones, tablet devices, and e-readers. These digital platforms offer consumers varying levels of access to similar content offered within the respective newspaper, as well as late-breaking local, national, and international news stories, and interactive content, such as video, blogs, and Twitter feeds. However, the frequency, types and depth of news desired by digital users may not be predictable or consistent with the news and other content offered on the Company's digital platforms and the costs to attract and retain such consumers may be unprofitable to the Company's operations.

A. H. Belo may be unable to respond to changing perceptions of advertisers about the effectiveness of print advertising.

Historically, newspaper publishing was viewed as a cost-effective method of delivery for various forms of advertising. To the extent advertisers shift expenditures to other media, the Company's ability to provide effective low-cost advertising may suffer. Additionally, digital advertising can provide tools to measure advertising effectiveness. To the extent the Company is not able to provide comparable data to support the effectiveness of print advertising, it may be unable to compete effectively against digital advertising.

There can be no assurance that the Company's product and service initiatives will be successful.

The Company continuously introduces product and service initiatives to develop new advertising and market services revenue and to respond to challenges of maintaining revenue in existing markets. These initiatives may not be successful for advertisers, scalable or profitable versus expectations and could result in unprofitable financial performance.

An agreement between the U. S. Postal Service and a major preprint advertiser could have a negative effect on preprint advertising revenue.

The United States Postal Service provides certain businesses including a national preprint advertiser, with discounted mailing rates. This arrangement allows the advertiser to have a competitive advantage over newspaper companies in reaching consumers through a high saturation distribution program and could result in the loss of preprint advertising revenue to the Company's newspapers. The Company believes the arrangement violates federal law. A lawsuit by the Newspaper Association of America challenging the regulatory approval is pending in the United States Court of Appeals for the District of Columbia Circuit.

The state of the economy may continue to adversely affect the Company's business, financial condition and results of operations.

The Company's revenue is sensitive to discretionary spending available to advertisers and subscribers in markets we serve, as well as their perceptions of economic softness and uncertainty. Continued weak economic indicators in various regions across the nation, such as high unemployment rates, weakness in housing and continued uncertainty caused by national and state governments' inability to resolve fiscal issues in a cost efficient manner to taxpayers may adversely impact consumer sentiment. These conditions could impair the Company's ability to maintain and grow its advertiser or subscriber base and revenue.

Decreases in circulation may adversely affect A. H. Belo's advertising and circulation revenue.

A. H. Belo's newspapers, and the newspaper industry as a whole, are challenged to maintain and grow print circulation volume. To the extent recent volume declines cannot be offset by rate increases the Company will realize lower circulation revenue. Circulation volume declines could also result in lower rates and volumes of advertising revenue. As a result, profitability could decline as the Company may be unable to maintain efficiencies in its cost structure.

Access to credit may be adversely affected by an uncertain outlook for the newspaper industry and the Company.

In January 2013, the Company voluntarily terminated its \$25,000 credit agreement (the "Credit Agreement") to provide greater financial and operating flexibility and eliminate direct and indirect costs related to the Credit Agreement. If future debt financing is required, uncertainty regarding A. H. Belo or the newspaper industry's prospective performance may result in unavailable credit or unfavorable financing terms for the Company. These conditions could require the Company to take unplanned cost reduction measures to appropriately conserve cash or result in the inability to take advantage of potential business opportunities.

The Company's potential inability to successfully execute cost control measures could result in total operating costs that are greater than expected.

The Company took steps to lower its costs by reducing staff, employee benefits, and implementing general cost control measures. Although the Company continues its cost control efforts, if revenue decline further, the ability to reduce costs to match revenue declines could be limited. If the Company does not achieve expected savings or if operating costs increase due to the creation and development of new products or otherwise, total operating costs may be greater than anticipated.

The Company could also experience inflationary pressures from suppliers and be unable to generate additional revenue or additional cost reductions to offset these inflationary pressures. The Company's inability to offset inflationary pressures could adversely affect its financial condition and results of operations. The basic raw material for newspapers is newsprint, the cost of which for the last three years represented between approximately 8.0 percent and 9.3 percent of A. H. Belo's revenue. The price of newsprint historically fluctuated significantly. Consolidation in the North American newsprint industry reduced the number of suppliers and led to paper mill closures and conversions to other grades of paper, which in turn decreased overall newsprint capacity and increased the likelihood of higher prices. A. H. Belo currently purchases most of its newsprint through a purchasing consortium. Significant increases in newsprint costs or the Company's inability to obtain an adequate supply of newsprint in the future could adversely affect its financial condition and results of operations.

Recently enacted health care mandates may require the Company to evaluate the scope of health care benefits offered to its workforce and the method in which health care benefits are delivered. These mandates may increase the Company's and employees' costs due to expansion of coverage and benefits that companies may be required to offer employees and potential future increases in medical costs.

The Company believes that appropriate steps are being taken to control costs. However, if costs are not managed properly, such steps may affect the quality of A. H. Belo's products and its ability to generate future profits, and could result in impairment to the Company's goodwill and other long-lived assets.

A. H. Belo depends on key personnel and may not be able to operate and grow its business effectively if the Company loses the services of any of its senior executive officers or key operational employees or is unable to attract and retain qualified personnel in the future.

A. H. Belo relies on the efforts of its senior executive officers and other management. The success of the Company's business depends heavily on its ability to retain current management and to attract and retain qualified personnel in the future. Competition for senior management personnel is intense and A. H. Belo may not be able to retain its key personnel. In addition, reductions in staff and in employee benefits could adversely affect the Company's ability to attract and retain key employees. The Company has not entered into employment agreements with key management personnel and does not have "key person" insurance for any of its senior executive officers or other key personnel. A. H. Belo has a change in control severance plan covering key management personnel that is triggered under certain conditions if a change in control occurs.

A. H. Belo's business may be negatively affected by work stoppages, slowdowns, or strikes by its employees.

One of A. H. Belo's primary newspapers, *The Providence Journal*, is a party to collective bargaining agreements with unions representing approximately 290 employees. These agreements expire between 2013 and 2016 unless extended. A. H. Belo cannot predict the results of negotiations related to future collective bargaining agreements, whether future collective bargaining agreements will be negotiated without interruptions in the Company's business, or the possible effect of future collective bargaining agreements on the Company's business, financial condition, and results of operations. The Company also cannot assume that strikes or work stoppages will not occur in the future in connection with labor negotiations or otherwise. Any prolonged strike or work stoppage could adversely affect the Company's business, financial condition, and results of operations.

Market conditions could increase the funding requirements associated with the Company's pension plans.

On January 1, 2011, A. H. Belo Pension Plans I and II (collectively, the "A. H. Belo Pension Plans") were established to assume the assets and liabilities transferred from The G. B. Dealey Retirement Pension Plan (the "GBD Pension Plan") associated with current and former employees of the Company. The Company, as sole sponsor of the A. H. Belo Pension Plans, must meet certain pension funding requirements established by law. Instability in global and domestic capital markets may result in low returns on the assets contributed to the A. H. Belo Pension Plans. Additionally, low yields on corporate bonds may decrease the discount rate, resulting in a higher funding obligation. Although legislation was enacted into law which provided limited funding relief in 2012, as described in the Consolidated Financial Statements, Note 10 – Pension and Other Retirement Plans, these conditions could materially increase the funding requirements associated with the A. H. Belo Pension Plans, which could have an adverse impact on the Company's liquidity and financial condition.

Adverse results from new litigation or governmental proceedings or investigations could adversely affect A. H. Belo's business, financial condition and results of operations.

From time to time, A. H. Belo and its subsidiaries are subject to litigation, governmental proceedings, and investigations. Current matters include those described under "Item 3. Legal Proceedings." Adverse determinations in any of these pending or future matters could require A. H. Belo to make monetary payments or result in other sanctions or findings that could affect adversely the Company's business, financial condition, and results of operations.

A. H. Belo's directors and executive officers have significant combined voting power and significant influence over its management and affairs.

A. H. Belo directors and executive officers hold approximately 58 percent of the voting power of the Company's outstanding voting stock as of December 31, 2012. A. H. Belo's Series A common stock has one vote per share and Series B common stock has 10 votes per share. Except for certain extraordinary corporate transactions, generally all matters to be voted on by A. H. Belo's shareholders must be approved by a majority of the voting power of the Company's outstanding voting stock, voting as a single class. Certain extraordinary corporate transactions, such as a merger, consolidation, sale of all or substantially all of the Company's assets, or a dissolution, the alteration, amendment, or repeal of A. H. Belo's bylaws by shareholders, and certain amendments to A. H. Belo's certificate of incorporation, require the affirmative vote of the holders of at least two-thirds of the voting power of the outstanding voting stock, voting as a single class. Accordingly, A. H. Belo's directors and executive officers will have significant influence over the Company's management and affairs and over all matters requiring shareholder approval, including the election of directors and significant corporate transactions. This ownership may limit other shareholders' ability to influence corporate matters and, as a result, A. H. Belo may take actions that some shareholders do not view as beneficial.

Certain members of management, directors, and shareholders may face actual or potential conflicts of interest.

A. H. Belo and Belo have two directors in common. Robert W. Decherd serves as the Non-Executive Chairman of the Board of Belo and as Chairman of the Board, President and Chief Executive Officer of A. H. Belo. Mr. Decherd and Dealey D. Herndon, his sister, serve as directors of A. H. Belo and Belo. James M. Moroney III, Executive Vice President of A. H. Belo and the Publisher and Chief Executive Officer of *The Dallas Morning News*, is their second cousin. Mr. Moroney also serves as a director of Belo. In addition, the management and directors of both companies own common stock in both companies. This ownership overlap and these common directors could create, or appear to create, potential conflicts of interest when A. H. Belo's and Belo's management and directors face decisions that could have different implications for A. H. Belo and Belo.

Item 1B. Unresolved Staff Comments

None.

Item 2. Properties

The Company's principal operations are located as follows:

Operations	Ownership	Location
A. H. Belo and The Dallas Morning News		
Corporate and The Dallas Morning News' headquarters (a)	Owned	Dallas, Texas, downtown
Printing facilities	Owned	Plano, Texas
Office building, warehouse	Owned	Denton, Texas, downtown
Direct mail offices and warehouse	Leased	Phoenix, Arizona; Las Vegas, Nevada
The Providence Journal		
Office building	Owned	Providence, Rhode Island, downtown
Printing facilities	Owned	Providence, Rhode Island
The Press-Enterprise		
Office building	Owned	Riverside, California
Printing facilities	Owned	Riverside, California

⁽a) The Corporate and The Dallas Morning News' headquarters include two office buildings, a parking garage and adjacent land that are part of a ten-acre campus in downtown Dallas, Texas. Other properties on this campus are owned and used by Belo in its operations. The Company leased certain storage facilities in its parking garage and a parcel of land to Belo under a long-term ground lease which provides an option to purchase for nominal value.

In addition to the properties above, the Company's newspapers or other operating units hold various real estate assets that are nonessential to operations, including a warehouse/distribution facility in South Dallas that formerly served as a collating facility for *The Dallas Morning News*, various commercial buildings, parking lots and land. These real estate assets are currently marketed for sale.

Item 3. Legal Proceedings

On October 24, 2006, a group of former employees of *The Dallas Morning News* filed a lawsuit against various A. H. Belo-related parties in the United States District Court for the Northern District of Texas. The plaintiffs' lawsuit mainly consisted of claims of unlawful discrimination and ERISA violations. On March 28, 2011, the Court granted defendants summary judgment and dismissed all claims. Plaintiffs moved for reconsideration, which motion was denied by the United States Magistrate. On July 15, 2011, the plaintiffs appealed the decision to the United States Court of Appeals for the Fifth Circuit. On August 20, 2012, the United States Court of Appeal for the Fifth Circuit affirmed the grant of summary judgment. Plaintiffs' time to file a petition for review with the United States Supreme Court expired in November 2012. This matter is now concluded.

In addition to the proceeding described above, a number of other legal proceedings are pending against A. H. Belo. In the opinion of management, liabilities, if any, arising from these other legal proceedings would not have a material adverse effect on A. H. Belo's results of operations, liquidity or financial condition.

PART II

Item 4. Mine Safety Disclosures

None.

Item 5. Market for Registrant's Common Equity, Related Stockholder Matters and Issuer Purchases of Equity Securities

The Company's authorized common equity consists of 125,000,000 shares of common stock, par value \$.01 per share. The Company has two series of common stock outstanding, Series A and Series B. Shares of the two series are identical in all respects except as noted herein. Shares of Series B common stock are entitled to 10 votes per share on all matters submitted to a vote of shareholders, and shares of Series A common stock are entitled to one vote per share. Transferability of the Series B common stock is limited to family members and affiliated entities of the holder, and shares of Series B common stock are convertible at any time on a one-for-one basis into shares of Series A common stock and upon a transfer other than as described above, Series B common stock automatically convert into Series A common stock. Shares of the Company's Series A common stock are traded on the New York Stock Exchange (NYSE trading symbol: AHC) and began trading on February 11, 2008. There is no established public trading market for shares of Series B common stock.

The declaration of dividends is subject to the discretion of A. H. Belo's Board of Directors, and any determination as to the payment of such dividends, as well as the amount and timing of such dividends, will depend on, among other things, A. H. Belo's results of operations and financial condition, earnings, capital requirements, other contractual restrictions, prospects, applicable law, general economic and business conditions, and other future factors that are deemed relevant. The Board of Directors generally declares dividends the quarter preceding its stated measurement and payment dates. A. H. Belo cannot provide any assurance that any dividends will be declared and paid due to the foregoing factors and the factors discussed in "Item 1A. Risk Factors" and elsewhere in this Annual Report on Form 10-K. The table below sets forth the high and low sales prices reported on the New York Stock Exchange for a share of the Company's common stock and the cash dividends per share declared for the past two years:

		Stock Price							
	High		Low		Close	Declared			
2012	,								
Fourth quarter	\$ 5.3	\$0 \$	4.38	\$	4.65	\$	0.06		
Third quarter	5.)4	3.96		4.83		0.30		
Second quarter	5.0)1	3.60		4.02		0.06		
First quarter	6.	9	4.47		4.89		0.06		
2011									
Fourth quarter	\$ 5.	4 \$	3.82	\$	4.75	\$	0.12		
Third quarter	7.	64	4.03		4.20		0.06		
Second quarter	8.	54	6.39		7.44		0.06		
First quarter	8.9	93	7.00		8.36		_		

The closing price of the Company's Series A common stock as reported on the New York Stock Exchange on March 1, 2013, was \$5.14. The approximate number of shareholders of record of the Company's Series A and Series B common stock at the close of business on March 1, 2013, was 471 and 210, respectively.

On February 1, 2013, the Company paid the \$0.06 per share dividend declared in the fourth quarter of 2012. On March 7, 2013, the Company declared a dividend of \$0.06 per share to shareholders of record and holders of RSUs as of the close of business on May 17, 2013, payable on June 7, 2013.

Equity Compensation Plan Information

The information set forth under the heading "Equity Compensation Plan Information" contained in the definitive Proxy Statement for the Company's Annual Meeting of Shareholders, to be held on May 16, 2013, is incorporated herein by reference.

Issuer Purchases of Equity Securities

In 2012, the Company's Board of Directors authorized the purchase of up to 1,000,000 shares of the Company's Series A or Series B common stock through open market purchases, privately negotiated transactions or otherwise. As of December 31, 2012, the Company purchased 74,130 shares of Series A common stock for \$350. All purchases were made through open market transactions.

Sales of Unregistered Securities

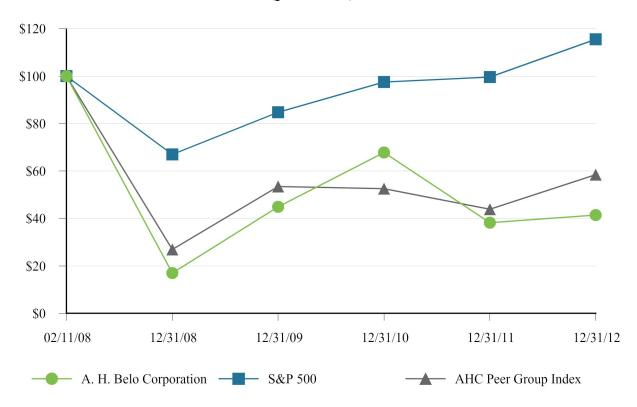
During 2012, 2011 and 2010, shares of the Company's Series B common stock in the amounts of 12,961, 30,057 and 207,806, respectively, were converted, on a one-for-one basis, into shares of Series A common stock. The Company did not register the issuance of these securities under the Securities Act of 1933 (the "Securities Act") in reliance upon the exemption under Section 3 (a)(9) of the Securities Act.

Performance Graph

The following graph and related information shall not be deemed "soliciting material" or to be "filed" with the SEC, nor shall such information be incorporated by reference into any future filing under the Securities Act or Exchange Act, each as amended, except to the extent that the Company specifically incorporates it by reference into such filing.

The graph below compares the annual cumulative shareholder return on an investment of \$100 on February 11, 2008, with a closing price of \$14.40 per share, in A. H. Belo's Series A common stock, based on the market price of the Series A common stock and assuming reinvestment of dividends, with the cumulative total return, assuming reinvestment of dividends, of a similar investment in (1) companies on the Standard & Poor's 500 Stock Index, and (2) the 2012 group of peer companies selected on a line-of-business basis and weighted for market capitalization. The Company's peer group includes the following companies: Gannett Co., Inc., The E. W. Scripps Company, Journal Communications, Inc., Lee Enterprises, Incorporated, The McClatchy Company, Media General, Inc and The New York Times Company. A. H. Belo is not included in the calculation of peer group cumulative total shareholder return on investment.

Total Return Performance (per share)



Item 6. Selected Financial Data

The table below sets forth selected financial data of the Company for each of the years ended 2009 through 2012, and for the partial 2008 year, beginning February 11, 2008, when the Company became an independent registrant listed on the New York Stock Exchange. For a more complete understanding of this selected financial data, see "Item 7. Management's Discussion and Analysis of Financial Condition and Results of Operations" and the Consolidated Financial Statements and accompanying Notes.

	As of and for the years ended December 31,									
In thousands, except per share amounts		2012		2011		2010		2009		2008
Total net operating revenues	\$	440,046	\$	461,503	\$	487,308	\$	518,348	\$	637,314
Total operating costs and expenses		440,678		466,915		625,377		636,659		699,271
Net loss from operations		(632)		(5,412)		(138,069)		(118,311)		(61,957)
Total other income (expense), net		2,783		(510)		6,259		(2,059)		(3,420)
Income tax expense (benefit)		1,732		5,011		(7,575)		(12,475)		(15,857)
Net income (loss)		419		(10,933)		(124,235)		(107,895)		(49,520)
Net loss attributable to noncontrolling interests		(107)		_		_		_		_
Net income (loss) attributable to A. H. Belo Corporation	\$	526	\$	(10,933)	\$	(124,235)	\$	(107,895)	\$	(49,520)
							_			
Total assets	\$	291,939	\$	345,088	\$	420,049	\$	404,427	\$	552,263
Total liabilities	\$	189,879	\$	223,609	\$	220,176	\$	82,830	\$	127,732
Total shareholders' equity	\$	102,060	\$	121,479	\$	199,873	\$	321,597	\$	424,531
Cash dividends recorded per share	\$	0.48	\$	0.18	\$		\$		\$	0.63

Other income and expense for 2008 includes \$2,983 for interest on intercompany notes payable to Belo. On February 8, 2008, in connection with the Distribution, Belo contributed to the capital of A. H. Belo and its subsidiaries the net intercompany indebtedness owed to Belo by the Company and its subsidiaries. This transaction effectively settled the notes payable balances. Transactions prior to the Distribution reflect the direct operating expenses of the businesses with allocation of certain Belo corporate expenses for services provided by Belo. The Company believes the allocation methods to be reasonable.

Item 7. Management's Discussion and Analysis of Financial Condition and Results of Operations

Forward-Looking Statements

The following information should be read in conjunction with the other sections of this Annual Report on Form 10-K. Statements in this Annual Report on Form 10-K concerning A. H. Belo's business outlook or future economic performance, anticipated profitability, revenues, expenses, dividends, capital expenditures, investments, impairments, business initiatives, pension plan contributions and obligations, real estate sales, future financings, and other financial and non-financial items that are not historical facts, are "forward-looking statements" as the term is defined under applicable federal securities laws. Forward-looking statements are subject to risks, uncertainties, and other factors that could cause actual results to differ materially from those statements.

Such risks, uncertainties, and factors include, but are not limited to, changes in capital market conditions and prospects, and other factors such as changes in advertising demand, and newsprint prices; newspaper circulation trends and other circulation matters, including changes in readership methods, patterns and demography; and audits and related actions by the Alliance for Audited Media; challenges implementing increased subscription pricing and new pricing structures; challenges in achieving expense reduction goals in a timely manner, and the resulting potential effect on operations; technological changes; development of Internet commerce; industry cycles; changes in pricing or other actions by new and existing competitors and suppliers; consumer acceptance of new products and business initiatives; labor relations; regulatory, tax and legal changes; adoption of new accounting standards or changes in existing accounting standards by the Financial Accounting Standards Board or other accounting standard-setting bodies or authorities; the effects of Company acquisitions, dispositions, and co-owned ventures and investments; pension plan matters; general economic conditions and changes in interest rates; significant armed conflict; acts of terrorism; and other factors beyond the Company's control, as well as other risks described elsewhere in this Annual Report on Form 10-K and in the Company's other public disclosures and filings with the SEC.

OVERVIEW

A. H. Belo Corporation

A. H. Belo, headquartered in Dallas, Texas, is a distinguished newspaper publishing and local news and information company that owns and operates four metropolitan daily newspapers and related websites, with publishing roots that trace to *The Galveston Daily News*, which began publication in 1842. A. H. Belo publishes *The Dallas Morning News (www.dallasnews.com)* (Dallas, Texas), Texas' leading newspaper and winner of nine Pulitzer Prizes; *The Providence Journal (www.providencejournal.com)* (Providence, Rhode Island), the oldest continuously-published daily newspaper in the United States and winner of four Pulitzer Prizes; *The Press-Enterprise (www.pe.com)* (Riverside, California), serving the Inland Southern California region and winner of one Pulitzer Prize; and the *Denton Record-Chronicle (www.dentonrc.com)*, a daily newspaper operating in Denton, Texas, approximately 40 miles north of Dallas. The Company publishes various niche publications targeting specific audiences, and its investments include Classified Ventures, LLC, owner of *cars.com*, and Wanderful Media, LLC, owner of Find n Save®. A. H. Belo offers digital marketing solutions through 508 Digital and Speakeasy, and also owns and operates commercial printing, distribution and direct mail service businesses.

A. H. Belo intends for the discussion of its financial condition and results of operations that follows to provide information that will assist in understanding its financial statements, the changes in certain key items in those statements from period to period, and the primary factors that accounted for those changes, as well as how certain accounting principles, policies, and estimates affect its financial statements.

Basis of Presentation

The Consolidated Financial Statements in this Annual Report on Form 10-K include the accounts of A. H. Belo and its subsidiaries. Transactions between the entities comprising the Company were eliminated and noncontrolling interests in less than wholly-owned subsidiaries were recorded in the Consolidated Financial Statements. All references to earnings per share represent diluted earnings per share. All dollar amounts are in thousands, except per share amounts, unless the context requires otherwise.

Overview of 2012 Significant Transactions

The following significant transactions and events affected A. H. Belo's results of operations and financial position during 2012:

- Advertising and circulation revenue decreased by 8.6 percent and 2.4 percent, respectively, generally due to volume declines. The Company's printing and distribution revenue increased 16.2 percent as a result of new contracts. Operating costs decreased by 5.6 percent due to general cost reduction efforts.
- The Company expanded its digital presence through investments in Speakeasy and 508 Digital, a division of *The Dallas Morning News*.
- During July 2012, a Rhode Island court approved a consent judgment related to past tax assessments of real estate by the City
 of Providence. Under this judgment, *The Providence Journal* received a credit of \$2,500 to be applied against future tax
 payments. Accordingly, other production, distribution, and operating costs were reduced by \$2,500.
- In December 2012, *The Press-Enterprise* ceased printing certain commercial products due to unprofitable margins. The Company recorded a charge to earnings of \$3,081, of which \$2,444 represented asset impairments and \$637 represented severance and other termination costs.
- The Company recorded \$2,251 of accelerated depreciation for certain production-related assets determined to have a shorter life
- A charge of \$10,613 was recorded to other comprehensive loss as a result of lower discount rates being applied against the projected benefit obligations associated with the A. H. Belo Pension Plans. Contributions of \$32,672 were made by the Company to these plans in 2012, of which \$10,000 were voluntary.
- Dividend proceeds of \$2,427 were received from an equity method investee, reducing the carrying value of this investment.
- Proceeds of \$2,410 were received from the sale of a residence acquired by the Company under an employment agreement with an officer, resulting in a gain of \$14.
- Dividends totaling \$10,947 were recorded and paid to shareholders and to holders of restricted stock units.
- The Company's Board of Directors authorized the purchase of 1,000,000 shares of the Company's Series A or B common stock. A total of 74,130 Series A shares were acquired through open market transactions for \$350 as of December 31, 2012.
- In December 2012, management determined its \$25,000 Credit Agreement was no longer required based on the Company's continued ability to generate sufficient cash flows to meet operating requirements. On January 4, 2013, the Company completed a voluntary termination of this agreement and expensed the remaining unamortized debt issuance costs of \$401.

RESULTS OF OPERATIONS

Consolidated Results of Operations

This section contains a discussion and analysis of net operating revenues, expenses, and other information relevant to an understanding of results of operations for 2012, 2011 and 2010.

The table below sets forth the components of A. H. Belo's net operating revenues for the last three years:

	 Years Ended December 31,											
	2012	Percentage Change	2011		Percentage Change		2010					
Advertising and marketing services	\$ 258,223	(8.6)%	\$	282,621	(8.9)%	\$	310,309					
Circulation	136,506	(2.4)%		139,892	(0.8)%		141,091					
Printing and distribution	45,317	16.2 %		38,990	8.6 %		35,908					
	\$ 440,046	(4.6)%	\$	461,503	(5.3)%	\$	487,308					

In 2012, 2011 and 2010, the Company's advertising and marketing services revenue were adversely affected by competitive and economic pressures. The continued shift of advertising expenditures to other forms of media and the increased accessibility to free online news content, as well as news content from other sources, resulted in a loss of advertising and paid circulation volumes and revenue. The Company was successful in slowing the year-over-year revenue declines in each of the last five years. The most significant loss of advertising revenue was realized in display and classified advertising. Loss of classified advertising dollars is partially offset with higher digital advertising revenue associated with online classified advertising. As a result of these economic, secular, and strategic factors, advertising revenue as a percent of A. H. Belo's revenue steadily decreased from 63.7 percent in 2010 to 58.7 percent in 2012. The Company expects newspaper advertising revenue will continue to decrease in 2013.

In response to the loss of advertising, the Company intensified sales efforts to existing and new advertising customers, offering customized packages to better meet advertisers' needs. The Company also increased circulation of its niche publications to nonsubscribers in order to generate a greater audience for the Company's advertisers. Niche publications, such as *Al Dia* and *Briefing*, modified their circulation to include Sunday editions in order to attract additional advertisers.

In order to reduce its reliance on advertising revenue, the Company implemented circulation pricing strategies and aggressively expanded its printing and distribution operations. These strategies, based on superior, unduplicated local content and active customer engagement, allowed the Company to raise circulation rates in 2010 and 2011, resulting in increasing revenue from a smaller subscriber base. In 2012 and 2011, the Company initiated marketing campaigns for its newspapers, promoting the newspapers' brand equity and the depth of its newsroom coverage. Subscription rates for the Company's core newspapers remained relatively flat during 2012. The Company believes that strategic pricing opportunities in certain demographic areas continue to exist and will explore the price sensitivity within its markets for digital and print subscriptions as well as single copy sales.

The Company's newspapers aggressively market the capacity of its printing and distribution assets to other newspapers that would benefit from cost sharing arrangements. The Company was successful in growing this revenue by 16.2 percent and 8.6 percent in 2012 and 2011, respectively, but anticipates lower revenue in 2013, as a result of the loss of a major printing contract in Riverside resulting from a former customer being acquired.

The Company implemented various initiatives to bolster digital offerings and revenue and to introduce new product initiatives that leverage technology assets. The Company redesigned its flagship websites, offering comprehensive news coverage updated throughout the day, as well as digital replicas of its newspapers through its e-Editions. These websites offer mobile versions and can be accessed through mobile applications for smart phones, tablets and e-readers.

In 2012, *The Dallas Morning News* and its marketing solutions group, DMNmedia, reached an agreement with LocalEdge, Hearst Corporation's full service Internet marketing business, to resell LocalEdge's digital solutions to small business under the name of 508 Digital in the Dallas/Fort Worth areas. These solutions include website development and maintenance, video, search engine marketing, search engine optimization, mobile advertising, and email marketing. *The Dallas Morning News* will also offer advertising analytics and online reputation management services. The Company also entered into a joint venture with a local advertising agency, forming Your Speakeasy, LLC, that targets middle-market business customers and provides turnkey social media account management and content development services. As these ventures are in the start-up phase, the Company does not expect these investments to return profitable results before 2014.

Newspaper Revenue

The table below sets forth the net operating revenues of A. H. Belo's three daily newspapers for the last three years. Certain prior year amounts were reclassified to conform to current year presentation.

		Years Ended December 31,											
		2012	Percentage Change		2011	Percentage Change		2010					
The Dallas Morning News	\$	280,924	(6.1)%	\$	299,131	(4.8)%	\$	314,049					
The Providence Journal ^(a)		93,766	(1.4)%		95,065	(4.8)%		99,849					
The Press-Enterprise		65,356	(2.9)%		67,307	(8.3)%		73,410					
Total net operating revenues	\$	440,046	(4.6)%	\$	461,503	(5.3)%	\$	487,308					

⁽a) Revenue reported for The Providence Journal in 2012 includes \$3,737 due to the change in the circulation model used as described below.

The table below sets forth the components of *The Dallas Morning News* net operating revenue for the last three years:

	Years Ended December 31,											
	2012	Percent of Total Revenue	Percentage Change	2011	Percent of Total Revenue	Percentage Change	2010	Percent of Total Revenue				
Advertising and marketing services	\$ 170,114	60.5%	(7.6)%	\$ 184,175	61.6%	(7.6)%	199,245	63.4%				
Display	61,844		(16.1)%	73,717		(13.6)%	85,311					
Classified	27,299		(7.3)%	29,439		(5.5)%	31,137					
Preprint	57,910		(1.5)%	58,793		(2.4)%	60,266					
Digital	23,061		3.8 %	22,226		(1.4)%	22,531					
Circulation	88,662	31.6%	(4.1)%	92,493	30.9%	0.3 %	92,210	29.4%				
Printing and distribution	22,148	7.9%	(1.4)%	22,463	7.5%	(0.6)%	22,594	7.2%				
	\$ 280,924	100.0%	(6.1)%	\$ 299,131	100.0%	(4.8)%	\$ 314,049	100.0%				

Display – Revenue decreased in 2012 due to lower retail and general advertising volumes and rates, of which approximately \$1,076 of the decrease was attributable to nonrecurring advertising associated with the Super Bowl held in the Dallas area in February 2011. In 2011 retail volumes increased while general volumes were down.

Classified – Revenue decreased in 2012 due to lower employment and real estate volumes, partially offset by higher rates for these categories. Revenue decreased in 2011 due to lower general and automotive volumes.

Preprint – Revenue decreased in 2012 and 2011 from lower preprint newspaper inserts. The decline in preprint advertising is consistent with the decline in circulation volumes. Revenue from preprint mail advertising increased in 2012 and decreased in 2011.

Digital – Revenue increased in 2012 due to the higher automotive, employment, real estate, and other classified advertising, and due to marketing services revenue associated with 508 Digital. The 2012 increase was offset by nonrecurring revenue of \$2,299 associated with a discontinued digital advertising platform and \$420 associated with the 2011 Super Bowl. In 2011, revenue decreased as a result of lower volumes in banner advertising, offset by higher automotive and real estate classified advertising.

The Dallas Morning News continues to extend the reach of its niche publications, including Briefing and Al Dia, in order to expand its advertising platform to nonsubscribers of The Dallas Morning News' core newspaper. In 2012 and 2011, advertising revenue for The Dallas Morning News' niche publications was \$22,425 and \$23,764, respectively. This revenue is a component of total display, classified, preprint, and digital revenue of The Dallas Morning News discussed above.

Circulation – Revenue decreased in 2012 due to an average 8 percent decline in paid print circulation volumes, primarily in single copy and daily home delivery sales. The lower volumes were attributed to fewer major news events in 2012 that typically generate single copy sales, such as the 2011 Dallas Mavericks' NBA championship, and the 2011 Texas Rangers MLB World Series. Revenue increased in 2011 due to higher home delivery rates implemented at the beginning of the year, which was partially offset by lower home delivery and single copy sales.

Printing and distribution – Revenue remained flat year-over-year for 2012 and 2011.

The table below sets forth the components of *The Providence Journal* net operating revenue for the last three years:

				Ye	ears Ended	December 31,			
	2012	Percent of Total Revenue	Percentage Change		2011	Percent of Total Revenue	Percentage Change	2010	Percent of Total Revenue
Advertising and marketing services	\$ 45,995	49.1%	(13.0)%	\$	52,886	55.6%	(11.2)%	\$ 59,558	59.6%
Display	11,656		(12.8)%		13,370		(34.6)%	20,446	
Classified	15,247		(16.8)%		18,329		21.9 %	15,030	
Preprint	13,176		(8.4)%		14,385		(12.6)%	16,459	
Digital	5,916		(13.0)%		6,802		(10.8)%	7,623	
Circulation	34,562	36.8%	2.3 %		33,797	35.6%	(3.2)%	34,918	35.0%
Printing and distribution	13,209	14.1%	57.6 %		8,382	8.8%	56.0 %	5,373	5.4%
	\$ 93,766	100.0%	(1.4)%	\$	95,065	100.0%	(4.8)%	\$ 99,849	100.0%

Display – Revenue decreased in 2012 as a result of a decline in retail and general advertising volumes, and in 2011 due to a decline in retail advertising volumes.

Classified – Revenue decreased in 2012 due to a volume decline in legal and automotive advertising, partially offset by an increase in other classifieds. Revenue increased in 2011 due to higher automotive, partially offset by decreases in real estate and employment advertising.

Preprint – Revenue decreased in 2012 and 2011 due to a decline in preprint newspaper inserts, partially offset by an increase in advertisements in niche publications in both 2012 and 2011. The decline in preprint advertising is consistent with the declines in circulation volumes for inserts.

Digital – Revenue decreased in 2012 and 2011 due to reduced volumes in banner and online advertising. Revenue also declined in 2012 due to lower employment and other classified advertising, and in 2011, due to a decline in employment, legal, and obituary classified advertising.

Circulation – Revenue decreased in 2012 after considering \$3,737 of revenue resulting from *The Providence Journal's* transition from a carrier buy-sell circulation model to a distributor fee-for-service circulation model at the end of 2011. Under this model, higher revenue is recognized, offset by higher distribution expenses. The 2012 decrease is attributable to a decline in home delivery and single copy print circulation volumes of 7.3 percent and 8.9 percent, respectively. Revenue decreased in 2011 primarily due to a decline in home delivery and single copy volumes which were partially offset by a full year of rate increases implemented in 2010.

Printing and distribution – Revenue increased in 2012 due to new commercial print and delivery distribution contracts. In 2011, revenue increased due to *The Providence Journal's* expanded home delivery and single copy sales of outside publications and new commercial print contracts.

The table below sets forth the components of *The Press-Enterprise* net operating revenue for the last three years:

	Years Ended December 31,											
	2012	Percent of Total Revenue	Percentage Change	2011	Percent of Total Revenue	Percentage Change	2010	Percent of Total Revenue				
Advertising and marketing services	\$ 42,114	64.4%	(7.6)%	\$ 45,560	67.7%	(11.5)%	\$ 51,506	70.2%				
Display	11,073		(6.7)%	11,866		(14.9)%	13,944					
Classified	11,579	1	(11.2)%	13,033		(21.9)%	16,677					
Preprint	13,732		(5.1)%	14,475		- %	14,469					
Digital	5,730		(7.4)%	6,186		(3.6)%	6,416					
Circulation	13,282	20.4%	(2.4)%	13,602	20.2%	(2.6)%	13,963	19.0%				
Printing and distribution	9,960	15.2%	22.3 %	8,145	12.1%	2.6 %	7,941	10.8%				
	\$ 65,356	100.0%	(2.9)%	\$ 67,307	100.0%	(8.3)%	\$ 73,410	100.0%				

Display – Revenue decreased due to decreased display volumes in 2012, and decreased due to average rates resulting from price concessions in 2011.

Classified – Revenue decreased due to lower rates and volumes primarily in legal and general advertising in 2012, and in 2011 due to lower legal advertising due to reduced foreclosures.

Preprint – Revenue decreased in 2012 due to lower volumes from retail customers, and was flat in 2011.

Digital – Revenue decreased by \$326 in 2012 primarily due to a discontinued digital advertising platform, and was flat in 2011.

Circulation – Revenue decreased in 2012 and 2011 due to a decline in daily circulation print volumes of 5.9 percent and 2.6 percent, respectively. However, Sunday print circulation increased 0.5 percent and 2.7 percent in 2012 and 2011, respectively.

Printing and distribution – Revenue increased in 2012 due to greater commercial and home delivery printing. During the fourth quarter of 2012, *The Press-Enterprise* was notified by new owners of a significant commercial printing customer that they would cease printing its publication at the Company's Riverside facility in October 2012, well before the expiration of the multi-year contract. Revenue from this customer was \$1,726 in 2012. In 2011, printing and distribution revenue grew due to *The Press-Enterprise*'s expansion of its home delivery for a large regional newspaper which was added in 2010.

Operating Costs and Expenses

The table below sets forth the components of the Company's operating expenses for the last three years:

			Year	rs Ei	nded December	r 31,		
	2012		Percentage Change		2011	Percentage Change		2010
Operating Costs and Expenses								
Salaries, wages and employee benefits	\$	177,070	(5.7)%	\$	187,738	(11.9)%	\$	212,998
Other production, distribution and operating costs		167,132	(4.5)%		174,942	(4.4)%		183,017
Newsprint, ink and other supplies		61,315	2.1 %		60,081	8.3 %		55,472
Depreciation		27,478	(9.7)%		30,427	(7.5)%		32,902
Amortization		5,239	_		5,239	_		5,238
Asset impairments		2,444	(62.4)%		6,500	91.0 %		3,404
Pension plan withdrawal		_	(100.0)%		1,988	(98.5)%		132,346
Total operating costs and expenses	\$	440,678	(5.6)%	\$	466,915	(25.3)%	\$	625,377

Salaries, wages and employee benefits – Expenses decreased in 2012 and 2011 primarily due to benefits realized from the Company's headcount reduction efforts and on-going attrition in 2012 and 2011. Direct compensation decreased by \$6,546 and \$17,445 in 2012 and 2011, respectively. These savings were offset in 2012 by \$3,167 for salaries and sales commissions associated with the development of new digital revenue initiatives and \$1,370 of additional expense for awards under long-term incentive plans.

In 2010, the Company and Belo entered into a Pension Plan Transfer Agreement (the "Transfer Agreement") whereby the Company and Belo agreed to split the assets and liabilities of the GBD Pension Plan. Assets and obligations of the GBD Pension Plan associated with current and former employees of the Company were transferred to A. H. Belo Pension Plans, which were established on January 1, 2011. While under the GBD Pension Plan, the Company followed accounting guidance for multiemployer pension plans and recorded as expense, the amount of the required contributions. Upon establishment of the A. H. Belo Pension Plans, the Company follows accounting guidance for single employer defined benefit plans. In 2011, pension expense decreased by \$6,900 as a result of the withdrawal from the GBD Pension Plan and change in the applicable accounting guidance appropriate to the A. H. Belo Pension Plans. In 2012, additional savings of \$2,065 were realized as a result of lower pension expense primarily due to lower discount rates on the A. H. Belo Pension Plans' projected benefit obligations. The loss on withdrawal from the GBD Pension Plan is further discussed below.

Other production, distribution and operating costs – Expenses decreased in 2012 and 2011 due to continuing cost management. In 2012, decreases were primarily attributable to reduced technology and consulting fees resulting from bringing certain technology responsibilities in-house. Also, in 2012, operating expenses were reduced by \$2,500 for a credit received as a result of a favorable judgment related to past tax assessments of real estate by the City of Providence. These savings were offset in 2012 by increased distribution costs for home delivery associated with the revised carrier distribution model at *The Providence Journal* and outside publication delivery. In 2011, the decreases were primarily attributable to lower network access costs, other outside services and legal settlements, offset by a non-cash charge of \$1,785 for an inventory write-down.

Newsprint, ink and other supplies – Expenses increased in 2012 due greater costs of ink related to higher volumes with printing of third party publications, offset by reduced newsprint consumption due to lower printed pages. Newsprint consumption approximated 64,300, 67,300 and 68,600 metric tons in 2012, 2011 and 2010, respectively, and average cost per metric ton of newsprint in 2012, 2011 and 2010 was \$629, \$635 and \$568, respectively.

Depreciation – Expenses decreased in 2012 and 2011 due to lower depreciable assets as a result of disposals and impairments each year, and due to a higher level of in-service assets being fully depreciated. In 2012, the lower expense was partially offset by additional depreciation expense of \$2,251 due to changes in the estimated lives of certain production assets.

Asset impairments – An impairment loss of \$2,444 was recorded in 2012, that was attributable to the nonrecoverable carrying values associated with press equipment that was idled by *The Press-Enterprise* after ceasing printing of certain commercial products. Asset impairments in 2011 included a loss of \$6,500 related to the impairment of certain real estate located in Inland Southern California.

Pension plan withdrawal – Pension plan withdrawal represents the loss incurred on the withdrawal from the GBD Pension Plan. In 2010, the Company recorded a loss of \$132,346 based on preliminary estimates of the unfunded pension benefit obligation assumed. In the second quarter of 2011, the Company and Belo fully settled the division of all assets and obligations associated with the GBD Pension Plan and no further continuing involvement or potential obligation exists by the Company in respect to the GBD Pension Plan. At that time, the Company revised its estimate of the unfunded projected benefit obligation assumed in connection with the withdrawal from the GBD Pension Plan as a result of finalizing demographic data associated with plan participants transferred to the A. H. Belo Pension Plans. This finalization transaction resulted in a charge to earnings of \$1,988.

Other

The table below sets forth the other components of the Company's results of operations for the last three years:

	Years Ended December 31,													
		2012	Percentage Change		2011	Percentage Change		2010						
Other Income (Expense), Net														
Earnings from equity method investments	\$	2,628	N.M.	\$	(630)	(198.0)%	\$	643						
Other		785	(0.5)%		789	(87.7)%		6,424						
Other income, net		3,413	N.M.		159	(97.8)%		7,067						
Interest expense		(630)	(5.8)%		(669)	(17.2)%		(808)						
Total other income (expense), net	\$	2,783	(645.7)%	\$	(510)	(108.1)%	\$	6,259						
Income Tax Expense (Benefit)														
Income tax expense (benefit)	\$	1,732	(65.4)%	\$	5,011	(166.2)%	\$	(7,575)						

[&]quot;N.M." - Percent change is not meaningful.

Earnings from equity method investments – Income in 2012 increased due to greater investment income recognized from Classified Ventures, and the positive current year impact of the Company no longer owning an interest in Belo Investment, which previously resulted in the Company recognizing investment losses. Other income (expense) decreased in 2011 due to losses, net of recoveries, on investment activity of \$1,905 primarily due to the loss related to a non-cash exchange of interests with Belo Investment.

Other – Other income and expenses include gains and losses related to fixed asset retirements, interest income and other non-operating transactions. Other income was flat in 2012 and decreased in 2011 due to gains on the sale of fixed assets in 2010 of \$6,402, and included a gain of \$5,373 related to the sale of a parking garage in Providence, Rhode Island.

Interest expense – Interest expense remained flat in 2012 and declined in 2011 due to lower fees on the Company's credit facility. In 2013, the Company voluntarily terminated the Credit Agreement and anticipates future savings of interest expense and administrative fees.

Tax expense – Tax expense decreased in 2012 due to a decrease in state income taxes. Tax expense increased in 2011 primarily as a result of an Internal Revenue Service ("IRS") audit settlement of \$2,961 related to pre-Distribution tax years, changes in valuation allowance, and investment-related adjustments. See the Consolidated Financial Statements, Note 9 – Income Taxes.

Adjusted Earnings before Interest, Taxes, Depreciation and Amortization

In addition to the Company's analysis of net income (loss), the Company also evaluates earnings after adjusting for depreciation, amortization, interest, and taxes ("EBITDA") and after adding back pension expense, non-cash impairment expense and net investment-related losses ("Adjusted EBITDA").

		31,			
		2012	2011		2010
Net income (loss) attributable to A. H. Belo Corporation	\$	526	\$ (10,933)	\$	(124,235)
Depreciation and amortization		32,717	35,666		38,140
Interest expense		630	669		808
Income tax expense (benefit)		1,732	5,011		(7,575)
EBITDA		35,605	30,413		(92,862)
Addback:					
Pension expense		3,746	8,161		145,985
Impairments		2,444	6,500		3,404
Net investment-related losses			2,634		_
Adjusted EBITDA	\$	41,795	\$ 47,708	\$	56,527

Neither EBITDA nor Adjusted EBITDA is a measure of financial performance under generally accepted accounting principles ("GAAP"). Management uses EBITDA, Adjusted EBITDA and similar measures in internal analyses as supplemental measures of the Company's financial performance, performance comparisons against its peer group of companies, as well as for capital spending and other investing decisions. Neither EBITDA nor Adjusted EBITDA should be considered in isolation or as a substitute for cash flows provided by operating activities or other income or cash flow data prepared in accordance with GAAP, and these non-GAAP measures may not be comparable to similarly-titled measures of other companies.

Critical Accounting Policies and Estimates

A. H. Belo's Consolidated Financial Statements are based on the selection and application of accounting policies that require management to make significant estimates and assumptions. The Company believes that the following are the more critical accounting policies, estimates, and assumptions currently affecting A. H. Belo's financial position and results of operations. See the Consolidated Financial Statements, Note 1 – Significant Accounting Policies and Recently Issued Accounting Standards, for additional information concerning significant accounting policies.

Revenue Recognition and Reserves for Uncollectible Accounts Receivables. The Company's principal sources of revenue are the advertising space in published issues of its newspapers and on the Company's websites, the sale of newspapers to distributors and individual subscribers, as well as amounts charged to customers for direct mail, commercial printing, and distribution. Advertising revenue is recorded net of agency commission at the time the advertisements are published in the newspaper and ratably over the period of time the advertisement is placed on websites. Marketing services revenue is recognized at the time the services are rendered. Proceeds from subscriptions are deferred and are included in revenue ratably over the term of the subscriptions. Subscription revenue under buy-sell arrangements with distributors is recorded based on the net amount received from the distributor, whereas subscription revenue under fee-based delivery arrangements with distributors is recorded based on the amount received from the subscriber. Direct mail and commercial printing revenue is recorded when the product is distributed or shipped.

The Company estimates and records a reserve for uncollectible accounts receivable based upon recent collection experience and management's knowledge of customers' ability to pay amounts due. Expense for such uncollectible amounts is included in other production, distribution and operating costs.

Inventories. Inventories, consisting primarily of newsprint, ink and other supplies used in printing newspapers, are recorded at average cost. The Company reviews its inventories for obsolescence and records an expense for any items that no longer have future value.

Assets Held for Sale. Assets held for sale include fixed assets being actively marketed for which a sale is considered probable within the next 12 months. These assets are recorded at the lower of their fair value less costs to sell or their carrying value at the time they are classified as assets held for sale.

In the first quarter of 2011, the Company acquired the residence of a Company officer for \$3,096 pursuant to an employment retention and relocation agreement. In 2011, the Company recorded a loss of \$700 to adjust the carrying value of the property to net expected sales proceeds of \$2,396. The residence was sold in the second quarter of 2012 for \$2,410, resulting in a gain of \$14.

Property, Plant and Equipment. The Company records property, plant and equipment at cost or its fair value if acquired through a business acquisition or non-monetary exchange. Depreciable assets are reviewed to ensure the remaining useful life of the assets continue to be appropriate and the Company records any resulting adjustments to depreciation expense on a prospective basis. Depreciation of property, plant and equipment is recorded on a straight-line basis over the estimated useful lives of the assets as follows:

	Estimated Useful Lives
Buildings and improvements	5 - 30 years
Newspaper publishing equipment	3 - 20 years
Other	3 - 10 years

Goodwill. The Company records goodwill at the reporting unit level based on the excess fair value of prior business acquisitions over the fair value of the assets and liabilities acquired. Reporting units of the Company are based on its internal reporting structure and represent a reporting level below an operating segment. For those reporting units which record goodwill, the Company tests for impairment by estimating the fair value of the reporting unit compared to its carrying value. The Company uses a discounted cash flow model to calculate the fair value of its reporting units. The model includes a number of significant assumptions and estimates regarding future cash flows including discount rates, volumes, prices, capital expenditures and the impact of current market conditions. These estimates could be materially impacted by adverse changes in market conditions. The Company performs the goodwill impairment test as of December 31 each fiscal year or when changes in circumstances indicate an impairment event may have occurred. Impairment charges represent non-cash charges and do not affect the Company's liquidity, cash flows from operating activities or have any effect on future operations. As of December 31, 2012, the Company recorded goodwill at *The Dallas Morning News* reporting unit, for which the fair value substantially exceeded its carrying value. See the Consolidated Financial Statements, Note 2 – Goodwill and Intangible Assets.

Long-Lived Assets. The Company evaluates its ability to recover the carrying value of property, plant and equipment, and finite-lived intangible assets, using the lowest level of cash flows associated with the assets, which are grouped based on the Company's intended use of these assets. This evaluation is performed whenever a change in circumstances indicates that the carrying value of the asset groups may not be recoverable from future undiscounted cash flows. If the analysis of future cash flows indicates the carrying value of the long-lived assets cannot be recovered, the assets are adjusted to the lower of its carrying value or fair value.

In 2012, the Company recorded an impairment charge of \$2,444, attributable to nonrecoverable carrying values associated with press equipment that was idled by *The Press-Enterprise* after ceasing printing of certain commercial products. The Company determined the impairment based on the net sales proceeds estimated from current appraisals.

In the fourth quarter of 2011, the Company realigned certain asset groups to more closely correspond with the Company's operating strategy. An impairment charge of \$6,500 was recorded, associated with certain real estate assets in Inland Southern California. The recovery estimates, based on the eventual sale of the assets, were less than the carrying value of the assets of \$33,000 due to declines from economic conditions and real estate markets in California. As a result, the Company determined the impairment based on the fair value of the properties, as established by current appraisals, less selling costs.

Investments. The Company owns certain equity securities in companies in which it does not exercise control. For those investments where the Company is able to exercise significant influence over the investee as defined under ASC 323 – *Equity Method and Joint Ventures*, the Company accounts for the investment under the equity method of accounting, recognizing its share of the investee's income or loss as a component of earnings. All other investments are recorded under the cost method and the Company recognizes income or loss upon the receipt of dividends or distributions or upon liquidation of the investment. Each reporting period, the Company evaluates its ability to recover the carrying value of both equity and cost method investments based upon the financial strength of the investee. If the Company determines the carrying value is not recoverable, the Company will record an impairment charge for the difference between the fair value of the investment and the carrying value.

Concurrent with the Distribution, the Company and Belo each received a 50 percent interest in Belo Investment, which held certain previously acquired real estate properties in downtown Dallas. This transaction allowed the Company and Belo to retain a continuing interest in each of the properties. Through December 31, 2011, the Company accounted for its interest in Belo Investment under the equity method of accounting. On December 31, 2011, Belo Investment transferred four of its real estate properties to a newly formed subsidiary, AHC Dallas Properties, LLC. The Company entered into a nontaxable, non-monetary exchange arrangement with Belo Investment whereby it yielded its interests in Belo Investment in exchange for 100 percent of the holdings in AHC Dallas Properties, LLC and assumed a liability for certain capital repairs to properties retained by Belo Investment. The asset distribution was based on an equitable allocation of the properties using values established by third party independent appraisals. The Company determined that as a result of its continuing interests in these properties, the assets received in the exchange should be accounted for at the lower of fair value or historical carrying value. Accordingly, \$11,191 of fixed assets and \$90 of other assets received by AHC Dallas Properties, LLC in the exchange were consolidated in the Company's 2011 financial statements, and the Company recorded a non-operating loss in 2011 of \$5,018 on its investment in other expense. See the Consolidated Financial Statements, Note 3 – Investments.

Self-Insured Risks. A. H. Belo self-insures certain risks for employee medical costs, workers' compensation, general liability and commercial automotive claims. The Company purchases stop-loss insurance and/or high deductible policies with third-party insurance carriers to limit these risks, and third-party administrators are used to process claims. Claims incurred prior to the Distribution are subject to processing under the insurance programs established by Belo, and the Company is allocated its respective share of the total costs. Each period, the Company estimates, utilizing third party experts, the undiscounted liability associated with its uninsured risks based on historical claim patterns, employee demographic data, assets insured, and insurance policy. A. H. Belo's estimate associated with these uninsured liabilities is monitored by management for adequacy based on information currently available. However, actual amounts could vary significantly from such estimates if actual trends, including the severity or frequency of claims and/or medical cost inflation, were to change.

Pension and Other Retirement Obligations. Through December 31, 2010, the Company provided retirement benefits for certain current and former employees through the GBD Pension Plan, which is sponsored by Belo. By prior agreement, the Company was required to reimburse Belo for 60 percent of contributions assessed by the GBD Pension Plan. The Company accounted for its pension obligations under accounting guidance for multiemployer pension plans under which it recognized as net pension cost the required contribution for each period and recognized as a liability any reimbursement obligation due and unpaid. On October 6, 2010, the Company and Belo entered into the Transfer Agreement, agreeing to split the GBD Pension Plan. Under the Transfer Agreement, the GBD Pension Plan assets and liabilities related to current and former Company employees were transferred into the A. H. Belo Pension Plans, sponsored solely by the Company, effective January 1, 2011, having similar terms. Accordingly, the Company recognized a loss in 2010 for the unfunded projected benefit obligation related to the current and former employees transferred to the A. H. Belo Pension Plans, as the liability was probable and could be estimated. Beginning in 2011, the Company followed accounting guidance for single employer defined benefit plans. Plan assets and the projected benefit obligation are measured each December 31, and the Company records as an asset or liability the net funded position of the plans. Certain changes in actuarial valuations related to returns on plan assets and projected benefit obligations are recorded to other comprehensive income (loss) and are amortized to net periodic pension expense over the weighted average remaining life of plan participants, to the extent the cumulative balance in accumulated other comprehensive income (loss) exceeds 10 percent of the greater of the respective plan's (a) projected benefit obligation or (b) the market-related value of the plan's assets. Net periodic pension expense is recognized each period by accruing interest expense on the projected benefit obligation and accruing a return on assets associated with the plan assets. As of the effective date of the A. H. Belo Pension Plans, participation in and accrual of new benefits to participants remained frozen and accordingly, on-going service costs are not a component of net periodic pension expense.

The projected benefit obligations and the subsequent years' related interest expense of the A. H. Belo Pension Plans are estimated using the Citigroup Pension Yield Curve, which is based upon a portfolio of high quality corporate debt securities with maturities that correlate to the timing of benefit payments to the plans' participants. Each year's future benefit payments are discounted to their present value at the appropriate yield curve rate to determine the pension obligations. The Citigroup Pension Yield Curve produced composite discount rates of 3.7 percent, 4.2 percent, and 5.3 percent as of December 31, 2012, 2011 and 2010 respectively. The Company assumed a 6.5 percent long-term return on the plans' assets in determining its net periodic pension expense in 2012 and 2011. This return is based upon historical returns of similar investment pools having asset allocations consistent with the expected allocations of the A. H. Belo Pension Plans, as well as management's expectation of future investment performance over the remaining expected term of the plans. The Company currently targets the plans' assets invested in equity securities and fixed-income securities to approximate 60 percent and 40 percent, respectively.

From time to time, the Company-sponsored plans may elect to settle pension obligations with certain participants through the plans' master trust as part of its de-risking strategies. A de-risking strategy was implemented in 2012, offering voluntary and mandatory liquidations to 1,433 plan participants. A total of 889 participants accepted the offer which will result in total lump sum payouts of \$10,526 and which is expected to reduce the projected benefit obligation by \$14,500. As of December 31, 2012, approximately 93 percent of participants electing this option were paid a total of \$9,767. These obligations were funded through the plans' master trust account and are a component of benefit payments. As the cost of these settlements was less than the interest component of net periodic pension expense, the related gain (loss) associated with these settlements was reflected as a component of the actuarial loss and included in accumulated other comprehensive loss. The Company anticipates additional settlements of participant obligations could occur in 2013.

Other comprehensive loss increased by \$10,613 and \$65,019 in 2012 and 2011, respectively, as a result of net actuarial losses associated with the A. H. Belo Pension Plans. The net actuarial losses include \$21,127 of higher than estimated returns on plan assets in 2012 and \$9,272 of lower than estimated returns in the 2011. Remaining components of the net losses are primarily attributable to lower discount rates in both years. In 2012, \$700 of these actuarial losses was amortized to earnings, and \$1,700 is expected to be amortized to earnings in 2013. See the Consolidated Financial Statements, Note 10 – Pension and Other Retirement Plans.

Contingencies. A. H. Belo is involved in certain claims and litigation related to its operations. The Company is required to assess the likelihood of any adverse judgments or outcomes to these matters as well as potential ranges of probable losses. A determination of the amount of reserves required, if any, for these contingencies is made after careful analysis of each individual matter. The required reserves may change in the future due to new developments in each matter or changes in approach, such as a change in settlement strategy in dealing with these matters. See the Consolidated Financial Statements, Note 14 – Contingencies.

Treasury Stock. The Company's Board of Directors authorized the purchase of the Company's Series A or Series B common stock, for use other than retirement, through open market purchases, privately negotiated transactions or otherwise. The Company follows the guidance under ASC 505-30 – *Equity - Treasury Stock*, and treasury stock is recorded at cost, reducing shareholders' equity. Treasury stock purchased privately through negotiated transactions at other than market prices shall be recorded at cost and the price paid in excess of the market cost shall be accounted for according to its substance. When treasury shares are subsequently sold or reissued, the cost of the treasury shares is reversed and the realized gain or loss on sale or reissue, net of any directly attributable incremental transaction costs and related tax, is recognized as a change in additional paid in capital. See the Consolidated Financial Statements, Note 11 – Shareholders' Equity.

Share-Based Compensation. The Company recognizes the granting of share-based awards at fair value in the financial statements. The fair value of option awards is estimated at the date of grant using the Black-Scholes-Merton pricing model and the fair value of restricted stock unit awards ("RSU") is the closing price of the Company's common stock on the date of grant. Total compensation cost is amortized to earnings over the requisite service period. Upon vesting, RSUs are redeemed with 60 percent in A. H. Belo Series A common stock and 40 percent in cash. The Company records a liability for the portion of the outstanding RSUs to be redeemed in cash, which is adjusted to its fair value each period, based on the closing price of the Company's common stock. Prior to the Distribution, the Company's employees participated in a share-based compensation plan sponsored by Belo. The Company was charged for the stock compensation cost recorded by Belo related to the Company's employees. See the Consolidated Financial Statements, Note 5 – Long-term Incentive Plans.

Income Taxes. The Company uses the asset and liability method of accounting for income taxes and recognizes deferred tax assets and liabilities based on the difference between the financial statement and tax basis of assets and liabilities using enacted tax rates. The Company establishes a valuation allowance if it is more likely than not that the deferred tax assets will not be realized. The factors used to assess the likelihood of realization of the deferred tax asset include reversal of future deferred tax liabilities, available tax planning strategies, and future taxable income. For the periods prior to the Distribution, the Company's results were included in the consolidated income tax returns of Belo, and the Company participates in any subsequent amendment to these tax returns or IRS audit determination as it applies to the Company's operations in accordance with the Tax Matters Agreement.

The Company also evaluates any uncertain tax positions and recognizes a liability for the tax benefit associated with an uncertain tax position if it is more likely than not that the tax position will not be sustained on examination by the taxing authorities, based on the technical merits of the position. The tax benefits recognized in the financial statements from such positions are measured based on the largest benefit that has a greater than 50 percent likelihood of being realized upon ultimate settlement. The Company records a liability for uncertain tax positions taken or expected to be taken in a tax return. Any change in judgment related to the expected ultimate resolution of uncertain tax positions is recognized in earnings in the period in which such change occurs. Interest and penalties, if any, related to unrecognized tax benefits are recorded in interest expense. See the Consolidated Financial Statements, Note 9 – Income Taxes.

Recent Accounting Standards

See the Consolidated Financial Statements, Note 1 – Significant Accounting Policies and Recently Issued Accounting Standards, regarding the impact of certain recent accounting pronouncements.

Liquidity and Capital Resources

As of December 31, 2012, the Company operated under an Amended and Restated Credit Agreement dated as of January 2, 2009, by and between the Company and certain of its subsidiaries, as borrowers, JPMorgan Chase Bank, N.A., as administrative agent, and the lenders party thereto (as amended by First through Fifth Amendments dated August 18, 2009, December 3, 2009, August 18, 2010, March 10, 2011, and May 2, 2011, respectively). The Credit Agreement, with a maturity date of September 30, 2014, provided a \$25,000 working capital facility that was subject to a borrowing base. Among other matters, the Credit Agreement created an asset-based revolving credit facility secured by the Company's accounts receivable, inventory, and real property and other assets. The Company had not borrowed under the Credit Agreement since 2009 as cash flows from operations were sufficient to meet liquidity requirements. Commitment fees on the unused credit facility accrued at 0.5 percent and at 2.5 percent on outstanding letters of credit.

On January 4, 2013, the Company voluntarily terminated its Credit Agreement to provide greater financial and operating flexibility and eliminate direct and indirect costs related to the Credit Agreement. All liens and security interests under the Credit Agreement were released and no early termination penalties were incurred by the Company as a result of the termination. Unamortized debt issuance costs of \$401 were recorded to interest expense in the first quarter of 2013 as a result of the termination.

The Company believes it has sufficient cash flows from operations and existing liquid assets to meet its foreseeable operating requirements. The table below sets forth the Company's sources of liquidity:

Sources of Liquidity	Dece	mber 31, 2012
Cash and cash equivalents	\$	34,094
Accounts receivable, net		46,964
	\$	81,058

Operating Cash Flows

Net cash (used in)/provided by operations were \$(1,184), \$(15,160) and \$61,222 in 2012, 2011 and 2010, respectively. As a result of cost cutting measures, cash flows from recurring operations improved in 2012. However, these savings were offset by additional spending for product initiatives that are in start-up stages, and pension funding requirements. In 2012 and 2011, the Company made required pension plan contributions of \$22,672 and \$16,305 respectively, and voluntary contributions of \$10,000 and \$30,000, respectively. Additionally, in 2012, the Company sold a residence for \$2,410 which had been purchased in 2011 for \$3,096 as part of a retention agreement with a Company officer. Tax payments of \$2,961 were made in 2012, and tax refunds of \$3,549 were received in 2011 related to amendments on prior years' tax returns.

In July 2012, the Moving Ahead for Progress in the 21st Century Act (the "MAP–21 Act") was passed into law, and includes funding relief for employer-provided defined benefit pension plans. The MAP-21 Act also increases the Pension Benefit Guaranty Corporation insurance premiums, particularly for underfunded plans. As a result of this Act, the Company expects to make contributions to the A. H. Belo Pension Plans in the range of \$7,400 to \$21,000 in 2013. The Company will fund the A. H. Belo Pension Plans to meet or exceed statutory requirements.

In 2013, the Company will make a final contribution of approximately \$5,200 to a defined contribution plan established for certain current and former employees who participated in the GBD Pension Plan at the time this plan was frozen. Contributions for this plan in 2012, 2011 and 2010 were \$4,508, \$5,316 and \$0, respectively.

Investing Cash Flows

Net cash flows used in investing activities were \$11,292, \$9,728 and \$800 in 2012, 2011 and 2010, respectively. Significant changes in investing cash flows include investment spending in 2011 of \$2,500 for Wanderful Media, LLC and sales proceeds of \$9,765 in 2010 from fixed assets, which included \$5,793 related to the sale of a parking garage in Providence, Rhode Island. The Company expects to fund capital expenditures of approximately \$8,000 in 2013 using cash generated from operations.

Financing Cash Flows

Net cash flows (used in)/provided by financing activities were \$(10,870), \$(3,963) and \$1,366 in 2012, 2011 and 2010, respectively. Significant changes in financing cash flows include \$10,947 and \$4,058 of dividends paid in 2012 and 2011, respectively. In 2012, the Company's Board of Directors authorized a share purchase program of up to 1,000,000 shares of Series A or B common stock through open market or negotiated transactions. The Company purchased 74,130 shares of Series A common stock at a cost of \$350 in 2012.

Contractual Obligations

The table below sets forth the summarized commitments of the Company as of December 31, 2012. See the Consolidated Financial Statements and Note 13 – Commitments.

	Total	2013		2014		2015		2016		2017		Thereafter	
Operating lease commitments	\$ 6,685	\$	2,486	\$	2,024	\$	1,094	\$	549	\$	437	\$	95
Capital commitments	1,380		1,380		_								_
Total commitments	\$ 8,065	\$	3,866	\$	2,024	\$	1,094	\$	549	\$	437	\$	95

On November 8, 2012, the Company declared a dividend payable to shareholders of record and holders of RSUs as of the close of business on January 11, 2013. The dividend of \$1,367 was paid on February 1, 2013. On March 7, 2013, the Company declared a dividend of \$0.06 per share to shareholders of record and holders of RSUs as of the close of business on May 17, 2013, payable on June 7, 2013.

Item 7A. Quantitative and Qualitative Disclosures about Market Risk

A. H. Belo has exposure to changes in the price of newsprint. The Company does not engage in the purchase of derivative contracts to hedge against price fluctuations that may occur. See "Item 7 – Management's Discussion and Analysis of Financial Condition and Results of Operations" for further discussion of this risk.

The investment assets and actuarial liabilities associated with the A. H. Belo Pension Plans are impacted by market factors such as interest rates, inflation, and the overall economic environment. Changes in these risk factors could have a direct and material impact on the funded status of the A. H. Belo Pension Plans and the level of funding the Company is required to meet each year.

Item 8. Financial Statements and Supplementary Data

The Consolidated Financial Statements, together with the Report of Independent Registered Public Accounting Firm, are included elsewhere in this Annual Report on Form 10-K.

Item 9. Changes in and Disagreements with Accountants on Accounting and Financial Disclosure

None.

Item 9A. Controls and Procedures

Evaluation of Disclosure Controls and Procedures

The Company maintains "disclosure controls and procedures," as such term is defined in Rules 13a-15(e) under the Securities Exchange Act of 1934 (the "Exchange Act"), that are designed to ensure that information required to be disclosed by the Company in reports filed or submitted under the Exchange Act is recorded, processed, summarized, and reported within the time periods specified in SEC rules and forms, and that such information is accumulated and communicated to management, including the Company's Chief Executive Officer and Chief Financial Officer, as appropriate, to allow timely decisions regarding required disclosure. In designing and evaluating these disclosure controls and procedures, management recognized that disclosure controls and procedures, no matter how well conceived and operated, can provide only reasonable, not absolute, assurance that the objectives of the disclosure controls and procedures are met. Additionally, in designing disclosure controls and procedures, management necessarily was required to apply its judgment in evaluating the cost-benefit relationship of possible disclosure controls and procedures. The design of any disclosure controls and procedures is also based, in part, upon certain assumptions about the likelihood of future events and there can be no assurance that any design will succeed in achieving its stated goals under all potential future conditions.

The Company's management, with the participation of its Chief Executive Officer and Chief Financial Officer, evaluated the effectiveness of the design and operation of its disclosure controls and procedures as of December 31, 2012. Based on that evaluation, management concluded that, as of such date, the Company's disclosure controls and procedures were effective.

Management's Report on Internal Control Over Financial Reporting

The management of A. H. Belo is responsible for establishing and maintaining adequate internal control over financial reporting. The Company's internal control system was designed to provide reasonable assurance to management and the Board of Directors regarding the preparation and fair presentation of published financial statements. Under the supervision and with the participation of management, including the Chief Executive Officer and Chief Financial Officer, an assessment of the effectiveness of internal control over financial reporting was conducted as of December 31, 2012. In making this assessment, management used the criteria set forth by the Committee of Sponsoring Organizations of the Treadway Commission ("COSO") in Internal Control – Integrated Framework. Based on this assessment using the criteria set forth by COSO in Internal Control – Integrated Framework, management concluded that internal control over financial reporting was effective as of December 31, 2012.

Audit Opinion on Internal Control over Financial Reporting

The effectiveness of the Company's internal control over financial reporting was audited by KPMG LLP, an independent registered public accounting firm, as stated in their report, which is included herein on page 38 of this Form 10-K, which is incorporated by reference herein.

Changes in Internal Control Over Financial Reporting

There were no changes in the Company's internal control over financial reporting during the fiscal quarter ended December 31, 2012, that materially affected, or are reasonably likely to materially affect, the Company's internal control over financial reporting.

Item 9B. Other Information

None.

PART III

Item 10. Directors, Executive Officers and Corporate Governance

The information set forth under the headings "A. H. Belo Corporation Stock Ownership – Section 16(a) Beneficial Ownership Reporting Compliance", "Proposal One: Election of Directors," "Corporate Governance – Committees of the Board – *Audit Committee*", "Corporate Governance – Committees of the Board – *Nominating and Corporate Governance Committee*", "Corporate Governance – Committee Interlocks and Insider Participation", and "Executive Officers" contained in the definitive Proxy Statement for the Company's Annual Meeting of Shareholders to be held on May 16, 2013, is incorporated herein by reference.

A. H. Belo has adopted a Code of Business Conduct and Ethics that applies to all directors, officers, and employees, which can be found at the Company's website, www.ahbelo.com. The Company will post any amendments to the Code of Business Conduct and Ethics, as well as any waivers that are required to be disclosed by the rules of either the SEC or the New York Stock Exchange, on the Company's website. Information on A. H. Belo's website is not incorporated by reference into this Annual Report on Form 10-K.

The Company's Board of Directors adopted Corporate Governance Guidelines and charters for the Audit, Compensation, and Nominating and Governance Committees of the Board of Directors. These documents can be found at the Company's website, www.ahbelo.com.

Shareholders can also obtain, without charge, printed copies of any of the materials referred to above by contacting the Company at the following address:

A. H. Belo Corporation P. O. Box 224866 Dallas, Texas 75222-4866 Attn: Corporate Secretary Telephone: (214) 977-8200

Item 11. Executive Compensation

The information set forth under the headings "Executive Compensation – Compensation Discussion and Analysis, – Compensation Committee Report, – Summary Compensation Table, – Grants of Plan-Based Awards in 2012, – Outstanding A. H. Belo Equity Awards at Fiscal Year-End 2012, – Option Exercises and Stock Vested in 2012, – Post-Employment Benefits, – Pension Benefits at December 31, 2012, – Non-Qualified Deferred Compensation for 2012, – Change in Control Arrangements and Other Agreements Upon Termination of Employment, – Potential Payments on Change in Control or Upon Termination of Employment at December 31, 2012", "Director Compensation" and "Corporate Governance – Committees of the Board – *Compensation Committee*" contained in the definitive Proxy Statement for the Company's Annual Meeting of Shareholders to be held on May 16, 2013, is incorporated herein by reference.

Item 12. Security Ownership of Certain Beneficial Owners and Management and Related Stockholder Matters

The information set forth under the headings "A. H. Belo Corporation Stock Ownership" contained in the definitive Proxy Statement for the Company's Annual Meeting of Shareholders to be held on May 16, 2013, is incorporated herein by reference.

Information regarding the number of shares of common stock available under the Company's equity compensation plans is included in the Consolidated Financial Statements, Note 5 – Long-term Incentive Plans.

Item 13. Certain Relationships and Related Transactions, and Director Independence

The information set forth under the heading "Certain Relationships" and "Corporate Governance – Director Independence" contained in the definitive Proxy Statement for the Company's Annual Meeting of Shareholders to be held on May 16, 2013, is incorporated herein by reference.

In connection with the Distribution, A. H. Belo entered into various agreements with Belo. These agreements provide that A. H. Belo and Belo will furnish certain specified services to each other. Several of the services are no longer being provided. If the agreement is terminated for any reason, A. H. Belo would need to obtain the continuing services from another provider or decide to perform these services itself. Payments made or other consideration provided in connection with all continuing transactions between the Company and Belo are conducted on an arm's-length basis.

Concurrent with the Distribution certain previously acquired real estate properties in downtown Dallas were transferred to Belo Investment, LLC in which the Company and Belo each received a 50 percent interest. This exchange allowed the Company and Belo to retain a continuing interest in each of the properties. Through December 31, 2011, the Company accounted for its interest in Belo Investment under the equity method of accounting. On December 31, 2011, Belo Investment transferred four of its real estate properties to a newly formed subsidiary, AHC Dallas Properties, LLC. The Company entered into a nontaxable, nonmonetary exchange arrangement with Belo Investment whereby it yielded its interests in Belo Investment in exchange for 100 percent of the holdings in AHC Dallas Properties, LLC and assumed an \$800 liability for capital repairs for certain properties retained by Belo Investment. The asset distribution was based on an equitable allocation of the properties using values established by third party independent appraisals. The Company determined that as a result of its continuing interests in these properties, the exchange should be accounted for at the lower of fair value or historical carrying value. Accordingly, \$11,191 of fixed assets and \$90 of other assets received by AHC Dallas Properties, LLC in the exchange were consolidated in the Company's 2011 financial statements and the Company recorded a non-operating loss on its investment in 2011 of \$5,018 in other expense.

On October 6, 2010, the Company and Belo executed the Pension Plan Transfer Agreement under which Belo and the Company agreed to split the assets and obligations of the GBD Pension Plan. Under this agreement, projected benefit obligations and assets allocable to the approximately 5,100 current and former employees of the Company and its newspaper businesses were transferred to the A. H. Belo Pension Plans effective January 1, 2011, based on preliminary estimates. In the second quarter of 2011, the Company and Belo completed the allocation of the GBD Pension Plan assets and liabilities outstanding as of January 1, 2011. See the Consolidated Financial Statements, Note 10 – Pension and Other Retirement Plans.

Item 14. Principal Accountant Fees and Services

The information set forth under the heading "Proposal Two: Ratification of the Appointment of Independent Registered Public Accounting Firm" contained in the definitive Proxy Statement for the Company's Annual Meeting of Shareholders to be held on May 16, 2013, is incorporated herein by reference.

PART IV

Item 15. Exhibits, Financial Statement Schedules

(a)

- (1) The Consolidated Financial Statements listed in the Index to Consolidated Financial Statements included in the table of contents are filed as part of this report.
- (2) All financial statement schedules were omitted because they are not applicable, are not required, or the required information is shown in the Consolidated Financial Statements or Notes thereto.
- (3) Exhibits:

Exhibits marked with an asterisk (*) are incorporated by reference to documents previously filed by the Company with the SEC, as indicated. In accordance with Regulation S-T, the XBRL-related information marked with a double asterisk (**) in Exhibit No. 101 to this Annual Report on Form 10-K are deemed "furnished" (and not "filed"). All other documents are filed with this report. Exhibits marked with a tilde (~) are management contracts, compensatory plan contracts or arrangements filed pursuant to Item 601(b)(10)(iii)(A) of Regulation S-K.

Exhibit Number

Description

- 2.1 * Separation and Distribution Agreement by and between Belo Corp. and A. H. Belo Corporation dated as of February 8, 2008 (Exhibit 2.1 to the Company's Current Report on Form 8-K filed with the Securities and Exchange Commission on February 12, 2008 (Securities and Exchange Commission File No. 001-33741) (the "February 12, 2008 Form 8-K"))
- 3.1 * Amended and Restated Certificate of Incorporation of the Company (Exhibit 3.1 to Amendment No. 3 to the Company's Form 10 dated January 18, 2008 (Securities and Exchange Commission File No. 001-33741) (the "Third Amendment to Form 10"))
- * Certificate of Designations of Series A Junior Participating Preferred Stock of the Company dated January 11, 2008 (Exhibit 3.2 to Post-Effective Amendment No. 1 to Form 10 dated January 31, 2008 (Securities and Exchange Commission File No. 001-33741))
- 3.3 * Amended and Restated Bylaws of the Company, effective January 11, 2008 (Exhibit 3.3 to the Third Amendment to Form 10)
- 4.1 * Certain rights of the holders of the Company's Common Stock are set forth in Exhibits 3.1-3.3 above
- 4.2 * Specimen Form of Certificate representing shares of the Company's Series A Common Stock (Exhibit 4.2 to the Third Amendment to Form 10)
- 4.3 * Specimen Form of Certificate representing shares of the Company's Series B Common Stock (Exhibit 4.3 to the Third Amendment to Form 10)
- 4.4 * Rights Agreement dated as of January 11, 2008 between the Company and Mellon Investor Services LLC (Exhibit 4.4 to the Third Amendment to Form 10)
- 10.1 * Financing agreements:
 - * Amended and Restated Credit Agreement dated as of January 30, 2009 (Exhibit 10.1 to the Company's Current Report on Form 8-K filed with the Securities and Exchange Commission on February 2, 2009 (Securities and Exchange Commission File No. 001-33741) (the "February 2, 2009 Form 8-K"))
 - (2) * Amended and Restated Pledge and Security Agreement dated as of January 30, 2009 (Exhibit 10.2 to the February 2, 2009 Form 8-K)
 - (a) * First Amendment to Amended and Restated Security Agreement dated as of May 2, 2011 (Exhibit 10.1(9) to the Company's Quarterly Report on Form 10-Q filed with the Securities and Exchange Commission on May 4, 2011 (Securities and Exchange Commission File No. 001-33741))
 - * First Amendment to the Amended and Restated Credit Agreement dated as of August 18, 2009 (Exhibit 10.1 (5) to the Company's Quarterly Report on Form 10-Q filed with the Securities and Exchange Commission on November 13, 2009 (Securities and Exchange Commission File No. 001- 33741))
 - (4) * Second Amendment to the Amended and Restated Credit Agreement dated as of December 3, 2009 (Exhibit 10.1 to the Company's Current Report on Form 8-K filed with the Securities and Exchange Commission on December 4, 2009 (Securities and Exchange Commission File No. 001-33741))
 - * Fourth Amendment to the Amended and Restated Credit Agreement dated as of March 10, 2011 (Exhibit 10.1 (8) to the Company's Annual Report on Form 10-K filed with the Securities and Exchange Commission on March 11, 2011 (Securities and Exchange Commission File No. 001-33741))
 - * Fifth Amendment to the Amended and Restarted Credit Agreement and First Amendment to Amended and Restated Security Agreement dated as of May 2, 2011 (Exhibit 10.1(9) to the Company's Quarterly Report on Form 10-Q filed with the Securities and Exchange Commission on May 4, 2011 (Securities and Exchange Commission File No. 001-33741))
 - (7) * Third Amendment to the Amended and Restated Credit Agreement dated as of August 18, 2010 (Exhibit 10.1 (7) to the Company's Quarterly Report on Form 10-Q filed with the Securities and Exchange Commission on November 3, 2010 (Securities and Exchange Commission File No. 001-33741))

Exhibit Number

Description

- 10.2 * Compensatory plans and arrangements:
 - ~(1) * A. H. Belo Corporation Savings Plan (Exhibit 10.4 to the February 12, 2008 Form 8-K)
 - (a) First Amendment to the A. H. Belo Savings Plan dated September 23, 2008 (Exhibit 10.2(1)(A) to the Company's Quarterly Report on Form 10-Q filed with the Securities and Exchange Commission on November 14, 2008 (Securities and Exchange Commission File No. 001-33741))
 - * (b) Second Amendment to the A. H. Belo Savings Plan effective March 27, 2009 (Exhibit 10.1 to the Company's Current Report on Form 8-K filed with the Securities and Exchange Commission on April 2, 2009 (Securities and Exchange Commission File No. 001-33741) (the "April 2, 2009 Form 8-K"))
 - * (c) Third Amendment to the A. H. Belo Savings Plan effective March 31, 2009 (Exhibit 10.2 to the April 2, 2009 Form 8-K)
 - * (d) Fourth Amendment to the A. H. Belo Savings Plan dated September 10, 2009, (Exhibit 10.1 to the Company's Current Report on Form 8-K filed with the Securities and Exchange Commission on September 10, 2009 (Securities and Exchange Commission File No. 001-33741))
 - ~(2) * A. H. Belo Corporation 2008 Incentive Compensation Plan (Exhibit 10.5 to the February 12, 2008 Form 8-K)
 - * (a) First Amendment to A. H. Belo 2008 Incentive Compensation Plan effective July 23, 2008 (Exhibit 10.2 (2)(A) to the Company's Quarterly Report on Form 10-Q filed with the Securities and Exchange Commission on August 14, 2008 (Securities and Exchange Commission File No. 001-33741))
 - * (b) Form of A. H. Belo 2008 Incentive Compensation Plan Non-Employee Director Evidence of Grant (for Non-Employee Director Awards) (Exhibit 10.2.2(b) to the Company's Quarterly Report on Form 10-Q filed with the Securities and Exchange Commission on May 13, 2010 (Securities and Exchange Commission File No. 001-33741) (the "1st Quarter 2010 Form 10-Q"))
 - * (c) Form of A. H. Belo 2008 Incentive Compensation Plan Evidence of Grant (for Employee Awards) (Exhibit 10.2.2(c) to the 1st Quarter 2010 Form 10-Q)
 - * (d) Form of A. H. Belo 2008 Incentive Compensation Plan Evidence of Grant (Exhibit 10.1 to A. H. Belo Corporation's Current Report on Form 8-K filed with the Securities and Exchange Commission on March 12, 2012 (Securities and Exchange Commission File No. 001-33741))
 - * (e) Form of A. H. Belo Cash Long-Term Incentive Evidence of Grant (Exhibit 10.2 to A. H. Belo Corporation's Current Report on Form 8-K filed with the Securities and Exchange Commission on March 12, 2012 (Securities and Exchange Commission File No. 001-33741))
 - ~(3) * A. H. Belo Pension Transition Supplement Restoration Plan effective January 1, 2008 (Exhibit 10.6 to the February 12, 2008 Form 8-K)
 - * (a) First Amendment to the A. H. Belo Pension Transition Supplement Restoration Plan dated March 31, 2009 (Exhibit 10.4 to the April 2, 2009 Form 8-K)
 - ~(4) * A. H. Belo Corporation Change In Control Severance Plan (Exhibit 10.7 to the February 12, 2008 Form 8-K)
 - * (a) Amendment to the A. H. Belo Change in Control Severance Plan dated March 31, 2009 (Exhibit 10.3 to the April 2, 2009 Form 8-K)
 - ~(5) * John C. McKeon Retention and Relocation Agreement effective September 22, 2010 (Exhibit 10.2(5) to the Company's Annual Report on Form 10-K filed with the Securities and Exchange Commission on March 11, 2011 (Securities and Exchange Commission File No. 001-33741))
 - ~(6) * John C. McKeon Severance Agreement and General Release effective January 3, 2012 (Exhibit 10.1 to A. H. Belo Corporation's Current Report on Form 8-K filed with the Securities and Exchange Commission on January 19. 2012 (Securities and Exchange Commission File No. 001-33741))

Exhibit Number	Desc	ription	
10.3	Agr	eements	relating to the Distribution of A. H. Belo:
	(1)	*	Tax Matters Agreement by and between Belo Corp. and A. H. Belo Corporation dated as of February 8, 2008 (Exhibit 10.1 to the February 12, 2008 Form 8-K)
		* (a)	First Amendment to Tax Matters Agreement by and between Belo Corp. and A. H. Belo Corporation dated September 14, 2009 (Exhibit 10.1 to the Company's Current Report on Form 8-K filed with the Securities and Exchange Commission on September 15, 2009 (Securities and Exchange Commission file No. 00-00371))
	(2)	*	Employee Matters Agreement by and between Belo Corp. and A. H. Belo Corporation dated as of February 8, 2008 (Exhibit 10.2 to the February 12, 2008 Form 8-K)
		* (a)	Amendment to Employee Matters Agreement as set forth in the Pension Plan Transfer Agreement dated as of October 6, 2010 (Exhibit 10.1 to the Company's Report on Form 8-K filed with the Securities and Exchange Commission on October 8, 2010 (Securities and Exchange Commission File No. 001-33741))) (the "October 8, 2010 Form 8-K"))
	(3)	*	Services Agreement by and between Belo Corp. and A. H. Belo Corporation dated as of February 8, 2008 (Exhibit 10.3 to the February 12, 2008 Form 8-K)
	(4)	*	Separation and Distribution Agreement by and between Belo Corp. and A. H. Belo Corporation dated as of February 8, 2008 (See Exhibit 2.1 to the February 12, 2008 Form 8-K)
	(5)	*	Pension Plan Transfer Agreement by and between Belo Corp. and A. H. Belo Corporation dated as of October 6, 2010 (Exhibit 10.1 to A. H. Belo Corporation's Report on Form 8-K filed with the Securities and Exchange Commission (October 8, 2010 Form 8-K))
	(6)	*	Agreement among the Company, Belo Corp., and The Pension Benefit Guaranty Corporation, effective March 9, 2011 (Exhibit 10.3(6) to the Company's Annual Report on Form 10-K filed with the Securities and Exchange Commission on March 11, 2011 (Securities and Exchange Commission File No. 001-33741))
12			Computation of Ratio of Earnings to Fixed Charges
21			Subsidiaries of the Company
23.1			Consent of KPMG LLP
23.2			Consent of PricewaterhouseCoopers LLP
24			Power of Attorney (set forth on the signature page(s) hereof)
31.1			Certification of Chief Executive Officer pursuant to Section 302 of the Sarbanes-Oxley Act of 2002
31.2			Certification of Chief Financial Officer pursuant to Section 302 of the Sarbanes-Oxley Act of 2002
32			Certifications of Chief Executive Officer and Chief Financial Officer pursuant to 18 U.S.C. Section 1350, as adopted pursuant to Section 906 of the Sarbanes-Oxley Act of 2002
99			Classified Ventures, LLC financial statements
101.INS		**	XBRL Instance Document
101.SCF	ł	**	XBRL Taxonomy Extension Schema
101.CAI	L	**	XBRL Taxonomy Extension Calculation Linkbase Document
101.DEF	7	**	XBRL Taxonomy Extension Definition Linkbase Document
101.LAF	3	**	XBRL Taxonomy Extension Label Linkbase Document
101.PRE	E	**	XBRL Taxonomy Extension Presentation Linkbase Document

SIGNATURES

Pursuant to the requirements of Section 13 or 15(d) of the Securities Exchange Act of 1934, the Company has duly caused this report to be signed on its behalf by the undersigned, thereunto duly authorized.

A. H. BELO CORPORATION

By: /s/ Robert W. Decherd

Robert W. Decherd

Chairman of the Board, President and Chief

Executive Officer

Dated: March 7, 2013

POWER OF ATTORNEY

The undersigned hereby constitute and appoint Robert W. Decherd, Alison K. Engel, and Daniel J. Blizzard, and each of them and their substitutes, our true and lawful attorneys-in-fact with full power to execute in our name and behalf in the capacities indicated below any and all amendments to this report and to file the same, with all exhibits thereto and other documents in connection therewith, with the Securities and Exchange Commission, and hereby ratify and confirm all that such attorneys-in-fact, or any of them, or their substitutes shall lawfully do or cause to be done by virtue thereof.

Pursuant to the requirements of the Securities Exchange Act of 1934, this report has been signed below by the following persons on behalf of the Company and in the capacities and on the dates indicated:

Signature	Title	Date
/s/ Robert W. Decherd	Chairman of the Board, President and	March 7, 2013
Robert W. Decherd	Chief Executive Officer	
/s/ John A. Beckert	Director	March 7, 2013
John A. Beckert		
/s/ Louis E. Caldera	Director	March 7, 2013
Louis E. Caldera		
/s/ Dealey D. Herndon	Director	March 7, 2013
Dealey D. Herndon		
/s/ Ronald D. McCray	Director	March 7, 2013
Ronald D. McCray		
/s/ Tyree B. Miller	Director	March 7, 2013
Tyree B. Miller		
/s/ Nicole G. Small	Director	March 7, 2013
Nicole G. Small		
/s/ Alison K. Engel	Senior Vice President/	March 7, 2013
Alison K. Engel	Chief Financial Officer (Principal Financial Officer)	
/s/ Michael N. Lavey	Vice President/	March 7, 2013
Michael N. Lavey	Controller (Principal Accounting Officer)	



KPMG LLP Suite 3100 717 North Harwood Street Dallas, TX 75201-6585

Report of Independent Registered Public Accounting Firm

The Board of Directors and Shareholders A. H. Belo Corporation:

We have audited the accompanying consolidated balance sheets of A. H. Belo Corporation and subsidiaries (the "Company") as of December 31, 2012 and 2011, and the related consolidated statements of operations, comprehensive loss, shareholders' equity, and cash flows for each of the years in the three-year period ended December 31, 2012. We also have audited A. H. Belo Corporation's internal control over financial reporting as of December 31, 2012, based on criteria established in *Internal Control - Integrated Framework* issued by the Committee of Sponsoring Organizations of the Treadway Commission ("COSO"). A. H. Belo Corporation's management is responsible for these consolidated financial statements, for maintaining effective internal control over financial reporting, and for its assessment of the effectiveness of internal control over financial reporting, included in the accompanying Management's Report on Internal Control Over Financial Reporting. Our responsibility is to express an opinion on these consolidated financial statements and an opinion on the Company's internal control over financial reporting based on our audits.

We conducted our audits in accordance with the standards of the Public Company Accounting Oversight Board (United States). Those standards require that we plan and perform the audits to obtain reasonable assurance about whether the financial statements are free of material misstatement and whether effective internal control over financial reporting was maintained in all material respects. Our audits of the consolidated financial statements included examining, on a test basis, evidence supporting the amounts and disclosures in the financial statements, assessing the accounting principles used and significant estimates made by management, and evaluating the overall financial statement presentation. Our audit of internal control over financial reporting included obtaining an understanding of internal control over financial reporting, assessing the risk that a material weakness exists, and testing and evaluating the design and operating effectiveness of internal control based on the assessed risk. Our audits also included performing such other procedures as we considered necessary in the circumstances. We believe that our audits provide a reasonable basis for our opinions.

A company's internal control over financial reporting is a process designed to provide reasonable assurance regarding the reliability of financial reporting and the preparation of financial statements for external purposes in accordance with generally accepted accounting principles. A company's internal control over financial reporting includes those policies and procedures that (1) pertain to the maintenance of records that, in reasonable detail, accurately and fairly reflect the transactions and dispositions of the assets of the company; (2) provide reasonable assurance that transactions are recorded as necessary to permit preparation of financial statements in accordance with generally accepted accounting principles, and that receipts and expenditures of the company are being made only in accordance with authorizations of management and directors of the company; and (3) provide reasonable assurance regarding prevention or timely detection of unauthorized acquisition, use, or disposition of the company's assets that could have a material effect on the financial statements.

Because of its inherent limitations, internal control over financial reporting may not prevent or detect misstatements. Also, projections of any evaluation of effectiveness to future periods are subject to the risk that controls may become inadequate because of changes in conditions, or that the degree of compliance with the policies or procedures may deteriorate.

In our opinion, the consolidated financial statements referred to above present fairly, in all material respects, the financial position of A. H. Belo Corporation and subsidiaries as of December 31, 2012 and 2011, and the results of its operations and its cash flows for each of the years in the three-year period ended December 31, 2012, in conformity with U.S. generally accepted accounting principles. Also in our opinion, A. H. Belo Corporation maintained, in all material respects, effective internal control over financial reporting as of December 31, 2012, based on criteria established in *Internal Control - Integrated Framework* issued by the Committee of Sponsoring Organizations of the Treadway Commission.



Dallas, Texas March 7, 2013

A. H. Belo Corporation and Subsidiaries Consolidated Statements of Operations

			De	ecember 31,		
In thousands, except share and per share amounts		2012	_	2011	_	2010
Net Operating Revenues	¢.	250 222	d.	202 (21	d)	210 200
Advertising and marketing services	\$	258,223	\$	282,621	\$	310,309
Circulation		136,506		139,892		141,091
Printing and distribution		45,317	_	38,990	_	35,908
Total net operating revenues		440,046		461,503		487,308
Operating Costs and Expenses		1 0-0		105 500		• • • • • • • •
Salaries, wages and employee benefits		177,070		187,738		212,998
Other production, distribution and operating costs		167,132		174,942		183,017
Newsprint, ink and other supplies		61,315		60,081		55,472
Depreciation		27,478		30,427		32,902
Amortization		5,239		5,239		5,238
Asset impairments		2,444		6,500		3,404
Pension plan withdrawal				1,988		132,346
Total operating costs and expenses		440,678		466,915		625,377
Net loss from operations		(632)		(5,412)		(138,069)
Other Income (Expense), Net						
Other income, net		3,413		159		7,067
Interest expense		(630)		(669)		(808)
Total other income (expense), net		2,783		(510)		6,259
Income (Loss) Before Income Taxes		2,151		(5,922)		(131,810)
Income tax expense (benefit)		1,732		5,011		(7,575)
Net Income (Loss)		419		(10,933)		(124,235)
Net loss attributable to noncontrolling interests		(107)		_		_
Net Income (Loss) Attributable to A. H. Belo Corporation	\$	526	\$	(10,933)	\$	(124,235)
	_					
Per Share Basis						
Net income (loss) attributable to A. H. Belo Corporation						
Basic	\$	0.01	\$	(0.51)	\$	(5.92)
Diluted	\$	0.01	\$	(0.51)	\$	(5.92)
Weighted average shares outstanding						
Basic	2	1,947,981	2	1,495,814	20	0,992,424
Diluted		2,065,856		1,495,814		0,992,424
Dirawu		2,000,000	=	1,175,017		,,,,, <u>,,,,,,,,,,,,,,,,,,,,,,,,,,,,,,,,</u>

A. H. Belo Corporation and Subsidiaries Consolidated Statements of Comprehensive Loss

			De	cember 31,	
In thousands		2012		2011	2010
Net income (loss)	\$	419	\$	(10,933)	\$ (124,235)
Other comprehensive income (loss), net of tax:					
Actuarial gains (losses):					
Defined benefit pension plans		(10,613)		(65,019)	_
Other post-retirement benefit plans		118		30	(169)
Amortization of actuarial gains (losses):					
Defined benefit pension plans		700		_	_
Other post-retirement benefit plans		(668)		(649)	(626)
Total other comprehensive loss		(10,463)		(65,638)	(795)
Comprehensive loss	'	(10,044)		(76,571)	(125,030)
Comprehensive loss attributable to noncontrolling interests		(107)			_
Total comprehensive loss attributable to A. H. Belo Corporation	\$	(9,937)	\$	(76,571)	\$ (125,030)

A. H. Belo Corporation and Subsidiaries Consolidated Balance Sheets

	December 31,		r 31,		
In thousands, except share amounts		2012	2011		
Assets					
Current assets:					
Cash and cash equivalents	\$	34,094 \$	57,440		
Accounts receivable (net of allowance of \$2,759 and \$2,921 at December 31, 2012 and 2011, respectively)		46,964	50,533		
Inventories		9,393	9,918		
Deferred income taxes, net		1,496	1,380		
Assets held for sale		—	2,396		
Prepaids and other current assets		7,190	6,531		
Total current assets		99,137	128,198		
Property, plant and equipment at cost:					
Land		37,481	36,602		
Buildings and improvements		193,782	192,810		
Publishing equipment	Ž	261,519	276,792		
Other		126,127	131,874		
Construction in process		3,294	2,005		
Total property, plant and equipment		622,203	640,083		
Less accumulated depreciation	(4	477,594)	(476,665)		
Property, plant and equipment, net		144,609	163,418		
Intangible assets, net		11,711	16,950		
Goodwill		24,582	24,582		
Investments		6,826	6,112		
Deferred income taxes, net		1,113	1,452		
Other assets		3,961	4,376		
Total assets	\$	291,939 \$			
Liabilities and Shareholders' Equity		=	<u> </u>		
Current liabilities:					
Accounts payable	\$	15,178 \$	18,062		
Accrued compensation and benefits	•	19,343	18,007		
Other accrued expenses		6,669	12,160		
Advance subscription payments		20,708	22,491		
Total current liabilities		61,898	70,720		
Long-term pension liabilities		122,821	145,980		
Other post-employment benefits		2,919	3,115		
Other liabilities		2,241	3,794		
Shareholders' equity:		2,2 11	5,771		
Preferred stock, \$.01 par value; Authorized 2,000,000 shares; none issued		_	_		
Common stock, \$.01 par value; Authorized 125,000,000 shares					
Series A: issued 19,651,830 and 19,182,236 shares at December 31, 2012 and 2011, respectively		197	192		
Series B: issued 2,401,556 and 2,398,017 shares at December 31, 2012 and 2011, respectively		24	24		
Treasury stock, Series A, at cost; 74,130 shares held at December 31, 2012		(350)	_		
Additional paid-in capital	4	495,528	493,773		
Accumulated other comprehensive loss		(73,532)	(63,069)		
Accumulated deficit		319,862)	(309,441)		
Total shareholders' equity attributable to A. H. Belo Corporation		102,005	121,479		
Noncontrolling interests		55			
Total shareholders' equity		102,060	121,479		
Total liabilities and shareholders' equity		291,939 \$			
	Ψ	Ψ,,,,,,,,	2.2,000		

A. H. Belo Corporation and Subsidiaries Consolidated Statements of Shareholders' Equity

						т	C41				
	Co	mmon Stock				Treasur	y Stock	Accumulated			
In thousands, except share amounts	Shares Series A	Shares Series B	Amount		dditional Paid-in Capital	Shares Series A	Amount	Other Comprehensive Income (Loss)	Accumulated Deficit	Noncontrolling Interests	Total
Balance at December 31, 2009	18,248,970	2,507,590	\$ 207	\$	488,241		\$ —	\$ 3,364	\$ (170,215)	\$ —	\$ 321,597
Net loss	_	_	_		_	_	_	_	(124,235)	_	(124,235)
Other comprehensive loss	_	_	_		_	_	_	(795)	_	_	(795)
Issuance of shares for restricted stock units	79,137	_	1		(1)	_	_	_	_	_	_
Issuance of shares for stock option exercises	360,963	92,290	4		1,362	_	_	_	_	_	1,366
Share-based compensation	_	_	_		1,940	_	_	_	_	_	1,940
Conversion of Series B to Series A	207,806	(207,806)									
Balance at December 31, 2010	18,896,876	2,392,074	212		491,542	_	_	2,569	(294,450)	_	199,873
Net loss	_	_	_		_	_	_	_	(10,933)	_	(10,933)
Other comprehensive loss	_	_	_		_	_	_	(65,638)	_	_	(65,638)
Issuance of shares for restricted stock units	244,803	_	3		(3)	_	_	_	_	_	_
Issuance of shares for stock option exercises	10,500	36,000	1		95	_	_	_	_	_	96
Income tax on options	_	_	_		(52)	_	_	_	_	_	(52)
Share-based compensation	_	_	_		2,191	_	_	_	_	_	2,191
Conversion of Series B to Series A	30,057	(30,057)	_		_	_	_	_	_	_	_
Dividends									(4,058)		(4,058)
Balance at December 31, 2011	19,182,236	2,398,017	216		493,773	_	_	(63,069)	(309,441)	_	121,479
Net income (loss)	_	_	_		_	_	_	_	526	(107)	419
Other comprehensive loss	_	_	_		_	_	_	(10,463)	_	_	(10,463)
Capital contributions of noncontrolling interests	_	_	_		_	_	_	_	_	162	162
Treasury stock purchases	_	_	_		_	(74,130)	(350)	_	_	_	(350)
Issuance of shares for restricted stock units	319,807	_	3		(3)	_	_	_	_	_	_
Issuance of shares for stock option exercises	136,826	16,500	2		298	_	_	_	_	_	300
Income tax on options	_	_	_		173	_	_	_	_	_	173
Share-based compensation	_	_	_		1,287	_	_	_	_	_	1,287
Conversion of Series B to Series A	12,961	(12,961)	_		_	_	_	_	_	_	
Dividends				_					(10,947)	—	(10,947)
Balance at December 31, 2012	19,651,830	2,401,556	\$ 221	\$	495,528	(74,130)	\$ (350)	\$ (73,532)	\$ (319,862)	\$ 55	\$ 102,060

A. H. Belo Corporation and Subsidiaries Consolidated Statements of Cash Flows

			ecember 31,	
n thousands	2012		2011	2010
Operating Activities				
Net income (loss)	\$ 419	\$	(10,933)	\$ (124,23)
Adjustments to reconcile net income (loss) to net cash provided by (used for) operations:				
Depreciation and amortization	32,717		35,666	38,14
Share-based compensation	1,287		2,191	1,94
Amortization of actuarial (gains) losses	32		(649)	(62
Loss (gain) on disposal of fixed assets	(384)	347	(6,40
Deferred income taxes	396		638	(8,39)
Provision for uncertain tax positions	_		37	35
Gain on recovery of investment	(144)	(729)	_
Pension plan withdrawal	_		1,988	132,34
Asset impairment	2,444		6,500	3,40
Equity method investment earnings (in excess of) less than dividends received	(201)	396	2,20
Loss on investment related activity, net	_		2,634	_
Spare parts inventory write-down	_		1,785	_
Net change in assets acquired and held for sale	2,396		(2,396)	_
Net changes in operating assets and liabilities:	,		(, ,	
Accounts receivable	3,569		6,300	9,73
Funds held by Belo Corp. for future pension contributions			3,410	8,56
Inventories	525		943	(2,18
Prepaids and other current assets	(659		626	(39
Other assets	415		1,735	97
Accounts payable	(2,884		(11,097)	9,96
Accrued compensation and benefits	(2,004		(54)	7,58
Pension liabilities	(33,772		(53,374)	7,50
Other accrued expenses	(5,262		1,044	(7,78
Advance subscription payments	(1,783		(566)	(3,65
Other post-employment benefits	(78		(1,602)	(30
Net cash (used for) provided by operations	(1,184		(15,160)	61,22
(nvesting Activities	(1,104	<u> </u>	(13,100)	01,22
-	(11 222	`	(0, (57)	(10.50
Capital expenditures, net	(11,322		(8,657)	(10,59
Proceeds on the recovery of an impaired investment	144		729	-
Proceeds from sale of fixed assets	628		1,100	9,76
Purchase of investments	(742)	(2,959)	_
Investment distribution proceeds	_		59	-
Other, net				3
Net cash used for investing activities	(11,292	<u> </u>	(9,728)	(80
Financing Activities				
Dividends paid	(10,947)	(4,058)	_
Proceeds from exercise of stock options	300		95	1,36
Purchase of treasury shares	(350)	_	-
Capital contributions of noncontrolling interests	127		_	-
Net cash (used for) provided by financing activities	(10,870)	(3,963)	1,36
Net (decrease) increase in cash and cash equivalents	(23,346)	(28,851)	61,78
Cash and cash equivalents at beginning of period	57,440		86,291	24,50
Cash and cash equivalents at end of period	\$ 34,094	\$	57,440	\$ 86,29
Supplemental Disclosures		÷		,
Interest paid	\$ 321	\$	250	\$ 32
·				
Income tax paid, net of refunds	\$ 1,489	\$	415	\$ 2,30
Noncash investing activities:	·			· <u> </u>
Fixed assets and investments received from Belo Investment, LLC			11,191	

A. H. Belo Corporation and Subsidiaries Notes to Consolidated Financial Statements

Note 1: Significant Accounting Policies and Recently Issued Accounting Standards

Description of Business. A. H. Belo Corporation ("A. H. Belo" or the "Company"), headquartered in Dallas, Texas, is a distinguished newspaper publishing and local news and information company that owns and operates four daily newspapers and related websites. A. H. Belo publishes *The Dallas Morning News (www.dallasnews.com)*, Texas' leading newspaper and winner of nine Pulitzer Prizes; *The Providence Journal (www.providencejournal.com)*, the oldest continuously-published daily newspaper in the United States and winner of four Pulitzer Prizes; *The Press-Enterprise (www.pe.com)*, serving Southern California's Inland Empire region and winner of one Pulitzer Prize; and the *Denton Record-Chronicle (www.dentonrc.com)*, a daily newspaper operating in Denton, Texas, approximately 40 miles north of Dallas. The Company publishes various specialty publications targeting niche audiences, and its investments include Classified Ventures, LLC ("Classified Ventures"), owner of *cars.com*, and Wanderful Media, LLC, owner of Find n Save®. A. H. Belo offers digital marketing solutions through 508 Digital and Your Speakeasy, LLC, and also owns and operates commercial printing, distribution and direct mail service businesses. In February 2008, the Company's former parent, Belo Corp. ("Belo") separated its publishing operations in a spin-off transaction (the "Distribution") and A. H. Belo became an independent registrant listed on the New York Stock Exchange (NYSE trading symbol: AHC).

Basis of Presentation. The Consolidated Financial Statements include the accounts of A. H. Belo and its subsidiaries. The Company follows the guidance set by the Financial Accounting Standards Board ("FASB") or other authoritative accounting standards-setting bodies. Under Accounting Standards Codification ("ASC") 810 – Consolidation, the Company determines whether subsidiaries, joint ventures, partnerships, and other arrangements should be consolidated. Transactions between the entities comprising the Company are eliminated and noncontrolling interests in less than wholly-owned subsidiaries are recorded in the Consolidated Financial Statements. All dollar amounts are in thousands, except per share amounts, unless the context requires otherwise.

In 2012, the Company adopted Accounting Standards Update ("ASU") No. 2011-05 – Comprehensive Income (Topic 220); Presentation of Comprehensive Income and the Consolidated Financial Statements now include Consolidated Statements of Comprehensive Income or Loss for all periods presented. The Company also adopted ASU 2013-02 – Comprehensive Income (Topic 220) Reporting of Amounts Reclassified Out of Accumulated Other Comprehensive Income, and the notes herein now reference the account on the Consolidated Statements of Operations for amounts reclassified from accumulated comprehensive income or loss to net income.

Cash and Cash Equivalents. The Company considers all highly liquid instruments purchased with a remaining maturity of three months or less to be cash equivalents.

Accounts Receivable. Accounts receivable are net of a valuation reserve that represents an estimate of amounts considered uncollectible. The Company estimates the allowance for doubtful accounts based on historical write-off experience and the Company's knowledge of the customers' ability to pay amounts due. The Company's policy is to write-off accounts after all collection efforts fail; generally, amounts past due by more than one year are written-off. Expense for such uncollectible amounts is included in other production, distribution, and operating costs. Bad debt expense for 2012, 2011 and 2010 was \$2,367, \$2,399 and \$2,311, respectively. Write-offs, net of recoveries and other adjustments for 2012, 2011 and 2010 were \$2,529, \$3,331 and \$4,963, respectively.

Risk Concentration. Financial instruments subject to potential concentration of credit risk include cash equivalents and accounts receivable. The Company invests available cash balances in an overnight deposit fund holding commercial paper of a single issuer. The issuer's commercial paper is graded A1 by Moody's and overnight holdings in the fund were \$23,484 as of December 31, 2012.

A significant portion of the Company's customer base is concentrated within the local geographical area of each newspaper. The Company generally extends credit to customers, and the ultimate collection of accounts receivable could be affected by the national and local economy. Management continually performs credit evaluations of its customers and may require cash in advance or other special arrangements from certain customers. The Company maintains an allowance for losses based upon the collectibility of accounts receivable. Management does not believe significant credit risk exists that could have a material adverse effect on the Company's consolidated financial condition, liquidity or results of operations.

Inventories. Inventories, consisting primarily of newsprint, ink and other supplies used in printing newspapers, are recorded at average cost. The Company reviews its inventories for obsolescence and records an expense for any items that no longer have future value.

Assets Held for Sale. Assets held for sale include fixed assets being actively marketed for which a sale is considered probable within the next 12 months. These assets are recorded at the lower of their fair value less costs to sell or their carrying value at the time they are classified as assets held for sale.

Property, Plant and Equipment. The Company records property, plant and equipment at cost or its fair value if acquired through a business acquisition or non-monetary exchange. Depreciable assets are reviewed to ensure the remaining useful life of the assets continue to be appropriate and the Company records any resulting adjustments to depreciation expense on a prospective basis. Depreciation of property, plant and equipment is recorded on a straight-line basis over the estimated useful lives of the assets as follows:

	Estimated Useful Lives
Buildings and improvements	5 - 30 years
Newspaper publishing equipment	3 - 20 years
Other	3 - 10 years

Goodwill. The Company records goodwill at the reporting unit level based on the excess fair value of prior business acquisitions over the fair value of the assets and liabilities acquired. Reporting units of the Company are based on its internal reporting structure and represent a reporting level below an operating segment. For those reporting units which record goodwill, the Company tests for impairment by estimating the fair value of the reporting unit compared to its carrying value. The Company uses a discounted cash flow model to calculate the fair value of its reporting units. The model includes a number of significant assumptions and estimates regarding future cash flows including discount rates, volumes, prices, capital expenditures and the impact of current market conditions. These estimates could be materially impacted by adverse changes in market conditions. The Company performs the goodwill impairment test as of December 31 each fiscal year or when changes in circumstances indicate an impairment event may have occurred. Impairment charges represent non-cash charges and do not affect the Company's liquidity, cash flows from operating activities or have any effect on future operations. As of December 31, 2012, the Company recorded goodwill at *The Dallas Morning News* reporting unit, for which the fair value substantially exceeded its carrying value.

In September 2011, the FASB issued ASU No. 2011-08 – *Intangibles* – *Goodwill and Other (Topic 350); Testing Goodwill for Impairment,* allowing companies to assess qualitative factors in determining whether it is more likely than not that the fair value of a reporting unit is less than its carrying amount as a basis for determining whether it is necessary to perform the two-step goodwill impairment test described in Topic 350. The adoption of this amendment did not impact the Company's financial condition, results of operations or liquidity.

Long-Lived Assets. The Company evaluates its ability to recover the carrying value of property, plant and equipment, and finite-lived intangible assets, using the lowest level of cash flows associated with the assets, which are grouped based on the Company's intended use of these assets. This evaluation is performed whenever a change in circumstances indicates that the carrying value of the asset groups may not be recoverable from future undiscounted cash flows. If the analysis of future cash flows indicates the carrying value of the long-lived assets cannot be recovered, the assets are adjusted to the lower of its carrying value or fair value.

Investments. The Company owns certain equity securities in companies in which it does not exercise control. For those investments where the Company is able to exercise significant influence over the investee as defined under ASC 323 – *Equity Method and Joint Ventures*, the Company accounts for the investment under the equity method of accounting, recognizing its share of the investee's income or loss as a component of earnings. All other investments are recorded under the cost method and the Company recognizes income or loss upon the receipt of dividends or distributions, or upon liquidation of the investment. Each reporting period, the Company evaluates its ability to recover the carrying value of both equity and cost method investments based upon the financial strength of the investee. If the Company determines the carrying value is not recoverable, the Company will record an impairment charge for the difference between the fair value of the investment and the carrying value.

Self-Insured Risks. A. H. Belo self-insures certain risks for employee medical costs, workers' compensation, general liability and commercial automotive claims. The Company purchases stop-loss insurance and/or high deductible policies with third-party insurance carriers to limit these risks, and third-party administrators are used to process claims. Claims incurred prior to the Distribution are subject to processing under the insurance programs established by Belo, and the Company is allocated its respective share of the total costs. Each period, the Company estimates, utilizing third party experts, the undiscounted liability associated with its uninsured risks based on historical claim patterns, employee demographic data, assets insured, and insurance policy. A. H. Belo's estimate associated with these uninsured liabilities is monitored by management for adequacy based on information currently available. However, actual amounts could vary significantly from such estimates if actual trends, including the severity or frequency of claims and/or medical cost inflation, were to change.

Pension and Other Retirement Obligations. Through December 31, 2010, the Company provided retirement benefits for certain current and former employees through The G. B. Dealey Retirement Pension Plan (the "GBD Pension Plan"), which is sponsored by Belo. The Company accounted for its pension obligations under accounting guidance for multiemployer pension plans under which it recognized as net pension cost the required contribution for each period and recognized as a liability any reimbursement obligation due and unpaid. Effective January 1, 2011, the Company and Belo split the GBD Pension Plan, and the assets and liabilities related to current and former Company employees were transferred into the A. H. Belo Pension Plans, sponsored solely by the Company. See Note 10 – Pension and Other Retirement Plans for details regarding this transaction. Beginning in 2011, the Company followed accounting guidance for single employer defined benefit plans. Plan assets and the projected benefit obligation are measured each December 31, and the Company records as an asset or liability the net funded position of the plans. Certain changes in actuarial valuations related to returns on plan assets and projected benefit obligations are recorded to other comprehensive income (loss) and are amortized to net periodic pension expense over the weighted average remaining life of plan participants, to the extent the cumulative balance in accumulated other comprehensive income (loss) exceeds 10 percent of the greater of the respective plan's (a) projected benefit obligation or (b) the market-related value of the plan's assets. Net periodic pension expense is recognized each period by accruing interest expense on the projected benefit obligation and accruing a return on assets associated with the plan assets. As of the effective date of the A. H. Belo Pension Plans, participation in and accrual of new benefits to participants remained frozen and accordingly, on-going service costs are not a component of net periodic pension expense. From time to time, the Company-sponsored plans may elect to settle pension obligations with certain plan participants through the plans' master trust as part of its de-risking strategies. The Company elected not to recognize the gains or losses associated with settlements of plan obligations to participants if such settlements are less than the interest component of net periodic pension cost for the year. Accordingly, such amounts are included in actuarial gains (losses) in accumulated other comprehensive income (loss).

In 2012, ASU No. 2011-09 – Compensation – Retirement Benefits –Multiemployer Plans (Subtopic 715–80); Disclosures about an Employer's Participation in a Multiemployer Plan became effective, requiring additional disclosures for multiemployer pension plans which would be applied retrospectively for all prior periods presented in the financial statements. The Company determined the disclosures under this amendment were not applicable as the Company was no longer a participant in the GBD Pension Plan at the effective date of this amendment. Further, the Company and Belo had fully settled the division of assets and obligations associated with the GBD Pension Plan in 2011, and no further continuing involvement existed at the required date of the underlying disclosures.

Contingencies. A. H. Belo is involved in certain claims and litigation related to its operations. The Company is required to assess the likelihood of any adverse judgments or outcomes to these matters as well as potential ranges of probable losses. A determination of the amount of reserves required, if any, for these contingencies is made after careful analysis of each individual matter. The required reserves may change in the future due to new developments in each matter or changes in approach, such as a change in settlement strategy in dealing with these matters.

Share-Based Compensation. The Company recognizes the granting of share-based awards at fair value in the financial statements. The fair value of option awards is estimated at the date of grant using the Black-Scholes-Merton pricing model and the fair value of restricted stock unit awards ("RSU") is the closing price of the Company's common stock on the date of grant. Total compensation cost is amortized to earnings over the requisite service period. Upon vesting, RSUs are redeemed with 60 percent in A. H. Belo Series A common stock and 40 percent in cash. The Company records a liability for the portion of the outstanding RSUs to be redeemed in cash, which is adjusted to its fair value each period, based on the closing price of the Company's common stock. Prior to the Distribution, the Company's employees participated in a share-based compensation plan sponsored by Belo. The Company was charged for the stock compensation cost recorded by Belo related to the Company's employees.

Shareholders' Equity. The Company authorized the issuance of shares of Series A and Series B common stock. Series A common stock has one vote per share and Series B common stock has 10 votes per share. Shares of Series B common stock are convertible at any time on a share-for-share basis into shares of Series A common stock, but not vice versa. The Company grants stock option and restricted stock unit awards to employees and directors of the Company. Upon vesting of restricted stock units, shares of Series A common stock are issued. Upon the exercise of stock options, Series A common stock is issued if the holder of the stock options executes a simultaneous exercise and sale. If the holder of the stock option chooses not to sell the shares, they are issued Series B common stock.

The Company's Board of Directors authorized the purchase of the Company's Series A or Series B common stock, for use other than retirement, through open market purchases, privately negotiated transactions or otherwise. Treasury stock is recorded at cost, reducing shareholders' equity. Treasury stock purchased privately through negotiated transactions at other than market prices shall be recorded at cost and the price paid in excess of the market cost shall be accounted for according to its substance. When treasury shares are subsequently sold or reissued, the cost of the treasury shares is reversed and the realized gain or loss on sale or reissue, net of any directly attributable incremental transaction costs and related tax, is recognized as a change in additional paid in capital.

Accumulated other comprehensive income (loss) consists of actuarial gains and losses associated with the A. H. Belo Pension Plans and prior service costs and deferral of gains resulting from negative plan amendments related to other post-employment benefit plans. The cumulative pension-related balance in accumulated other comprehensive income (loss) is amortized to earnings over the weighted average remaining life expectancy of the participants to the extent such balances exceed 10 percent of the greater of the respective plan's (a) projected benefit obligation or (b) the market-related value of the plan's assets.

Revenue Recognition. The Company's principal sources of revenue is the advertising space in published issues of its newspapers and on the Company's websites, the sale of newspapers to distributors and individual subscribers, as well as amounts charged to customers for direct mail, commercial printing, and distribution. Advertising revenue is recorded net of agency commission at the time the advertisements are published in the newspaper and ratably over the period of time the advertisement is placed on the websites. Marketing services revenue is recognized at the time the services are rendered. Proceeds from subscriptions are deferred and included in revenue ratably over the term of the subscriptions. Subscription revenue under buy-sell arrangements with distributors is recorded based on the net amount received from the distributor, whereas subscription revenue under fee-based delivery arrangements with distributors is recorded based on the amount received from the subscriber. Direct mail and commercial printing revenue is recorded when the product is distributed or shipped.

Income Taxes. The Company uses the asset and liability method of accounting for income taxes and recognizes deferred tax assets and liabilities based on the difference between the financial statement and tax basis of assets and liabilities using enacted tax rates. The Company establishes a valuation allowance if it is more likely than not that the deferred tax assets will not be realized. The factors used to assess the likelihood of realization of the deferred tax asset include reversal of future deferred tax liabilities, available tax planning strategies, and future taxable income.

The Company also evaluates any uncertain tax positions and recognizes a liability for the tax benefit associated with an uncertain tax position if it is more likely than not that the tax position will not be sustained on examination by the taxing authorities, based on the technical merits of the position. The tax benefits recognized in the financial statements from such positions are measured based on the largest benefit that has a greater than 50 percent likelihood of being realized upon ultimate settlement. The Company records a liability for uncertain tax positions taken or expected to be taken in a tax return. Any change in judgment related to the expected ultimate resolution of uncertain tax positions is recognized in earnings in the period in which such change occurs. Interest and penalties, if any, related to unrecognized tax benefits are recorded in interest expense.

Use of Estimates. Company management makes estimates and assumptions that affect the amounts and disclosures reported in its financial statements and include valuation allowances for doubtful accounts, uncertain tax positions and deferred tax assets, fair value measurements related to assets held for sale, pension plan assets, and equity based compensation, actuarial liabilities related to self-insured risks, pension plan obligations, and assumptions related to impairment and recovery of goodwill and long lived assets. Estimates are based on past experience and other considerations reasonable under the circumstances. Actual results may differ from these estimates.

Segments. The Company's operating segments are defined as its newspapers within a given geographic area. The Company determined that all of its operating segments meet the criteria defined in ASC 280 - *Segment Reporting* allowing it to be aggregated into one reporting segment.

Fair Value Measurements. The Company's financial instruments, including cash, cash equivalents, accounts receivable, interest receivable, accounts payable, and amounts due to customers are carried at cost, which approximates its fair value because of the short-term nature of these instruments.

Note 2: Goodwill and Intangible Assets

At December 31, 2012 and 2011, the Company performed its annual impairment testing related to *The Dallas Morning News* reporting unit, which recorded goodwill of \$24,582. The Company used the discounted cash flow method to determine fair value of this reporting unit, as well as giving consideration to pricing of recent mergers and acquisitions, earnings multiples among industry peers, and recent performance of the Company's stock. The use of discounted cash flows is based on assumptions requiring significant judgment regarding revenue growth rates, margins, discount factors and tax rates. These assumptions and the methods used in determining the reporting unit fair value are reviewed by senior management and are believed to be reasonable and appropriate. The Company determined that the fair value of *The Dallas Morning News* reporting unit substantially exceeded its carrying value, and no impairment was considered necessary. Goodwill associated with *The Providence Journal* and *The Press-Enterprise* was fully impaired in prior years.

The table below sets forth the Company's identifiable intangible assets, consisting of subscriber lists that are subject to amortization. Intangible assets associated with *The Dallas Morning News* were fully amortized in prior years.

	 Total Subscriber Lists	The Providence Journal	The Press- Enterprise
December 31, 2012			
Gross balance	\$ 91,928	\$ 78,698	\$ 13,230
Accumulated amortization	(80,217)	(69,225)	(10,992)
Net balance	\$ 11,711	\$ 9,473	\$ 2,238
December 31, 2011			
Gross balance	\$ 91,928	\$ 78,698	\$ 13,230
Accumulated amortization	 (74,978)	(64,853)	(10,125)
Net balance	\$ 16,950	\$ 13,845	\$ 3,105

Amortization expense for intangible assets for 2012, 2011 and 2010 was \$5,239, \$5,239 and \$5,238, respectively. Amortization expense for 2013, 2014 and 2015 is expected to be \$5,239, \$5,239 and \$1,233, respectively, at which time the intangibles will be fully amortized.

Note 3: Investments

The Company owns investment interests in various entities which are recorded under the equity method or cost method of accounting, or consolidated if the Company holds a controlling financial interest. Under the equity method, the Company records its share of the investee's earnings or losses each period in other income (expense), net, in the Consolidated Statements of Operations. Under the cost method, the Company records earnings or losses when such amounts are realized. The Company evaluates the recoverability of its investments each period. The table below sets forth the Company's investments as of December 31, 2012 and 2011:

	 2012	2011
Equity method investments	\$ 5,706	\$ 5,030
Cost method investments	1,120	1,082
Total investments	\$ 6,826	\$ 6,112

Investments recorded under the equity method of accounting include the following:

Classified Ventures – The Company and Belo jointly own a 6.6 percent interest in Classified Ventures, in which the other owners are Gannett Co., Inc., The McClatchy Company, Tribune Company, and The Washington Post Company. The two principal online businesses Classified Ventures operates are <u>cars.com</u> and <u>apartments.com</u>. The Company included Classified Ventures' consolidated financial statements as of December 31, 2012 as an exhibit to the Company's 2012 Form 10-K, as it represents a significant subsidiary as defined by Securities and Exchange Commission regulations. The Company received dividends of \$2,427 and \$2,231 from Classified Ventures in 2012 and 2011, respectively.

Wanderful Media, LLC ("Wanderful") – The Company owns an 11.9 percent interest in Wanderful, which owns Find n Save®, a digital shopping platform where consumers can find national and local retail goods and services for sale. This platform combines local media participation with advanced search and database technology to allow consumers to view online sales circulars and local advertised offers or search for an item and receive a list of local advertisers and the price and terms offered for the searched item.

During the third quarter of 2012, the Company and a local advertising agency entered into an operating agreement and formed Your Speakeasy, LLC ("Speakeasy"), that targets middle-market business customers and provides turnkey social media account management and content development services. The Company owns a 70 percent interest in Speakeasy and, accordingly, consolidated the company's assets, liabilities and results of operations within its Consolidated Financial Statements as of December 31, 2012.

Concurrent with the Distribution, certain previously acquired real estate properties were transferred to Belo Investment, LLC ("Belo Investment"), in which the Company and Belo each received a 50 percent interest. This transfer allowed the Company and Belo to retain a continuing interest in each of the properties. Through December 31, 2011, the Company accounted for its interest in Belo Investment under the equity method of accounting. On December 31, 2011, Belo Investment transferred four of its real estate properties to a newly formed subsidiary, AHC Dallas Properties, LLC. The Company entered into a nontaxable, non-monetary exchange arrangement with Belo Investment whereby it yielded its interests in Belo Investment in exchange for 100 percent of the holdings in AHC Dallas Properties, LLC and assumed a liability for certain capital repairs to properties retained by Belo Investment. The asset distribution was based on an equitable allocation of the properties using values established by third party independent appraisals. The Company determined that as a result of its continuing interests in these properties, the exchange should be accounted for at the lower of fair value or historical carrying value. Accordingly, \$11,191 of fixed assets and \$90 of other assets received by AHC Dallas Properties, LLC in the exchange were consolidated in the Company's 2011 financial statements and the Company recorded a non-operating loss on its investment in 2011 of \$5,018 in other expense.

Note 4: Changes in Accounting Estimates

In 2012 and 2011, the Company accelerated the depreciation of certain property, plant and equipment that was determined to have a shorter remaining useful life than previously estimated. Accordingly, the Company recorded additional depreciation expense of \$2,251 and \$1,017 in 2012 and 2011, respectively.

In 2011, the Company recorded a \$1,785 write-down of its spare parts inventory based on estimates by management regarding the ability of the Company to use the inventory parts in future periods. The write-down is recorded in other production, distribution, and operating costs.

The Company also revised its estimate of the unfunded projected benefit obligation assumed in connection with the withdrawal from the GBD Pension Plan during the second quarter of 2011 as a result of finalizing demographic data associated with plan participants transferred to the A. H. Belo Pension Plans. This finalization transaction resulted in a charge to earnings of \$1,988 in the second quarter of 2011. See Note 10 – Pension and Other Retirement Plans for the changes in this estimate.

Note 5: Long-term Incentive Plans

On February 8, 2008, A. H. Belo established a long-term incentive plan under which 8,000,000 common shares were authorized for equity based awards. On the date of the Distribution, awards under the plan were granted to holders of Belo stock options and RSUs. Subsequent awards under the plan may be granted to A. H. Belo employees and outside directors in the form of non-qualified stock options, incentive stock options, restricted shares, RSUs, performance shares, performance units or stock appreciation rights. In addition, stock options may be accompanied by stock appreciation rights and limited stock appreciation rights. Rights and limited rights may also be issued without accompanying stock options.

In connection with the Distribution, holders of outstanding Belo stock options received an adjusted Belo stock option for the same number of shares of Belo common stock as previously held but with a reduced exercise price based on the closing price on February 8, 2008. Holders also received one new A. H. Belo stock option for every five Belo stock options held as of the Distribution Date with an exercise price based on the closing share price on February 8, 2008. Following the Distribution, there were 2,497,000 A. H. Belo stock options outstanding at the weighted average exercise price of \$21.09, of which 2,404,000 stock options were vested and exercisable at a weighted average exercise price of \$21.11.

At the time of the Distribution, Belo RSUs were treated as if they were issued and outstanding shares. As a result, the Belo RSUs and the A. H. Belo RSUs taken together, had the same aggregate value (based on the closing prices of the Belo stock and the A. H. Belo stock on the Distribution Date) as the Belo RSUs immediately prior to the Distribution. Each stock option and RSU, of both A. H. Belo and of Belo, otherwise have the same terms as the pre-Distribution awards and all such awards are vested. Following the Distribution, A. H. Belo and Belo recognized compensation expense for any pre-Distribution awards related to their respective employees, regardless of which company ultimately issued the awards.

Stock Options. The non-qualified stock options granted to employees under A. H. Belo's long-term incentive plans become exercisable in cumulative installments over periods of one to three years and expire after 10 years. No options were granted during 2012, 2011 and 2010. The grant date fair value of outstanding stock option awards was estimated using the Black-Scholes-Merton valuation. Volatility was calculated using an analysis of historical stock prices. The expected lives of stock options were determined based on the Company's employees' historical stock option exercise experience, which the Company believed to be the best estimate of future exercise patterns available. The risk-free interest rates were determined using the implied yield currently available for zero-coupon United States Government debt securities with a remaining term equal to the expected life of the stock options. The expected dividend yields were based on the approved annual dividend rate in effect and current market price of the underlying common stock at the time of grant. The exercise price of stock options granted under the A. H. Belo long-term incentive plan equals the closing stock price on the day of grant. Accordingly, no intrinsic value exists on the option on the grant date.

The table below sets forth a summary of stock option activity under the A. H. Belo long-term incentive plan for 2012, 2011 and 2010:

	Number of Options	Weighted- Average Exercise Price
Outstanding at December 31, 2009	3,127,424	\$ 14.20
Exercised	(453,253)	3.02
Canceled	(482,435)	13.01
Outstanding at December 31, 2010	2,191,736	16.77
Exercised	(46,500)	2.05
Canceled	(448,546)	17.49
Outstanding at December 31, 2011	1,696,690	16.99
Exercised	(153,326)	1.97
Canceled	(327,684)	20.64
Outstanding at December 31, 2012	1,215,680	\$ 17.90

The table below summarizes vested and exercisable A. H. Belo stock options outstanding as of December 31, 2012:

Range of E	xercise Prices	Number of Options Outstanding	Weighted- Average Remaining Life (years)	Weighted- Average Exercise Price
\$1.00	- \$6.60	413,838	5.69	\$ 4.56
\$6.61	- \$17.99	2,271	4.15	17.28
\$18.00	- \$22.99	238,308	2.75	20.86
\$23.00	- \$29.00	561,263	1.49	26.48
		1,215,680	3.17	17.90

As of December 31, 2012, the Company's employees and non-employee directors held 738,721 A. H. Belo stock options and the remaining 476,959 stock options are held by Belo employees. During 2011, the Company recognized all remaining compensation expense related to outstanding stock options for its employees.

Restricted Stock Units. Under A. H. Belo's long-term incentive plan, the Company's Board of Directors awards RSUs. The RSUs have service and/or performance conditions and vest over a period of up to three years. Upon vesting, the RSUs will be redeemed with 60 percent in A. H. Belo Series A common stock and 40 percent in cash. As of December 31, 2012, the liability for the portion of the award to be redeemed in cash was \$1,317.

The table below sets forth a summary of RSU activity under the A. H. Belo long-term incentive plan for 2012, 2011 and 2010:

	Total RSUs	Issuance of Common Stock	RSUs Redeemed in Cash	Cash Payments at Closing Price of Stock		Ave	Veighted- erage Price n Date of Grant
Non-vested at December 31, 2009	438,582					\$	10.35
Granted	775,997						6.21
Vested	(132,024)	79,137	52,887	\$	417		17.36
Canceled	(64,103)						9.18
Non-vested at December 31, 2010	1,018,452						6.36
Granted	425,710						7.58
Vested	(408,039)	244,803	163,236	\$	1,242		8.47
Canceled	(33,893)						6.71
Non-vested at December 31, 2011	1,002,230						6.01
Granted	375,686						4.82
Vested	(533,043)	319,807	213,236	\$	1,025		5.22
Canceled	(33,255)						6.13
Non-vested at December 31, 2012	811,618					\$	5.97

The fair value of the RSUs granted is determined using the closing trading price of A. H. Belo's shares on the grant date. As of December 31, 2012, the Company had \$673 of total unrecognized compensation cost related to non-vested RSUs, which is expected to be recognized over a weighted-average period of 1.3 years.

Compensation Expense. A. H. Belo recognizes compensation expense for any awards issued to its employees and directors under its long-term incentive plan. Additionally, compensation expense is recognized for any pre-Distribution awards related to its employees and directors that were issued under Belo's long-term incentive plans. The table below sets forth compensation expense (benefit) related to stock awards, which is recorded on a straight-line basis over the vesting period of the award, for 2012, 2011 and 2010:

				А. Н.	Belo							
		Equity Awards										
	Opti Expe			RSU-Stock Expense		Total		RSU-Cash Expense	Equity Awards	To	Total Expense	
2012	\$		\$	1,287	\$	1,287	\$	784	\$	\$	2,071	
2011		183		2,008		2,191		(87)	131		2,235	
2010		152		1,788		1,940		3,007	207		5,154	

Note 6: Long-term Debt

As of December 31, 2012, the Company operated under an Amended and Restated Credit Agreement dated as of January 2, 2009, by and between the Company and certain of its subsidiaries, as borrowers, JPMorgan Chase Bank, N.A., as administrative agent, and the lenders party thereto (as amended by First through Fifth Amendments dated August 18, 2009, December 3, 2009, August 18, 2010, March 10, 2011, and May 2, 2011, respectively, and together, the "Credit Agreement"). The Credit Agreement, with a maturity date of September 30, 2014, provided a \$25,000 working capital facility that was subject to a borrowing base. Among other matters, the Credit Agreement created an asset-based revolving credit facility secured by the Company's accounts receivable, inventory, and real property and other assets. The Company had not borrowed under the Credit Agreement since 2009 as cash flows from operations were sufficient to meet liquidity requirements. Commitment fees on the unused credit facility accrued at 0.5 percent and at 2.5 percent on outstanding letters of credit.

On January 4, 2013, the Company voluntarily terminated its Credit Agreement to provide greater financial and operating flexibility and to eliminate direct and indirect costs related to the Credit Agreement. All liens and security interests under the Credit Agreement were released and no early termination penalties were incurred by the Company as a result of the termination. Unamortized debt issuance costs of \$401 were recorded to interest expense in the first quarter of 2013, as a result of the termination.

Note 7: Fair Value Measurements

The Company's financial instruments, including cash, cash equivalents, accounts receivable, interest receivable, accounts payable, and amounts due to customers are carried at cost, which approximates their fair value due to the short-term nature of these instruments. The following fair value information is based on a fair value hierarchy that prioritizes the inputs to valuation techniques used to measure fair value. The three levels in the hierarchy used to measure fair value are:

Level I — Unadjusted quoted prices in active markets accessible at the reporting date for identical assets and liabilities.

Level II — Quoted prices for similar assets or liabilities in active markets. Quoted prices for identical or similar assets and liabilities in markets that are not considered active or financial instruments for which all significant inputs are observable, either directly or indirectly.

Level III — Prices or valuations that require inputs that are significant to the valuation and are unobservable.

The table below sets forth the assets by major category that were measured at fair value on a nonrecurring basis during the period, as required by ASC 820 – Fair Value Measurements:

						Fair Value Mea	sure	ments Using		
Description	Carrying Value			Quoted Price in Active Markets for Identical Assets (Level I)		Significant Other Observable Inputs (Level II)		Significant Jnobservable Inputs (Level III)	Total Losses	
December 31, 2012										
Property, plant and equipment	\$	235	\$	_	\$	235	\$	_	\$	(2,444)
December 31, 2011										
Property, plant and equipment		26,444		_		26,444		_		(6,500)
Assets held for sale		2,396		_		2,396		_		(700)
December 31, 2010										
Investments		_		_		_		_		(2,448)

In December 2012, *The Press-Enterprise* ceased printing certain commercial products that were determined to be unprofitable. As a result, various related press assets, with a carrying value of \$2,679, were identified that would no longer be used in operations. The Company intends to sell these assets and recorded an impairment charge of \$2,444 based on the expected net sales proceeds of \$235 estimated from current appraisals.

In the fourth quarter of 2011, the Company realigned certain asset groupings used for purposes of evaluating long-lived assets for impairment to more closely correspond with the Company's operating strategies. Certain real estate properties in California were removed from *The Press-Enterprise's* production assets group based on revised strategies that would better optimize the return on these assets. As a result of the economic decline in the California real estate markets, the estimated recovery values on these real estate assets were less than the recorded carrying value. Accordingly, the Company recorded an impairment charge of \$6,500 to record these assets at their fair value.

In the first quarter of 2011, the Company acquired the personal residence of a Company officer for \$3,096, pursuant to a retention and relocation agreement. In 2011, the Company recorded a loss of \$700 on the residence based on expected net sales proceeds of \$2,396. The residence was sold in the second quarter of 2012 for \$2,410.

In 2010, the Company impaired the carrying value of its investment in Sawbuck Realty Inc., an investment accounted for under the cost method, as the Company did not anticipate any recovery of this investment.

Note 8: Termination and Exit Costs

During 2011, the Company committed to a plan to reduce staffing levels in order to align operating expenses with the Company's strategies. The reduction-in-force affected approximately 250 positions, resulting in termination costs of approximately \$3,052 recorded in salaries, wages, and employee benefits. At December 31, 2011, approximately \$492 of these costs were recorded in other accrued liabilities, which were paid in 2012.

The Company continues to monitor its corporate staffing levels to meet its operating needs and may incur severance expenses that are not part of a formal plan.

In December 2012, *The Press-Enterprise* ceased printing certain commercial products and recorded a \$637 charge to earnings, which included severance and other related expenses to exit these operations. These expenses are expected to be paid in the first quarter of 2013. Additionally, certain related press assets were identified that would no longer be used in operations and an impairment charge of \$2,444 was recorded as described in Note 7 – Fair Value Measurements.

Note 9: Income Taxes

The table below sets forth income tax expense (benefit) for 2012, 2011 and 2010:

		2012		2011	2010
Current					
Federal	\$		\$	2,961	\$ _
State		1,366		1,432	817
Total current		1,366		4,393	817
Deferred					
Federal		108		313	(41,882)
State		406		526	(5,997)
Total deferred		514		839	(47,879)
Valuation allowance		(148)		(221)	39,487
Total income tax expense (benefit)	\$	1,732	\$	5,011	\$ (7,575)
			_		

The table below sets forth income tax expense (benefit) for 2012, 2011 and 2010 computed by applying the applicable United States federal income tax rate and is reconciled to the tax expense (benefit) computed at the effective income tax rate:

	•	2012	2011		2010
Computed expected income tax expense (benefit)		\$ 753	\$ (2,073)	\$	(46,134)
State income tax (net of federal benefit)		1,154	1,668		(3,367)
Federal and state provision to return		_	_		1,704
2006 - 2008 Belo IRS audit adjustment		_	2,961		_
2009 net operating loss carryback - Belo Corp.		_	_		414
Meals and entertainment		243			_
Valuation allowance		(148)	(221)		39,487
Compensation limitation		124	618		_
Equity compensation		(355)	_		_
Belo Investment, LLC asset distribution		_	2,033		_
Other		(39)	25		321
Income tax expense (benefit)		\$ 1,732	\$ 5,011	\$	(7,575)
Effective income tax rate	-	80.5%	(84.6)%		(5.7)%
	-			_	

As of December 31, 2012, the Company's cumulative federal and state taxable net operating losses were \$59,121 and \$36,624, respectively. These net operating losses can be carried forward to offset future taxable income. These losses will begin to expire in the year 2016 if not utilized.

Pursuant to the Tax Matters Agreement between Belo and the Company, the Company incurred a one-time charge of \$2,961 related to a pre-Distribution Internal Revenue Service ("IRS") audit adjustment in 2011. Additionally, in 2010, Belo agreed to carryback certain taxable net operating losses of the Company against previous years' taxable income, resulting in net refunds of \$4,732. Of the \$4,732 refund received in 2010, \$1,183 was retained by Belo and recorded as other expense. In 2009, the taxable net operating loss carryback resulted in an \$11,978 tax refund. As discussed in Note 10 – Pension and Other Retirement Plans, this refund was held by Belo on the Company's behalf and applied towards the Company's obligations to reimburse Belo for a portion of its contributions to the GBD Pension Plan. The realization of the net operating loss carrybacks resulted in reductions to the respective year's valuation allowance.

The table below sets forth the significant components of the Company's deferred tax liabilities and assets:

	Decem	ber 31	<u>', </u>
	 2012		2011
Deferred tax assets			
Deferred compensation and benefits	\$ 4,899	\$	4,889
Expenses deductible for tax purposes in a year different from the year accrued	1,876		3,672
Defined benefit plans	43,920		50,868
Net operating loss	24,778		19,647
Other	4,157		3,577
Total deferred tax assets	79,630		82,653
Valuation allowance for deferred tax assets	(67,589)		(64,996)
Deferred tax assets, net	12,041		17,657
Deferred tax liabilities			
Tax amortization in excess of book amortization	5,887		7,928
Tax depreciation in excess of book depreciation	1,081		4,759
State taxes	2,464		2,138
Total deferred tax liabilities	9,432		14,825
Net deferred tax assets	\$ 2,609	\$	2,832
	 	_	

Deferred taxes are classified as current and long-term deferred assets or liabilities based on the classification of the related assets or liabilities in the Company's Consolidated Balance Sheets as of December 31, 2012 and 2011. Deferred tax assets include \$25,736 and \$22,843 related to net losses recorded in accumulated other comprehensive loss as of December 31, 2012 and 2011, respectively. These deferred tax assets were fully reserved and there was no net effect to tax expense for amounts recorded to other comprehensive loss in 2012, 2011 or 2010. The Company places a threshold for recognition of deferred tax assets based on whether it is more likely than not that these assets will be realized. In making this determination, all positive and negative evidence is considered, including future reversals of existing taxable temporary differences, tax planning strategies, future taxable income and taxable income in prior carryback years.

As a result of certain realization requirements of ASC 718 – *Stock Compensation*, the deferred tax assets and deferred tax liabilities shown above do not include certain deferred tax assets as of December 31, 2012 and 2011, that arose directly from tax deductions related to equity compensation in excess of compensation recognized for financial reporting. As of December 31, 2012, additional paid in capital would be increased by \$605 if such deferred tax assets were ultimately realized in accordance with the applicable tax law.

The Company's tax returns for the 2009 and 2008 tax years are currently under examination by the IRS. The Company does not expect that the results of this examination will have a material effect on the Company's financial condition or results of operations. The Company anticipates closing the examination in 2013.

The Company follows accounting guidance under ASC 740-10 – *Income Taxes* related to uncertainty in income tax positions, which clarifies the accounting and disclosure requirements for uncertainty in tax positions. The Company assessed its filing positions in all significant jurisdictions where it is required to file income tax returns for all open tax years. Tax returns filed in major jurisdictions, as defined, include the U. S. federal income tax return and state income tax returns in three states. The Company's federal income tax returns for the years subsequent to December 31, 2009 remain subject to examination. The Company's income tax returns in major state income tax jurisdictions where the Company operates remain subject to examination for various periods subsequent to December 31, 2006.

In 2010, the Company identified a tax benefit that did not meet the more likely than not criteria as stipulated in the accounting guidance that the position would be sustainable. As a result, the Company recorded a reserve for this item in other liabilities at December 31, 2011, for the portion of the tax benefit that was not greater than 50 percent likely to be realized upon settlement with a taxing authority. The table below sets forth a reconciliation of the beginning and ending amount of unrecognized tax benefit:

	2012	2011
Balance at January 1	\$ 333	\$ 342
Reductions for tax positions of prior years	(9)	(9)
Balance at December 31	\$ 324	\$ 333

In addition to the uncertain tax positions, the Company accrued interest and penalties of \$38 and \$55 in 2012 and 2011, respectively.

Note 10: Pension and Other Retirement Plans

Defined Benefit Plans. Prior to the Distribution, approximately 5,100 current and former employees of the Company participated in the GBD Pension Plan, which is sponsored by Belo. By prior agreement, A. H. Belo was contractually obligated to reimburse Belo for 60 percent of each contribution Belo made to the GBD Pension Plan. On October 6, 2010, the Company and Belo entered into a Pension Plan Transfer Agreement (the "Transfer Agreement") whereby the Company and Belo agreed to split the assets and liabilities of the GBD Pension Plan, allowing the Company to establish the A. H. Belo Pension Plans and serve as sponsor of these plans. On January 1, 2011, the Company established the A. H. Belo Pension Plans which received the transferred assets and obligations from the GBD Pension Plan. A. H. Belo Pension Plan I provides benefits to certain employees primarily employed with The Dallas Morning News or the A. H. Belo corporate offices. A. H. Belo Pension Plan II provides benefits to certain employees at *The Providence Journal*. In the second quarter of 2011, the Company and Belo completed the allocation of the GBD Pension Plan assets and liabilities outstanding as of December 31, 2010. The A. H. Belo Pension Plans were allocated \$238,327 of plan assets and \$363,928 of projected benefit obligations. The net unfunded obligation, in addition to \$8,733 of contributions the Company was required to make to the GBD Pension Plan as a result of the Transfer Agreement, resulted in a loss on withdrawal from the GBD Pension Plan of \$134,334. The Company recognized \$132,346 of this loss in the fourth quarter of 2010 based on preliminary actuarial estimates, and the remaining \$1,988 loss was recognized in the second quarter of 2011. All assets were transferred to the A. H. Belo Pension Plans in the first and second quarters of 2011. No additional benefits are accruing under the A. H. Belo Pension Plans, as future benefits were frozen prior to the plans' effective date.

In 2011 and 2010, contributions due to the GBD Pension Plan of \$8,733 and \$8,572, respectively, were recorded to salaries, wages, and employee benefits, of which \$3,410 and \$8,572, respectively, were offset with amounts due from Belo, as discussed in Note 9 – Income Taxes. As a result of the Transfer Agreement and the final settlement between the GBD Pension Plan and the A. H. Belo Pension Plans, the Company is no longer considered a participant to the GBD Pension Plan. Upon transfer of assets and liabilities to the A. H. Belo Pension Plans, no amounts were recorded in accumulated other comprehensive income (loss) as the Company recognized a charge to earnings in 2010 in the amount of the unfunded liability of the A. H. Belo Pension Plans.

Under the A. H. Belo Pension Plans, the Company made required contributions of \$22,672 and \$16,305 in 2012 and 2011, respectively, and discretionary contributions of \$10,000 and \$30,000 in 2012 and 2011, respectively, to the A. H. Belo Pension Plans, directly reducing the unfunded projected pension obligation of these plans. Actuarial losses of \$10,613 and \$65,019 were recorded to other comprehensive loss in 2012 and 2011, respectively, see Note 11 – Shareholders' Equity for information on amounts recorded to accumulated other comprehensive income.

The Company-sponsored plans implemented a de-risking strategy in 2012, offering voluntary and mandatory liquidations to 1,433 plan participants. A total of 889 participants accepted the offer which will result in total lump sum payouts of \$10,526 and which is expected to reduce the projected benefit obligation by \$14,500. As of December 31,2012, approximately 93 percent of participants electing this option were paid a total of \$9,767. These obligations were funded through the plans' master trust account and are a component of 2012 benefit payments as shown in the table below. As the cost of these settlements was less than the interest component of net periodic pension expense, the related gain (loss) associated with these settlements was reflected as a component of the actuarial loss and included in accumulated other comprehensive loss. The Company anticipates additional settlements of participant obligations could occur in 2013.

The table below sets forth summarized financial information about the A. H. Belo Pension Plans:

	2012	2011
Change in projected benefit obligation		
Projected benefit obligation at beginning of year	\$ 420,8	363,928
Interest cost	17,3	18,900
Actuarial loss	31,7	740 55,777
Benefit payments	(28,5	530) (17,720)
Projected benefit obligation at end of year	441,3	395 420,885
Change in plan assets		
Fair value of plan assets at beginning of year	274,9	238,327
Return on plan assets	39,5	7,993
Employer contributions	32,6	672 46,305
Benefit payments	(28,5	530) (17,720)
Fair value of plan assets at end of year	318,5	574 274,905
Funded status	\$ (122,8	\$21) \$ (145,980)
Amounts recorded on the balance sheet		
Noncurrent liability - Accrued benefit cost	\$ 122,8	321 \$ 145,980
Accumulated benefit obligation	\$ 441,3	<u>\$95</u> \$ 420,885

Net Periodic Pension Expense

The Company estimates net periodic pension expense based on the plan assets and estimated projected pension obligations assumed by the A. H. Belo Pension Plans. The Company assumed a 6.5 percent long-term return on the plans' assets in 2012 and 2011. Investment strategies for the plans' assets are based upon factors such as the remaining useful life expectancy of participants and market risks. The projected benefit obligations and the subsequent year's related interest expense are based upon the Citigroup Pension Yield Curve, which produced composite discount rates of 3.7 percent, 4.2 percent, and 5.3 percent as of December 31, 2012, 2011 and 2010 respectively. The table below sets forth components of net periodic pension expense for 2012 and 2011:

	 2012	2011		
Interest cost	\$ 17,300	\$	18,900	
Expected return on plan assets	(18,400)		(17,235)	
Amortization of actuarial loss	700		_	
Net periodic (benefit) cost	\$ (400)	\$	1,665	

Plan Assets

The Company is responsible for directing the investment strategies of the A. H. Belo Pension Plans' assets. The investment strategies focus on asset class diversification, liquidity to meet benefit payments, and an appropriate balance of long-term investment return and risks. The long-term targeted allocation of the plans' assets invested in equity securities and fixed-income securities is 60 percent and 40 percent, respectively. These targets are determined by matching the actuarial projections of the plans' future liabilities and benefit payments with the expected long-term rates of return on assets and expected market risks. Investment risk is continuously monitored and plan assets are rebalanced to target allocations to meet the Company's strategy and the plans' liquidity needs. At December 31, 2012, the plans' investments in equity securities and fixed income securities accounted for 55.3 percent and 44.7 percent of the total non-cash holdings, respectively.

The table below sets forth the A. H. Belo Pension Plans' assets at fair value as of December 31, 2012 and 2011, with inputs used to develop fair value measurements:

				F	air Value Mea	surements Usi	ng	
	To	otal	Active I for Identi	Price in Markets ical Assets vel I)	Observal	ant Other ble Inputs rel II)	Signii Unobserva (Leve	
Description	2012	2011	2012	2011	2012	2011	2012	2011
Cash and money market funds	\$ 5,591	\$ 1,735	\$ 5,591	\$ 1,735	\$ —	\$ —	\$ —	\$ —
Equity Funds								
U.S. Equity Securities	111,605	100,028	_	_	111,605	100,028	_	_
International Equity Securities	61,347	44,737	11,226	_	50,121	44,737	_	_
Fixed Income Funds								
Domestic Corporate and Government Debt Securities	98,794	82,899			98,794	82,899	_	_
Domestic Corporate Debt Securities	31,623	35,379	_	_	31,623	35,379	_	_
International Corporate and Government Debt Securities	9,614	10,127		_	9,614	10,127		
Total	\$318,574	\$274,905	\$ 16,817	\$ 1,735	\$301,757	\$273,170	\$ —	\$ —

Inputs and valuation techniques used to measure the fair value of plan assets vary according to the type of asset being valued. Cash and money market funds, as well as exchange traded funds, are designated as Level I. Remaining equity securities and fixed income securities represent units of commingled pooled funds and fair values are based on net asset value ("NAV") of the units of the fund determined by the fund manager. Commingled pooled funds are similar in nature to retail mutual funds, but are typically more efficient for institutional investors than retail mutual funds. As commingled pooled funds are typically only accessible by institutional investors, the NAV is not readily observable by non-institutional investors. Equity securities held through units in these funds are monitored as to issuer and industry. As of December 31, 2012, there were no significant concentrations of equity or debt securities in any single issuer or industry.

Other

The table below sets forth the Company's expected future benefit payments as of December 31, 2012:

Payment year	Expected Benefit Payments
2013	\$ 20,626
2014	21,051
2015	21,475
2016	21,906
2017	22,307
2018 – 2022	120,623

In July 2012, the Moving Ahead for Progress in the 21st Century Act (the "MAP–21 Act") was passed into law, and includes funding relief for employer-provided defined benefit pension plans. The MAP-21 Act also increases the Pension Benefit Guaranty Corporation insurance premiums, particularly for underfunded plans. As a result of this Act, the Company expects to make contributions to the A. H. Belo Pension Plans in the range of \$7,400 to \$21,000 in 2013. The Company will fund the A. H. Belo Pension Plans to meet or exceed statutory requirements.

Other defined benefit plans – A. H. Belo also sponsors post-retirement benefit plans which provide health and life insurance benefits for certain retired employees. These plans were frozen subsequent to the Distribution and no future benefits accrue. The Company recorded a liability of \$1,985 and \$2,140 related to these plans as of December 31, 2012 and 2011, respectively, and a net benefit of \$602, \$615 and \$571 in 2012, 2011 and 2010, respectively. Actuarial gains of \$118 and \$30 were recorded to other comprehensive income (loss) in 2012 and 2011, respectively. See Note 11 – Shareholders' Equity for information on balances recorded to accumulated other comprehensive income (loss).

Defined Contribution Plans. The A. H. Belo Savings Plan, a defined contribution 401(k) plan, covers substantially all employees of A. H. Belo. Participants may elect to contribute a portion of their pretax compensation, as provided by the plan and the Internal Revenue Code. Employees can contribute up to 100 percent of their annual eligible compensation (less required withholdings and deductions) up to statutory limits. In 2009, the Company suspended matching contributions and in 2011, the Company resumed matching employee 401(k) contributions during the first and second quarters at 1.5 percent of eligible base salary. Effective January 1, 2012, the Company provides an ongoing dollar-for-dollar match up to 1.5 percent of each eligible participant's contribution on a per-pay-period basis. The Company recorded expense of \$1,478 and \$840 in 2012 and 2011, respectively, for contributions to these plans.

The Company provides transition benefits to A. H. Belo employees affected by the curtailment of the GBD Pension Plan in 2007, including supplemental contributions for a period of up to five years to the A. H. Belo Pension Transition Supplement Plan, a defined contribution plan established by the Company. Concurrent with the date that Belo made its contribution to its pension transition supplement defined contribution plan for the 2007 plan year, Belo caused the vested and non-vested account balances of A. H. Belo employees and former employees to be transferred to the A. H. Belo Pension Transition Supplement Plan. At that time, A. H. Belo assumed sole responsibility for all liabilities for plan benefits of Belo's Pension Transition Supplement Plan with respect to A. H. Belo's employees and former employees. The Company recorded expense for the supplemental pension transition plan of \$4,146, \$4,508 and \$5,318, in 2012, 2011 and 2010, respectively. Contributions are paid annually to the plan, and the final contribution of approximately \$5,200 is due in the second quarter of 2013.

Note 11: Shareholders' Equity

Accumulated other comprehensive income (loss). Accumulated other comprehensive income (loss) contains actuarial gains and losses associated with the A. H. Belo Pension Plans and gains and losses resulting from negative plan amendments and other actuarial experience related to other post-employment benefit plans. The Company records amortization of accumulated other comprehensive loss in salaries, wages, and employee benefits in the Consolidated Statements of Operations. The table below sets forth the changes in accumulated other comprehensive income (loss), net of tax, as presented in the Company's Consolidated Statements of Comprehensive Loss:

			2012			2011											
	Total	Defined benefit pension plans		benefit		em	Other post- employment benefit plans		employment		Total	Defined benefit pension plans		benefit		efit empl	
Balance beginning of period	\$ (63,069)	\$	(65,019)	\$	1,950	\$	2,569	\$		\$	2,569						
Amortization	32		700		(668)		(649)		_		(649)						
Actuarial gains (losses)	(10,495)		(10,613)		118		(64,989)		(65,019)		30						
Balance end of period	\$ (73,532)	\$	(74,932)	\$	1,400	\$	(63,069)	\$	(65,019)	\$	1,950						

Amounts recorded to other comprehensive loss in 2012 and 2011 are presented net of tax. See Note 9 – Income Taxes.

Dividends. The declaration of dividends is subject to the discretion of A. H. Belo's Board of Directors. When recorded, dividends are payable to holders of the Company's Series A and B common stock and to holders of outstanding RSUs. Cash dividends per share recorded during 2012, 2011 and 2010 were \$0.48, \$0.18 and \$0, respectively, totaling \$10,947 and \$4,058 in 2012 and 2011, respectively. On November 8, 2012, the Company declared a dividend payable to shareholders of record and holders of RSUs as of the close of business on January 11, 2013. The dividend of \$1,367 was paid on February 1, 2013.

On March 7, 2013, the Company declared a dividend of \$0.06 per share to shareholders of record and holders of RSUs as of the close of business on May 17, 2013, payable on June 7, 2013.

Treasury Stock. In 2012, the Company's Board of Directors authorized the purchase of up to 1,000,000 shares of the Company's Series A or Series B common stock through open market purchases, privately negotiated transactions or otherwise. As of December 31, 2012, the Company purchased 74,130 shares of Series A common stock for \$350. All purchases were made through open market transactions.

Note 12: Earnings Per Share

The table below sets forth the reconciliations for net income (loss) and weighted average shares used for calculating basic and diluted earnings per share ("EPS"). The Company's Series A and B common stock equally share in the distributed and undistributed earnings.

		2012	2011		2010
Earnings (numerator)					
Net income (loss) attributable to A. H. Belo Corporation	\$	526	\$ (10,933)	\$	(124,235)
Less income to participating securities		390	_		_
Net income (loss) available to common shareholders		136	(10,933)		(124,235)
Shares (denominator)					
Weighted average common shares outstanding (basic)		21,947,981	21,495,814		20,992,424
Effect of dilutive securities		117,875	(a,)	(a
Adjusted weighted average shares outstanding (diluted)		22,065,856	21,495,814		20,992,424
Earnings per share					
Basic	\$	0.01	\$ (0.51)	\$	(5.92)
Diluted	\$	0.01	\$ (0.51)	\$	(5.92)
	_			_	

⁽a) Due to the net loss available to common shareholders in 2011 and 2010, adding dilutive securities to the denominator would result in anti-dilution and therefore these securities were not included in the calculation.

Holders of service-based RSUs and RSUs with performance conditions where the performance conditions were met participate in A. H. Belo dividends on a one-on-one share basis. Distributed and undistributed income associated with participating securities is included in the calculation of EPS under the two-class method as prescribed under ASC 260 – *Earnings Per Share*.

The Company considers outstanding stock options and RSUs in the calculation of its earnings per share. A total of 1,909,423 and 2,698,920 options and RSUs outstanding as of December 31, 2012 and 2011, respectively, were excluded from the calculation because they did not affect the earnings per share for common shareholders or the effect was anti-dilutive.

Note 13: Commitments

As of December 31, 2012, the Company had contractual obligations for leases and capital expenditures that primarily related to newspaper production equipment. The table below sets forth the summarized commitments of the Company as of December 31, 2012:

	Total	2013	2014	2015	2016	2017	The	reafter
Operating lease commitments	\$ 6,685	\$ 2,486	\$ 2,024	\$ 1,094	\$ 549	\$ 437	\$	95
Capital commitments	1,380	1,380	_					
Total commitments	\$ 8,065	\$ 3,866	\$ 2,024	\$ 1,094	\$ 549	\$ 437	\$	95

Total lease expense for property and equipment was \$2,350, \$4,265, and \$5,395 in 2012, 2011, and 2010, respectively.

The Company will fund the A. H. Belo Pension Plans to meet or exceed statutory requirements and currently expects to contribute approximately \$7,400 to \$21,000 to these plans in 2013. See Note 10 – Pension and Other Retirement Plans for discussion of pension funding relief.

Note 14: Contingencies

On October 24, 2006, 18 former employees of *The Dallas Morning News* filed a lawsuit against various A. H. Belo related parties in the United States District Court for the Northern District of Texas. The plaintiffs' lawsuit mainly consisted of claims of unlawful discrimination and ERISA violations. On March 28, 2011, the Court granted defendants summary judgment and dismissed all claims. Plaintiffs moved for reconsideration, which motion was denied by the United States Magistrate. On July 15, 2011, the plaintiffs appealed the decision to the United States Court of Appeals for the Fifth Circuit. On August 20, 2012, the United States Court of Appeal for the Fifth Circuit affirmed the grant of summary judgment. Plaintiffs' time to file a petition for review with the United States Supreme Court expired in November 2012. This matter is now concluded.

In addition to the proceeding described above, a number of other legal proceedings are pending against A. H. Belo. In the opinion of management, liabilities, if any, arising from these other legal proceedings would not have a material adverse effect on A. H. Belo's results of operations, liquidity or financial condition.

Note 15: Related Party Transactions

In connection with the Distribution, the Company entered into various agreements under which the Company and Belo furnish services to each other. Payments made or other consideration provided in connection with all continuing transactions between the Company and Belo are on an arm's-length basis. During 2012, 2011 and 2010, the Company provided \$229, \$1,546 and \$4,332, respectively, in information technology and web-related services to Belo, and Belo provided \$1,399, \$2,025 and \$1,470, respectively, in legal, payroll, and account payable services to the Company. As a result of these transactions and amounts due from Belo resulting from the carryback of taxable losses against Belo's taxable income from prior years, as described in Note 9 – Income Taxes, A. H. Belo recorded a payable to Belo of \$192 and \$125 at December 31, 2012 and 2011, respectively, and a receivable from Belo of \$3,531 as of December 31, 2010. During 2012, the Company paid \$571 for capital improvements on properties held by Belo Investment. Payment of these costs were negotiated as part of the 2011 non-cash exchange of interests between the Company and Belo Investment, as described in Note 3 – Investments.

Note 16: Quarterly Results of Operations (Unaudited)

The table below sets forth a summary of the unaudited quarterly results of operations for 2012 and 2011:

	1st Quarter		2nd Q	uarter	3rd Q	uarter	4th Quarter		
	2012	2011	2012	2011	2012	2011	2012	2011	
Net Operating Revenues									
Advertising and marketing services	\$ 60,077	\$ 67,936	\$ 64,173	\$ 69,869	\$ 62,123	\$ 65,229	\$ 71,850	\$ 79,587	
Circulation	34,655	35,052	33,757	34,899	34,243	34,749	33,851	35,192	
Printing and distribution	10,102	9,187	11,213	9,718	12,515	10,012	11,487	10,073	
Total net operating revenues	104,834	112,175	109,143	114,486	108,881	109,990	117,188	124,852	
Operating Costs and Expenses									
Salaries, wages and employee benefits	46,005	50,495	42,623	48,099	43,364	44,958	45,078	44,186	
Other production, distribution and operating costs	40,696	45,652	41,525	43,228	40,614	41,996	44,297	44,066	
Newsprint, ink and other supplies	13,972	14,502	15,371	15,071	15,899	14,618	16,073	15,890	
Depreciation	7,113	7,583	8,348	8,256	6,219	7,386	5,798	7,202	
Amortization	1,310	1,310	1,310	1,310	1,309	1,310	1,310	1,309	
Asset impairments	_	_	_		_	_	2,444	6,500	
Pension plan withdrawal				1,988					
Total operating costs and expenses	109,096	119,542	109,177	117,952	107,405	110,268	115,000	119,153	
Net income (loss) from operations	(4,262)	(7,367)	(34)	(3,466)	1,476	(278)	2,188	5,699	
Other Income (Expense), Net									
Other income (expense), net	907	1,267	921	446	594	764	991	(2,318)	
Interest expense	(136)	(207)	(242)	(172)	(128)	(132)	(124)	(158)	
Total other income (expense), net	771	1,060	679	274	466	632	867	(2,476)	
Income (Loss) Before Income Taxes	(3,491)	(6,307)	645	(3,192)	1,942	354	3,055	3,223	
Income tax expense	402	420	383	3,630	501	489	446	472	
Net Income (Loss)	(3,893)	(6,727)	262	(6,822)	1,441	(135)	2,609	2,751	
Net loss attributable to noncontrolling interests					(42)		(65)		
Net Income (Loss) Attributable to A. H. Belo Corporation	\$ (3,893)	\$ (6,727)	\$ 262	\$ (6,822)	\$ 1,483	\$ (135)	\$ 2,674	\$ 2,751	
Net income (loss) per share (a)									
Basic	\$ (0.18)	\$ (0.31)		\$ (0.32)	\$ 0.07	\$ (0.01)	\$ 0.11	\$ 0.12	
Diluted	\$ (0.18)	\$ (0.31)	\$ 0.01	\$ (0.32)	\$ 0.06	\$ (0.01)	\$ 0.11	\$ 0.12	

⁽a) Per share amounts are computed independently for each of the quarters presented. The sum of the quarters may not equal the total year amount due to the impact of changes in average quarterly shares outstanding.

COMPUTATION OF RATIO OF EARNINGS TO FIXED CHARGES

Years Ended December 31,									
	2012		2011		2010		2009		2008
\$	2,151	\$	(5,922)	\$ (131,810)	\$ (120,370)	\$	(65,377)
	1,413		1,806		2,285		3,453		6,289
	_		_		_		_		69
\$	3,564	\$	(4,116)	\$ (129,525)	\$ (116,917)	\$	(59,157)
	-								
\$	630	\$	669	\$	808	\$	1,382	\$	4,028
	783		1,137		1,477		2,071		2,261
\$	1,413	\$	1,806	\$	2,285	\$	3,453	\$	6,289
								_	
	2.52		(-	3)	(-	4)		(5)	
	\$	\$ 2,151 1,413 — \$ 3,564 \$ 630 \$ 783 \$ 1,413	\$ 2,151 \$ 1,413 \$ \$ 3,564 \$ \$ \$ 630 \$ \$ \$ \$ 1,413 \$ \$	2012 2011 \$ 2,151 \$ (5,922) 1,413 1,806 — — \$ 3,564 \$ (4,116) \$ 630 \$ 669 783 1,137 \$ 1,413 \$ 1,806	2012 2011 \$ 2,151 \$ (5,922) \$ (1,413 1,806 — — — \$ 3,564 \$ (4,116) \$ (\$ 630 \$ 669 \$ 783 1,137 \$ 1,413 \$ 1,806 \$	2012 2011 2010 \$ 2,151 \$ (5,922) \$ (131,810) 1,413 1,806 2,285 — — — \$ 3,564 \$ (4,116) \$ (129,525) \$ 630 \$ 669 \$ 808 783 1,137 1,477 \$ 1,413 \$ 1,806 \$ 2,285	2012 2011 2010 \$ 2,151 \$ (5,922) \$ (131,810) \$ (1,413 1,806 2,285 — — — \$ 3,564 \$ (4,116) \$ (129,525) \$ (\$ 630 \$ 669 \$ 808 \$ 783 1,137 1,477 \$ 1,413 \$ 1,806 \$ 2,285 \$	2012 2011 2010 2009 \$ 2,151 \$ (5,922) \$ (131,810) \$ (120,370) 1,413 1,806 2,285 3,453 — — — — \$ 3,564 \$ (4,116) \$ (129,525) \$ (116,917) \$ 630 \$ 669 \$ 808 \$ 1,382 783 1,137 1,477 2,071 \$ 1,413 \$ 1,806 \$ 2,285 \$ 3,453	2012 2011 2010 2009 \$ 2,151 \$ (5,922) \$ (131,810) \$ (120,370) \$ 1,413 1,413 1,806 2,285 3,453 — — — — \$ 3,564 \$ (4,116) \$ (129,525) \$ (116,917) \$ \$ 630 \$ 669 \$ 808 \$ 1,382 \$ 783 1,137 1,477 2,071 \$ 1,413 \$ 1,806 \$ 2,285 \$ 3,453 \$

- (1) For purposes of calculating fixed charges, an interest factor of one-third was applied to total rental expense.
- (2) Adjusted earnings for the years ended December 31, 2011, 2010, 2009 and 2008 were not sufficient to provide for fixed charges.
- (3) For purposes of calculating the ratio of earnings to fixed charges, adjusted earnings include non-cash charges for asset impairments of \$6,500 and \$1,988 related to the withdrawal from a multi-employer pension plan. Excluding the non-cash impairment and pension charges, the adjusted earnings would have been \$4,372 and the ratio of earnings to fixed charges would have been 2.42.
- (4) For purposes of calculating the ratio of earnings to fixed charges, adjusted earnings include non-cash charges for asset impairments of \$3,404 and \$132,346 related to the withdrawal from a multi-employer pension plan.
- (5) Excluding the non-cash impairment and pension charges, the adjusted earnings would have been \$6,225 and the ratio of earnings to fixed charges would have been 2.72.
- (6) Adjusted earnings are not sufficient to provide for fixed charges. For purposes of calculating the ratio of earnings to fixed charges, adjusted earnings include a non-cash charge for asset impairments of \$106,389. Excluding the non-cash asset impairment charges, the adjusted earnings would be \$(10,528) and the ratio of earnings to fixed charges would be (3.05).

LIST OF SUBSIDIARIES

Subsidiary	State or Jurisdiction of Incorporation	Trade Name
A. H. Belo Corporation II	Delaware	
A. H. Belo Management Services, Inc.	Delaware	
Auto Z, LLC	Delaware	
Belo Lead Management LLC*	Delaware	
Belo Live Video Solutions LLC*	Delaware	
Belo Search Solutions LLC*	Delaware	
True North Real Estate LLC	Delaware	
AHC California Properties, LLC	Delaware	
AHC Dallas Properties, LLC	Delaware	
Belo Enterprises, Inc.	Delaware	
Belo CV Holdings*	Delaware	
Belo Havana Bureau, Inc.	Delaware	
Belo Interactive, Inc.	Delaware	
Belo Investments II, Inc.	Delaware	
Belo Company (The)	Delaware	
Belo Technology Assets, Inc.	Delaware	
Colony Cable Networks, Inc.	Rhode Island	
Colony/PCS, Inc.	Rhode Island	
Dallas Morning News, Inc. (The)	Delaware	
Al Dia, Inc.	Delaware	
Belo Mexico, Inc.	Delaware	
Belocorp de Mexico, S. de R.L. de C.V.	Mexico	
Belo Mexico, LLC	Delaware	
Belocorp de Mexico, S. de R.L. de C.V.	Mexico	
DFW Printing Company, Inc.	Delaware	
TDMN New Products, Inc.	Delaware	Quick (Texas)
Denton Publishing Company	Texas	
DMI Acquisition Sub, Inc.	Delaware	
Fountain Street Corporation	Rhode Island	
News-Texan, Inc.	Texas	
PJ Health Programming, Inc.	Rhode Island	
PJ Programming, Inc.	Rhode Island	
Press-Enterprise Company	Delaware	
Providence Journal Company (The)	Delaware	
Providence Holdings, Inc.	Delaware	
Providence Journal Satellite Services, Inc.	Rhode Island	
Washington Street Garage Corporation	Rhode Island	
Your Speakeasy LLC*	T	
	Texas	

CONSENT OF INDEPENDENT REGISTERED PUBLIC ACCOUNTING FIRM

The Board of Directors A. H. Belo Corporation:

We consent to the incorporation by reference in the registration statements (Nos. 333-148811 and 333-180482) on Form S-8 of A. H. Belo Corporation of our report dated March 7, 2013, with respect to the consolidated balance sheets of A. H. Belo Corporation as of December 31, 2012 and 2011, and the related consolidated statements of operations, comprehensive loss, shareholders' equity, and cash flows for each of the years in the three-year period ended December 31, 2012, and the effectiveness of internal control over financial reporting as of December 31, 2012, which report appears in the December 31, 2012 annual report on Form 10-K of A. H. Belo Corporation.

/s/ KPMG LLP Dallas, Texas March 7, 2013

CONSENT OF INDEPENDENT ACCOUNTANTS

We hereby consent to the incorporation by reference in the Registration Statement on Form S-8 (Nos. 333-148811 and 333-180482) of A. H. Belo Corporation of our report dated February 22, 2013, relating to the financial statements of Classified Ventures, LLC, which appears in this Form 10^-K .

/s/ PricewaterhouseCoopers LLP Chicago, Illinois March 7, 2013

SECTION 302 CERTIFICATION

- I, Robert W. Decherd, Chairman of the Board, President and Chief Executive Officer of A. H. Belo Corporation, certify that:
 - 1. I have reviewed this annual report on Form 10-K of A. H. Belo Corporation;
 - 2. Based on my knowledge, this report does not contain any untrue statement of a material fact or omit to state a material fact necessary to make the statements made, in light of the circumstances under which such statements were made, not misleading with respect to the period covered by this report;
 - 3. Based on my knowledge, the financial statements, and other financial information included in this report, fairly present in all material respects the financial condition, results of operations and cash flows of the registrant as of, and for, the periods presented in this report;
 - 4. Based on my knowledge, the financial statements, and other financial information included in this report, fairly present in all material respects the financial condition, results of operations and cash flows of the registrant as of, and for, the periods presented in this report;
 - a) designed such disclosure controls and procedures, or caused such disclosure controls and procedures to be designed under our supervision, to ensure that material information relating to the registrant, including its consolidated subsidiaries, is made known to us by others within those entities, particularly during the period in which this report is being prepared;
 - designed such internal control over financial reporting, or caused such internal control over financial reporting to be designed under our supervision, to provide reasonable assurance regarding the reliability of financial reporting and the preparation of financial statements for external purposes in accordance with generally accepted accounting principles;
 - evaluated the effectiveness of the registrant's disclosure controls and procedures and presented in this report our
 conclusions about the effectiveness of the disclosure controls and procedures, as of the end of the period covered
 by this report based on such evaluation; and
 - d) disclosed in this report any change in the registrant's internal control over financial reporting that occurred during the registrant's most recent fiscal quarter (the registrant's fourth fiscal quarter in the case of an annual report) that has materially affected, or is reasonably likely to materially affect, the registrant's internal control over financial reporting; and
 - 5. The registrant's other certifying officer(s) and I have disclosed, based on our most recent evaluation of internal control over financial reporting, to the registrant's auditors and the audit committee of the registrant's board of directors (or persons performing the equivalent functions):
 - a) all significant deficiencies and material weaknesses in the design or operation of internal control over financial reporting which are reasonably likely to adversely affect the registrant's ability to record, process, summarize and report financial information; and
 - b) any fraud, whether or not material, that involves management or other employees who have a significant role in the registrant's internal control over financial reporting.

Date: March 7, 2013

/s/ Robert W. Decherd

Robert W. Decherd

Chairman of the Board, President and Chief Executive Officer

SECTION 302 CERTIFICATION

- I, Alison K. Engel, Senior Vice President/Chief Financial Officer of A. H. Belo Corporation, certify that:
 - 1. I have reviewed this annual report on Form 10-K of A. H. Belo Corporation;
 - 2. Based on my knowledge, this report does not contain any untrue statement of a material fact or omit to state a material fact necessary to make the statements made, in light of the circumstances under which such statements were made, not misleading with respect to the period covered by this report;
 - 3. Based on my knowledge, the financial statements, and other financial information included in this report, fairly present in all material respects the financial condition, results of operations and cash flows of the registrant as of, and for, the periods presented in this report;
 - 4. Based on my knowledge, the financial statements, and other financial information included in this report, fairly present in all material respects the financial condition, results of operations and cash flows of the registrant as of, and for, the periods presented in this report;
 - a) designed such disclosure controls and procedures, or caused such disclosure controls and procedures to be designed under our supervision, to ensure that material information relating to the registrant, including its consolidated subsidiaries, is made known to us by others within those entities, particularly during the period in which this report is being prepared;
 - designed such internal control over financial reporting, or caused such internal control over financial reporting to be designed under our supervision, to provide reasonable assurance regarding the reliability of financial reporting and the preparation of financial statements for external purposes in accordance with generally accepted accounting principles;
 - evaluated the effectiveness of the registrant's disclosure controls and procedures and presented in this report our
 conclusions about the effectiveness of the disclosure controls and procedures, as of the end of the period covered
 by this report based on such evaluation; and
 - d) disclosed in this report any change in the registrant's internal control over financial reporting that occurred during the registrant's most recent fiscal quarter (the registrant's fourth fiscal quarter in the case of an annual report) that has materially affected, or is reasonably likely to materially affect, the registrant's internal control over financial reporting; and
 - 5. The registrant's other certifying officer(s) and I have disclosed, based on our most recent evaluation of internal control over financial reporting, to the registrant's auditors and the audit committee of the registrant's board of directors (or persons performing the equivalent functions):
 - a) all significant deficiencies and material weaknesses in the design or operation of internal control over financial reporting which are reasonably likely to adversely affect the registrant's ability to record, process, summarize and report financial information; and
 - b) any fraud, whether or not material, that involves management or other employees who have a significant role in the registrant's internal control over financial reporting.

Date: March 7, 2013

/s/ Alison K. Engel

Alison K. Engel

Senior Vice President/Chief Financial Officer

CERTIFICATION PURSUANT TO 18 U.S.C. SECTION 1350, AS ADOPTED PURSUANT TO SECTION 906 OF THE SARBANES-OXLEY ACT OF 2002

In connection with the Annual Report of A. H. Belo Corporation (the "Company") on Form 10-K for the period ended December 31, 2012, as filed with the Securities and Exchange Commission on the date hereof (the "Report"), the undersigned, Robert W. Decherd, Chairman of the Board, President and Chief Executive Officer of the Company, and Alison K. Engel, Senior Vice President/Chief Financial Officer of the Company, each hereby certifies, pursuant to 18 U.S.C. § 1350, as adopted pursuant to § 906 of the Sarbanes-Oxley Act of 2002, that:

- (1) The Report fully complies with the requirements of section 13(a) or 15(d) of the Securities Exchange Act of 1934; and
- (2) The information contained in the Report fairly presents, in all material respects, the financial condition and results of operations of the Company.

/s/ Robert W. Decherd

Robert W. Decherd

Chairman of the Board, President and Chief Executive Officer

March 7, 2013

/s/ Alison K. Engel

Alison K. Engel

Senior Vice President/Chief Financial Officer

March 7, 2013

Classified Ventures, LLC

Consolidated Financial Statements For the Years Ended December 31, 2012, 2011 and 2010

Classified Ventures, LLC

Index

December 31, 2012, 2011 and 2010

	Page(s)				
Report of Independent Auditors .					
Financial Statements					
Consolidated Balance Sheets	<u>1</u>				
Consolidated Statements of Operations	<u>2</u>				
Consolidated Statements of Cash Flows	<u>3</u>				
Consolidated Statements of Changes in Members' Equity	<u>4</u>				
Notes to Consolidated Financial Statements	5				



Independent Auditor's Report

To the Board of Directors and Members of Classified Ventures, LLC

We have audited the accompanying consolidated financial statements of Classified Ventures, LLC and its subsidiaries, which comprise the consolidated balance sheets as of December 31, 2012 and December 31, 2011, and the related consolidated statements of operations, of changes in members' equity and of cash flows for each of the three years ended December 31, 2012.

Management's Responsibility for the Consolidated Financial Statements

Management is responsible for the preparation and fair presentation of the consolidated financial statements in accordance with accounting principles generally accepted in the United States of America; this includes the design, implementation, and maintenance of internal control relevant to the preparation and fair presentation of consolidated financial statements that are free from material misstatement, whether due to fraud or error.

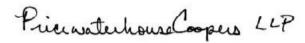
Auditor's Responsibility

Our responsibility is to express an opinion on the consolidated financial statements based on our audits. We conducted our audits in accordance with auditing standards generally accepted in the United States of America. Those standards require that we plan and perform the audit to obtain reasonable assurance about whether the consolidated financial statements are free from material misstatement.

An audit involves performing procedures to obtain audit evidence about the amounts and disclosures in the consolidated financial statements. The procedures selected depend on our judgment, including the assessment of the risks of material misstatement of the consolidated financial statements, whether due to fraud or error. In making those risk assessments, we consider internal control relevant to the Company's preparation and fair presentation of the consolidated financial statements in order to design audit procedures that are appropriate in the circumstances, but not for the purpose of expressing an opinion on the effectiveness of the Company's internal control. Accordingly, we express no such opinion. An audit also includes evaluating the appropriateness of accounting policies used and the reasonableness of significant accounting estimates made by management, as well as evaluating the overall presentation of the consolidated financial statements. We believe that the audit evidence we have obtained is sufficient and appropriate to provide a basis for our audit opinion.

Opinion

In our opinion, the consolidated financial statements referred to above present fairly, in all material respects, the financial position of Classified Ventures, LLC and its subsidiaries at December 31, 2012 and 2011, and the results of their operations and their cash flows for each of the years ended December 31, 2012, 2011, and 2010 in accordance with accounting principles generally accepted in the United States of America.



February 22, 2013

Classified Ventures, LLC Consolidated Balance Sheets December 31, 2012 and 2011

(in thousands of dollars)	2012	2011
Assets		
Current assets		
Cash and cash equivalents	\$ 19,059	\$ 30,882
Restricted cash	_	45,253
Marketable securities held in trust	2,267	2,280
Accounts receivable, net of allowance for doubtful accounts of \$1,858 and \$1,818, respectively	64,248	51,252
Affiliate Investor accounts receivable	8,522	8,147
Prepaid expenses & other current assets	 7,240	 5,801
Total current assets	101,336	143,615
Property and equipment, net of accumulated depreciation	19,906	17,252
Marketable securities held in trust, less current portion	8,832	8,137
Goodwill	15,868	15,868
Investment	5,002	
Definite lived intangible assets	 343	 601
Total assets	\$ 151,287	\$ 185,473
Liabilities and Members' Equity		
Current liabilities		
Accounts payable	\$ 9,550	\$ 9,270
Accrued compensation and related costs	13,426	12,125
Accrued expenses & other current liabilities	21,812	25,090
Dividend payable	_	45,253
Deferred revenue	852	1,723
Current portion deferred Long Term Incentive Plan	2,267	2,280
Total current liabilities	47,907	95,741
Deferred Long Term Incentive Plan, less current portion	8,104	7,649
Deferred rent	3,940	4,829
Total liabilities	59,951	108,219
Commitments and contingencies (Note 16)		
Members' equity	91,336	 77,254
Total liabilities and members' equity	\$ 151,287	\$ 185,473

Classified Ventures, LLC Consolidated Statements of Operations

Years Ended December 31, 2012, 2011 and 2010

Net revenue Affiliate Investor \$ 353,624 \$ 300,931 \$ 256,866 Net revenue Affiliate Investor 79,613 70,923 64,103 Total net operating revenue 433,237 371,854 320,969 Operating expenses Product support, technology and operations 102,892 88,302 78,036 Marketing and sales 188,375 163,277 141,245 General and administrative 34,239 32,311 32,058 Affiliate revenue share 19,808 15,185 13,176 Total operating expenses 345,314 299,075 264,515 Operating income 87,923 72,779 56,454 Other income (loss) Interest income — 12 72 Gain (loss) on investments 908 (26) 841 Income from continuing operations 88,831 72,765 57,367 Discontinued operations (Loss) from discontinued operations (including goodwill impairment charges of \$11,513 in 2010) (749) (316) (12,121)	(in thousands of dollars) Operating revenue	2012	2011	2010
Net revenue Affiliate Investor 79,613 70,923 64,103 Total net operating revenue 433,237 371,854 320,969 Operating expenses Product support, technology and operations 102,892 88,302 78,036 Marketing and sales 188,375 163,277 141,245 General and administrative 34,239 32,311 32,058 Affiliate revenue share 19,808 15,185 13,176 Total operating expenses 345,314 299,075 264,515 Operating income 87,923 72,779 56,454 Other income (loss) Interest income — 12 72 Gain (loss) on investments 908 (26) 841 Income from continuing operations 88,831 72,765 57,367 Discontinued operations (Loss) from discontinued operations (including goodwill impairment charges of \$11,513 in 2010) (749) (316) (12,121)	•	\$ 353.624 \$	300.931	\$ 256.866
Total net operating revenue 433,237 371,854 320,969 Operating expenses Product support, technology and operations 102,892 88,302 78,036 Marketing and sales 188,375 163,277 141,245 General and administrative 34,239 32,311 32,058 Affiliate revenue share 19,808 15,185 13,176 Total operating expenses 345,314 299,075 264,515 Operating income 87,923 72,779 56,454 Other income (loss) Interest income — 12 72 Gain (loss) on investments 908 (26) 841 Income from continuing operations 88,831 72,765 57,367 Discontinued operations (Loss) from discontinued operations (including goodwill impairment charges of \$11,513 in 2010) (749) (316) (12,121)			*	*
Product support, technology and operations 102,892 88,302 78,036 Marketing and sales 188,375 163,277 141,245 General and administrative 34,239 32,311 32,058 Affiliate revenue share 19,808 15,185 13,176 Total operating expenses 345,314 299,075 264,515 Operating income 87,923 72,779 56,454 Other income (loss) Interest income — 12 72 Gain (loss) on investments 908 (26) 841 Income from continuing operations 88,831 72,765 57,367 Discontinued operations (Loss) from discontinued operations (including goodwill impairment charges of \$11,513 in 2010) (749) (316) (12,121)	Total net operating revenue			
Product support, technology and operations 102,892 88,302 78,036 Marketing and sales 188,375 163,277 141,245 General and administrative 34,239 32,311 32,058 Affiliate revenue share 19,808 15,185 13,176 Total operating expenses 345,314 299,075 264,515 Operating income 87,923 72,779 56,454 Other income (loss) Interest income — 12 72 Gain (loss) on investments 908 (26) 841 Income from continuing operations 88,831 72,765 57,367 Discontinued operations (Loss) from discontinued operations (including goodwill impairment charges of \$11,513 in 2010) (749) (316) (12,121)	Operating expenses			
General and administrative 34,239 32,311 32,058 Affiliate revenue share 19,808 15,185 13,176 Total operating expenses 345,314 299,075 264,515 Operating income 87,923 72,779 56,454 Other income (loss) Interest income — 12 72 Gain (loss) on investments 908 (26) 841 Income from continuing operations 88,831 72,765 57,367 Discontinued operations (Loss) from discontinued operations (including goodwill impairment charges of \$11,513 in 2010) (749) (316) (12,121)	• • •	102,892	88,302	78,036
Affiliate revenue share 19,808 15,185 13,176 Total operating expenses 345,314 299,075 264,515 Operating income 87,923 72,779 56,454 Other income (loss) Interest income — 12 72 Gain (loss) on investments 908 (26) 841 Income from continuing operations 88,831 72,765 57,367 Discontinued operations (Loss) from discontinued operations (including goodwill impairment charges of \$11,513 in 2010) (749) (316) (12,121)	Marketing and sales	188,375	163,277	141,245
Total operating expenses 345,314 299,075 264,515 Operating income 87,923 72,779 56,454 Other income (loss) — 12 72 Interest income — 12 72 Gain (loss) on investments 908 (26) 841 Income from continuing operations 88,831 72,765 57,367 Discontinued operations (Loss) from discontinued operations (including goodwill impairment charges of \$11,513 in 2010) (749) (316) (12,121)	General and administrative	34,239	32,311	32,058
Operating income 87,923 72,779 56,454 Other income (loss) Interest income — 12 72 Gain (loss) on investments 908 (26) 841 Income from continuing operations 88,831 72,765 57,367 Discontinued operations (Loss) from discontinued operations (including goodwill impairment charges of \$11,513 in 2010) (749) (316) (12,121)	Affiliate revenue share	19,808	15,185	13,176
Other income (loss)Interest income—1272Gain (loss) on investments908(26)841Income from continuing operations88,83172,76557,367Discontinued operations(Loss) from discontinued operations (including goodwill impairment charges of \$11,513 in 2010)(749)(316)(12,121)	Total operating expenses	345,314	299,075	264,515
Interest income — 12 72 Gain (loss) on investments 908 (26) 841 Income from continuing operations 88,831 72,765 57,367 Discontinued operations (Loss) from discontinued operations (including goodwill impairment charges of \$11,513 in 2010) (749) (316) (12,121)	Operating income	87,923	72,779	56,454
Gain (loss) on investments Income from continuing operations 88,831 72,765 57,367 Discontinued operations (Loss) from discontinued operations (including goodwill impairment charges of \$11,513 in 2010) (749) (316) (12,121)	Other income (loss)			
Income from continuing operations 88,831 72,765 57,367 Discontinued operations (Loss) from discontinued operations (including goodwill impairment charges of \$11,513 in 2010) (749) (316) (12,121)	Interest income	_	12	72
Discontinued operations (Loss) from discontinued operations (including goodwill impairment charges of \$11,513 in 2010) (749) (316) (12,121)	Gain (loss) on investments	908	(26)	841
(Loss) from discontinued operations (including goodwill impairment charges of \$11,513 in 2010) (749) (316) (12,121)	Income from continuing operations	88,831	72,765	57,367
impairment charges of \$11,513 in 2010) (749) (316) $(12,121)$	Discontinued operations			
Net income 88,082 72,449 45,246		(749)	(316)	(12,121)
	Net income	88,082	72,449	45,246

Classified Ventures, LLC Consolidated Statements of Cash Flows

Years Ended December 31, 2012, 2011 and 2010

(in thousands of dollars)	2012		2011	2010
Cash flows from operating activities	Ф	00.002	ф. 70 440 ф	45.046
Net income	\$	88,082	\$ 72,449 \$	45,246
Adjustments to reconcile net income to net cash provided by operating activities				
Depreciation and amortization		9,300	9,099	8,974
Goodwill impairment charges		_		11,513
Deferred compensation		3,031	2,405	2,216
Loss on disposition of property and equipment		15	_	
Loss (gain) on trading securities related to deferred compensation		(908)	26	(841)
Provision for accounts receivable		2,453	1,302	2,120
Purchase of trading securities related to deferred compensation plan		(2,363)	(2,755)	(2,217)
Change in operating assets and liabilities				
Accounts receivable		(15,824)	(12,888)	(6,663)
Prepaid expenses and other current assets		(1,439)	92	1,536
Accounts payable		(363)	(3,044)	(5,774)
Accrued expenses and other current liabilities		(2,601)	5,397	3,808
Deferred revenue		(871)	804	(1,084)
Deferred rent		(889)	(822)	(1,146)
Other long term liabilities		_	(8)	632
Net cash provided by operating activities		77,623	72,057	58,320
Cash flows from investing activities		_		
Change in restricted cash		45,253	(18,884)	(26,369)
Purchase of patent				(150)
Proceeds from the sale of marketable securities		42		
Purchase of investment		(5,002)		
Purchase of property and equipment		(10,486)	(5,926)	(8,916)
Net cash provided by / (used in) investing activities		29,807	(24,810)	(35,435)
Cash flows from financing activities				
Dividend paid to investors		(119,253)	(49,126)	(68,631)
Business acquisition earnout payment			<u> </u>	(1,138)
Net cash used in financing activities		(119,253)	(49,126)	(69,769)
Net decrease in cash		(11,823)	(1,879)	(46,884)
Cash and cash equivalents				
Beginning of years		30,882	32,761	79,645
End of years	\$	19,059	\$ 30,882 \$	32,761
Supplemental disclosure of noncash investing and financing activities				
Purchases of property, plant and equipment in accrued liabilities and accounts payable at the end of the years	\$	1,635	\$ 367 \$	269
Dividends declared but not paid			18,874	26,369

Classified Ventures, LLC Consolidated Statements of Changes in Members' Equity Years Ended December 31, 2012, 2011 and 2010

						Members	'Equity				
		Comi	non Units			Treasu	ry Units				
	Cla	ss A	Cla	ass B	Cla	Class A		В	Additional		
(Units and dollars in thousands)	Units	Amount	Units	Amount	Units	Amount	Units	Amount	Paid-In Capital	Accumulated Deficit	Total
Balance at December 31, 2009	184,873	\$ 1,848	3 1,579	\$ 16	(5,710)	\$ —	(1,579) \$	5 (2,416)	\$ 468,96	0 \$ (345,849)	\$ 122,559
Net income										45,246	45,246
Dividends paid to investors									(68,63	1)	(68,631)
Dividend payable to investor									(26,36	9)	(26,369)
Balance at December 31, 2010	184,873	\$ 1,848	3 1,579	\$ 16	(5,710)	\$ —	(1,579) \$	5 (2,416)	\$ 373,96	0 \$ (300,603)	\$ 72,805
Net income										72,449	72,449
Dividends paid to investors									(49,12	6)	(49,126)
Dividend payable to investor									(18,87	4)	(18,874)
Balance at December 31, 2011	184,873	\$ 1,848	3 1,579	\$ 16	(5,710)	\$ —	(1,579) \$	5 (2,416)	\$ 305,96	0 \$ (228,154)	\$ 77,254
Net Income										88,082	88,082
Dividend paid to investors									(74,00	0)	(74,000)
Balance at December 31, 2012	184,873	\$ 1,848	1,579	\$ 16	(5,710)	\$ —	(1,579) \$	(2,416)	\$ 231,96	0 \$ (140,072)	\$ 91,336

1. Summary of Significant Accounting Policies

Basis of Presentation

Classified Ventures, LLC (the "Company") is a strategic joint venture among five large media partners whose objectives are to collectively capitalize on revenue growth in the online classified categories of automotive, rentals and real estate. The strategic partners are Gannett Co., Inc., The McClatchy Company, Tribune Company, The Washington Post Company and A.H. Belo Corporation (the "Investors").

The Company provides online services in classified advertising marketplaces that build upon the local capabilities and expertise of its affiliated network of approximately 120 newspapers and television stations (the "Affiliates"). Investor Affiliates are Affiliates that are owned by our Investors and Non-Investor Affiliates are Affiliates that are not owned by our Investors. In the automotive category, the Company has the nationally branded website, cars.com TM, (www.cars.com). In the rentals category, the Company has the nationally branded website, apartments.comTM, (www.apartments.com). In the real estate category, the Company has the nationally branded website, HomeGain.comTM, (www.homegain.com).

In February 2009, the Company purchased the assets of ApartmentHomeLiving.com, an online classified listing site for apartment rental properties based in Austin, Texas, for a cash payment of \$2 million. The agreement also provided for additional payments to be made if certain earnings and traffic targets were met in the future, such payments totaled \$1.5 million in 2010 and \$1.7 million in 2009. This purchase enhances the product offering of Apartments.com along with expanding the existing customer base.

The Company provided administrative services to HomeFinder.com through a shared services agreement. The Company's 2012, 2011 and 2010 financial results recognize revenue from the shared services agreement to the extent that expenses were incurred on behalf of the HomeFinder.com business. The services are charged at cost resulting in no impact to net income.

Revenue Recognition

The primary source of revenue for the Company is from the sale of online subscription advertising products for the automotive, rentals and real estate industry segments. Online advertising sales to Affiliates, auto dealers, property managers, real estate agents, brokers and private parties are recognized as the service is delivered. Revenue is recorded net of credits.

The Company also sells banner and sponsorship advertising on its websites, pursuant to fixed fee or transaction based contracts. The customers are billed for impressions delivered or click-throughs on their advertisements. An impression is the display of an advertisement to an end-user on the website and is a measure of volume. A click-through occurs when an end-user clicks on an impression. Revenue is recognized evenly over the contract term for fixed fee contracts where a minimum number of impressions or click-throughs is not guaranteed. Revenue is recognized as the service is delivered for transaction based contracts. If the impressions or click-throughs delivered are less than the amount billed, the difference is recorded as deferred revenue and recognized as earned.

Principles of Consolidation

The consolidated financial statements include the accounts of the Company and its subsidiaries. All intercompany transactions and balances have been eliminated.

Cash and Cash Equivalents

The Company considers all highly liquid investments with an original maturity of three months or less to be cash equivalents. Cash equivalents consist primarily of deposits in money market funds.

Restricted Cash

The Company had restricted cash of \$0 and \$45 million at December 31, 2012 and 2011, respectively, which was restricted to be used to pay dividends declared and payable in 2011 and 2010 to one of the Investors. The full restricted amount was disbursed to the Investor on February 9, 2012.

Marketable Securities Held in Trust

The Company's marketable securities held in trust relate to the deferred compensation plan (see Note 13) and are classified as trading securities, with unrealized gains and losses included in the Company's consolidated statements of operations. The marketable securities held in trust were \$11.1 million, \$10.4 million and \$9.4 million as of December 31, 2012, 2011 and 2010, respectively.

Property and Equipment

Property and equipment are stated at cost and depreciated on a straight-line basis over the estimated useful lives as follows:

Computer software and hardware

Furniture and fixtures

Casehold improvements

3-5 years
7 years
4 shorter of lease term or estimated useful life

Normal repairs and maintenance are expensed as incurred. The costs and related accumulated depreciation of assets sold or disposed of are removed from the balance sheet and any resulting gain or loss is included in the consolidated statement of operations.

Equity Investments

Investments in 20% to 50% owned companies, in which the Company has the ability to exercise significant influence over operating and financial policies of the invested company, but does not control the entity, are accounted for using the equity method. Non-marketable equity investments are recorded using the cost method or the equity method of accounting, depending on the facts and circumstances of each investment. Non-marketable investments in preferred shares that that do not meet criteria of in-substance common stock are accounted at cost. The Company's non-marketable equity investments are classified within other long-term assets on the consolidated balance sheets.

Under current accounting guidance, the Company is exempt from estimating the annual fair value of the cost method investment if no impairment indicators are present because it meets all the following criteria: is a non-public entity, has total assets less than \$100 million as of the financial reporting date and has no instrument that, in whole or in part, is accounted for as a derivative instrument. The Company assesses annually if there are any identified events or changes in circumstances that may have a significant adverse effect on the fair value of the investment which may indicate impairment. See Note 7 for additional investment information.

Goodwill

Goodwill represents the excess of the total purchase price of acquisitions over the fair value of the acquired assets. Goodwill is not amortized, but is subject to an impairment review annually and whenever indicators of impairment exist. Starting in 2012, the option was available to the Company to use the qualitative assessment of impairment. The Company chose to test for goodwill impairment, at the reporting unit level, using the two-step process. The first step involves a comparison of the estimated fair value of each reporting unit with its carrying value. Fair value is estimated using discounted cash flows of the reporting unit based on planned growth rates, and estimates of discount rates and residual values. If the carrying value exceeds the fair value, the second step of the process is necessary. The second step measures the difference between the carrying value and implied fair value of goodwill. If the carrying value exceeds fair value, goodwill is considered impaired and is reduced to fair value. The Company has goodwill as a result of its past acquisitions. See Note 5 for additional goodwill disclosures.

Valuation of Long-Lived Assets

The Company evaluates the carrying value of long-lived assets to be held or used whenever events or changes in circumstances indicate that the carrying amount may not be recoverable. The carrying value of a long-lived asset is considered impaired when the projected undiscounted cash flows are less than the carrying value. No impairment losses were incurred in 2012 and 2011. In 2010, impairment losses incurred were immaterial.

Website and Product Development Costs

Website product development costs are capitalized based upon the nature of the costs incurred and the stage of the website's development.

For software developed or obtained for internal use, the Company capitalizes costs based upon the nature of the costs incurred and the stage of software development. Internal-use software costs capitalized were immaterial for 2012 and 2011.

Advertising Expenses

The Company expenses all advertising costs as incurred. Total advertising expense was \$86.4 million, \$77.3 million, and \$67.2 million for the years ended December 31, 2012, 2011, and 2010, respectively.

Income Taxes

As a limited liability company, the Company, excluding HomeGain, is generally not subject to income taxes. HomeGain, a C corporation, accounts for income taxes in accordance with ASC 740, *Income Taxes*, and related accounting guidance.

Use of Estimates and Assumptions

The preparation of financial statements in conformity with generally accepted accounting principles requires management to make estimates and assumptions that affect the reported amounts of assets and liabilities and disclosure of contingent assets and liabilities at the date of the financial statements and the reported amounts of revenues and expenses during the reporting period. Actual results could differ from those estimates. Estimates are used for, but are not limited to, the accounting for: allowance for uncollectible accounts receivable, depreciation and amortization, useful lives of definite-lived assets, accrued expenses, goodwill, commitments and contingencies, among others.

Concentration of Credit Risk

Financial instruments that potentially subject the Company to significant concentrations of credit risk consist primarily of accounts receivable. To date, accounts receivable have primarily been derived from advertising fees billed to Affiliates, auto dealers, property managers, private parties, banner and sponsorship advertising clients and automobile manufacturers located in the United States. At December 31, 2012 and 2011, net accounts receivable from total Affiliates was \$11.0 million and \$10.6 million, respectively, which represented 15% and 18%, respectively, of the net accounts receivable. At December 31, 2012 and 2011, net accounts receivable from Investor Affiliates was \$8.5 million and \$8.2 million, respectively, which represents 12% and 14%, respectively of the net accounts receivable. At December 31, 2012 and 2011, net accounts receivable from Non-Investor Affiliates was \$2.5 million and \$2.4 million, respectively, which represents 3% and 4%, respectively of the net accounts receivable.

No Affiliate individually had accounts receivable greater than 10% of the consolidated total. The Company requires no collateral to support accounts receivable and maintains reserves for potential credit losses. Historically, such losses have been within management's expectations. The Company maintains reserves based upon the expected collectability of accounts receivable and establishes specific reserves when appropriate. The Company also has potential credit risk concentration in the auto manufacturing and newspaper publishing sectors. Of the gross accounts receivable balance of \$74.6 million and \$61.2 million as of December 31, 2012 and 2011, respectively, the auto manufacturing and newspaper publishing sectors represent 26% and 27% and 15% and 27%, respectively as of December 31, 2012 and 2011. No individual customer had a significant revenue concentration.

Changes in the allowance for doubtful accounts are as follows:

	2012	2011	2010
Balance at January 1	\$ 1,818	\$ 2,388	\$ 2,786
Charges to expenses	2,453	1,302	2,120
Write-offs, net of recoveries	(2,413)	(1,872)	(2,518)
Balance at December 31	\$ 1,858	\$ 1,818	\$ 2,388

Fair Value of Financial Instruments

The Company's financial instruments include cash and cash equivalents, marketable securities, accounts receivable, accounts payable and accrued liabilities. Due to the short-term nature of these items, the carrying values are deemed to approximate fair value.

2. Recently Issued Pronouncements

In July 2012, the FASB issued guidance related to the testing of indefinite-lived intangible assets for impairment. The guidance provides an entity the option to first assess qualitative factors to determine whether events or circumstances indicate that it is more likely than not that the indefinite-lived asset is impaired. If an entity concludes that it is more likely than not that an indefinite-lived intangible asset is not impaired, no further analysis is required. However, if an entity concludes otherwise, it would be required to determine the fair value of the indefinite-lived intangible asset and perform the quantitative impairment test by comparing the fair value with the carrying amount. The guidance also gives the entity the option to bypass the qualitative assessment for any period and proceed directly to performing the quantitative impairment test and resume performing the qualitative assessment in any subsequent period. The Company adopted this guidance for fiscal years beginning on January 1, 2012 and it did not impact the Company's consolidated financial statements.

3. Operating Leases

The company is obligated as lessee under certain non-cancelable operating leases for office space, and is also obligated to pay insurance, maintenance and other executory costs associated with the leases. Rental expense during 2012, 2011 and 2010 was approximately \$6.3 million, \$5.7 million and \$5.2 million, respectively.

Future minimum operating lease payments at December 31, 2012 are as follows:

2013	\$ 7,500
2014	6,559
2015	5,227
2016	5,270
2017 and thereafter	3,810
Total	\$ 28,366

4. Property and Equipment

Property and equipment at December 31, 2012 and 2011 consisted of the following:

	2012	2011
Computer software and hardware	\$ 41,788	\$ 33,411
Furniture and equipment	5,800	6,386
Leasehold improvements	6,113	5,877
	 53,700	45,674
Less: Accumulated depreciation	(33,794)	(28,422)
Total	\$ 19,906	\$ 17,252

Depreciation expense was \$9.0 million \$8.6 million and \$8.2 million for the years ended December 31, 2012, 2011 and 2010, respectively.

5. Goodwill

Management has determined the Company has three reporting units - Cars, Apartments and HomeGain. The goodwill is allocated as \$12.4 million in the Cars reporting unit and \$3.5 million in the Apartments reporting unit. The Company performs the required annual impairment assessment of its goodwill in the fourth quarter. Due to the continuing economic challenges in the real estate market and its effect on HomeGain's financial results, the Company recognized an \$11.5 million impairment charge to goodwill which was recorded as a result of the annual impairment test in 2010. The accumulated impairment loss as of December 31, 2012 and December 31, 2011 is \$85.6 million. There is no goodwill remaining in the HomeGain reporting unit after the impairment.

Management determined that the fair value of the Cars and Apartments reporting units exceeded the respective carrying value significantly and accordingly, goodwill within these reporting units was not determined to be impaired. Management will continue to evaluate for impairment of goodwill, if any, based on further declines in the real estate market or other impairment triggers.

6. Definite Lived Intangible Assets

The Company has definite lived intangible assets from recent acquisitions which consist primarily of unamortized assets that fully expire in the year 2020. The following table sets forth balance sheet information for intangible assets subject to amortization, excluding goodwill:

	ar	L/Domain nd Trade Names	-	Customer lationships	A	endor & Affiliate ationships	Overall echnology	Patent	Total
At December 31, 2012									
Gross intangible assets	\$	2,136	\$	1,590	\$	360	\$ 4,200	\$ 510	\$ 8,796
Accumulated amortization		(2,135)		(1,590)		(360)	(4,192)	(176)	(8,453)
Intangible assets, net	\$	1		_	\$	_	\$ 8	\$ 334	\$ 343
	ar	L/Domain nd Trade Names		Customer lationships	Ā	endor & Affiliate ationships	Overall echnology	Patent	Total
At December 31, 2011									
Gross intangible assets	\$	2,136	\$	1,590	\$	360	\$ 4,200	\$ 510	\$ 8,796
Accumulated amortization		(2,034)		(1,590)		(357)	(4,092)	(122)	(8,195)
Intangible assets, net	\$	102			\$	3	\$ 108	\$ 388	\$ 601

Amortization expense was \$0.3 million, \$0.5 million and \$0.7 million for the years ended December 31, 2012, 2011 and 2010, respectively. Based upon the current amount of intangibles subject to amortization, the estimated amortization expense for each of the succeeding five years is as follows: 2013: \$0.1 million; 2014: \$0.05 million; 2015: \$0.05 million; 2016: \$0.05 million; 2017: \$0.05 million. The useful lives range from 1- 9 years.

7. Business Investments

In November 2012, the Company invested \$5.0 million for a 25% interest in RepairPal, an online marketplace offering consumers a price estimator for car repairs and an ability to research repair shop reviews, for preferred stock, initially convertible into an equal number of shares of common stock. Each share of preferred stock carries a number of votes equal to the number of shares of common stock, has substantive liquidation preference and is not actively traded.

The Company accounts for its investment in RepairPal under the cost method. While the Company believes it has the ability to exercise significant influence, it has determined that its investment was not substantially similar to common stock on the acquisition date because it has a substantive liquidation preference over common stock. This factor precludes the Company from accounting for the investment under the equity method.

The aggregate carrying amount of the investment at December 31, 2012 is \$5.0 million. The Company did not estimate the fair value of the investment because it did not identify any events or circumstances that may have had a significant adverse effect on the investment's value.

8. Discontinued Operations

In the fourth quarter of 2012, the Company executed a letter of intent to sell its HomeGain subsidiary and exclusive negotiation rights were assigned to a buyer as of December 31, 2012. The statement of operations for 2012, 2011 and 2010 includes results from HomeGain. See Note 17 for subsequent event disclosures.

Results of the discontinued operations at December 31 are summarized as follows (in thousands):

	 2012	2011	2010	
Total revenue	\$ 8,312	11,795	\$ 13,023	
Total expenses	9,061	12,111	25,145	
(Loss) from discontinued operations (including goodwill impairment charges of \$11,513 in 2010)	\$ (749) \$	316)	\$ (12,122)	

Assets and liabilities of discontinued operations, excluding intercompany notes receivable, at December 31 are summarized as follows (in thousands):

	 2012	2011
Current assets	\$ 2,803	\$ 3,685
Net property and equipment	327	598
Other assets	(1,338)	(892)
Assets of discontinued operations	\$ 1,792	\$ 3,391
Current liabilities	\$ 905	\$ 1,758
Other liabilities	250	247
Liabilities of discontinued operations	\$ 1,155	\$ 2,005

9. Related Party Transactions

Net sales to Investor Affiliates totaled \$79.6 million, \$70.9 million and \$64.1 million for the years ended December 31, 2012, 2011 and 2010, respectively. Commissions to the Affiliates totaled \$19.8 million, \$15.2 million and \$13.2 million for years ended December 31, 2012, 2011 and 2010, respectively. Net accounts receivable from Investor Affiliates totaled \$8.5 million and \$8.2 million as of December 31, 2012 and 2011, respectively.

Pursuant to Affiliate Agreements between the Company and each of its Affiliates, Affiliates are assigned a sales territory to sell the Company's products on a wholesale/retail basis. The Affiliate Agreements specify print and online promotion obligations of the Affiliate, bar the Affiliates from engaging in specified activities and identify performance obligations of the Company and the Affiliate. Each Investor owned Affiliate Agreement contains language requiring the Company to treat all similarly situated Investor Affiliates equally.

The Company also has a shared service agreement with HomeFinder.com as a result of the spin-off that occurred in March 2009. Under the agreement, the Company provides legal, facilities, technology, office space, accounting, and human resource services to HomeFinder.com at cost without any markup on the services. Total shared service revenue recognized for 2012, 2011 and 2010 was \$2.1 million, \$2.9 million and \$3.2 million, respectively, to offset the \$2.1 million, \$2.9 million and \$3.2 million of incurred expenses in 2012, 2011 and 2010. HF shared services revenue is included within the net revenue line item on the income statement.

10. Fair Value Measurements

The Company accounts for certain items using the fair market value method of accounting which establishes a fair value hierarchy for those items measured at fair value that distinguishes between assumptions based on market data (observable inputs) and the Company's assumptions (unobservable inputs). The fair value hierarchy consists of the following three levels:

- Level 1- Quoted prices in active markets that the Company has the ability to access for identical assets or liabilities;
- Level 2 Quoted prices for similar instruments in active markets, quoted prices for identical or similar instruments in markets that are not active, and model-based valuations in which all significant inputs are observable in the market; and
- Level 3 Valuations using significant inputs that are unobservable in the market and include the use of judgment by the Company's management about the assumptions market participants would use in pricing the asset or liability.

The Company's financial assets and liabilities that are carried at fair value on a recurring basis in the consolidated balance sheet include the Long Term Incentive Plan ("LTIP") assets and liabilities and marketable securities.

The following table presents the LTIP investments carried at fair value as of December 31, 2012, by category on the consolidated balance sheet in accordance with the valuation hierarchy defined above:

	Level 1		L	evel 2	Level 3			Total		
Cash	\$	471	\$		\$	_	\$	471		
Mutual funds		8,589		_		_		8,589		
Fixed income fund				2,039		_		2,039		
	\$	9,060	\$	2,039	\$	_	\$	11,099		

The following table presents the LTIP investments carried at fair value as of December 31, 2011, by category on the consolidated balance sheet in accordance with the valuation hierarchy defined above:

	Level 1		Level 2		Level 3		Total	
Cash	\$	148	\$	_	\$	_	\$	148
Mutual funds		8,144		_		_		8,144
Fixed income fund				2,125				2,125
	\$	8,292	\$	2,125	\$	_	\$	10,417

The following is a description of the Company's valuation methodologies for assets and liabilities measured at fair value.

Fair value for mutual funds is measured using quoted market prices at the reporting date multiplied by the quantity held.

The Company has an investment in a commingled fund for which quoted market prices are not available. The value of the investment represents the net asset value as provided by the trustee. Management performs its own pricing diligence by reviewing the net asset value and by obtaining audited financial statements from the trustee.

11. Retirement Plan

The Company has a 401(k) Retirement Savings Plan, which is qualified under Section 401(k) of the Internal Revenue Code and for which all full-time Company employees are eligible. Participants are eligible on the first day of the quarter following the date of hire after one month of service and are allowed to make tax-deferred contributions up to 100% of annual compensation, subject to limitations specified by the Internal Revenue Code.

The Company match is 100% of the employee's contribution up to 3% of the employee's salary, and thereafter 50% of the employee's contribution, until the employee's contributions reach 5% of the employee's salary. All employees are fully vested immediately. For the years ended December 31, 2012, 2011 and 2010, the Company expensed matching contributions in the amounts of \$3.0 million, \$2.7 million and \$2.3 million, respectively.

12. Class A Common Units and Members' Equity

As of December 31, 2012, 2011 and 2010, there were 184.9 million authorized, issued and outstanding Class A common units and 1.6 million authorized and issued Class B common units, none of which were outstanding. Class A common units have voting rights of one vote per unit.

In December 2012, 2011 and 2010, the Company declared a dividend of \$74 million, \$68 million and \$95 million, respectively. The dividends were treated as a return of capital to Investors given the accumulated deficit balance. The entire \$74 million dividend was declared and paid in December 2012. Of the \$68 million dividend declared in December 2011, \$49 million was paid to Investors and \$19 million was held in restricted cash at the request of one Investor. Of the \$95 million dividend declared in December 2010, \$69 million was paid to Investors and \$26 million was held in restricted cash at the request of one Investor. The 2011 and 2010 held dividends totaling \$45 million were paid to the one Investor on February 9, 2012, and zero is remaining in restricted cash.

13. Long-Term Incentive Plan

In June 2001, the Company's LTIP was established. The Company, at its discretion, may designate up to 60 key employees to participate in the LTIP and may make annual contributions to the participants' account. The contributions are invested at the participant's direction among investment options including mutual funds and money market funds. In 2012, 2011 and 2010 the Company contributed \$2.4 million, \$2.8 million and \$2.2 million, respectively. The total amount contributed by the Company is marked to market quarterly and any unrealized gains (losses) are recognized through the income statement.

The amounts contributed to participants' accounts vest over a three-year period. One-third of the amount contributed in a plan year (and any increases or decreases in the account as a result of income, gains, losses or costs allocated to the account) vests and is payable on February 15th of each of the three succeeding plan years after the plan year in which the contribution was made. Once a portion of an award vests, it is either deferred for one year or paid to the participant. This initial deferral election is made by the participant prior to the plan year for which the award was issued. One year following the vesting date, that same portion of the deferred award is either deferred for five years or paid to the participant. This subsequent deferral election is made not later than December 31st of the plan year prior to the plan year for which the award was issued. If a participant is involuntarily terminated other than for cause as defined by the plan, the participant's account becomes 100% vested and distributed. If a participant resigns, the vested portion of the participant's account is distributed and the unvested portion is forfeited. The forfeited funds are retained within the Trust and used to offset future contributions. For the year ended December 31, 2012 the forfeitures were \$0.5 million and immaterial for the years 2011 and 2010.

The Company applies accounting guidance for stock appreciation rights and other variable stock option or award plans for the cash awarded under this deferred compensation plan. Under this plan, deferred compensation expense was \$1.5 million, \$2.4 million and \$2.2 million for the years ended December 31, 2012, 2011 and 2010, respectively. The deferred compensation liability was \$9.7 million, and \$9.9 million at December 31, 2012 and 2011, respectively.

14. Share Appreciation Rights Plan

Effective as of January 1, 2012, the Company established a Share Appreciation Rights (SAR) Plan. The Classified Ventures Share Appreciation Rights Plan is intended to motivate certain key employees of Classified Ventures, LLC to maximize their contributions to the long-term success of the Company and to encourage them to remain in the employ of the Company through awards of Share Appreciation Rights. The Compensation Committee of the Company, at its discretion, may designate key employees to participate in the plan. Eligible participants will receive a number of stock appreciation rights annually that entitle the employee to receive the appreciation in the fair market value of a share from the date of grant up to a specified date or dates plus an amount equal to the distributions per share (adjusted using an assumed 40% corporate tax rate). Benefits paid under this plan will be made in cash, not common stock, at the end of the three year vesting period from the original grant date. Expenses related to the Share Appreciation Rights Plan have been recorded in accordance with the accounting standards for share based payments. Due to the cash settlement at the end of the performance period, the awards are classified as a liability and are remeasured each reporting period at fair value.

Under the SARs Plan, deferred compensation is based upon award of share appreciation rights, the value of which is related to the appreciation in the value of the common units of the Company. Awards granted in a given year vest to the participant over a three-year period and are settled in cash at the end of the three-year performance period. In 2012, the Company awarded \$3.3 million to participants with a base price of \$4.19 per right. The price was determined by a third party valuation analysis which based the company value on the combination of income and market approaches. Upon the settlement of vested rights, the participant receives a lump sum cash payment in an amount equal to (i) the value of a common unit as of the date of settlement less (ii) the grant price value of a common unit on the grant date, plus dividend distributions per unit.

Appreciation rights outstanding and exercisable as of December 31, 2012 and changes during the year ended were as follows:

ts / ts			Ave. Contract Terms	Aggregate Intrinsic Value		
ands)	(per right)		(in years)	(in thousands)		
_	\$	_				
3,298		4.19				
_		_				
(388)		4.19				
2,910	\$	4.19	2.0	\$	1,710	
970	\$	4.19	2.0	\$	570	
1	ts ands) — 3,298 — (388) 2,910	ts / Ave. ts Pt	ts / Ave. Grant Price ands) (per right) — 3,298 — — (388) 4.19 2,910 \$ 4.19	Weighted Ave. Grant Price	ts / Ave. Grant Price Terms ands) (per right) (in years) (in years) - \$	

The Company measures the cost associated with awards issued under the SARs Plan using a graded vesting intrinsic value method, which includes a price increase in market value and a dividend component. Under this method, the cost of services related to the SARs Plan reflects changes in the Company common unit price and the relative vesting period of the rights.

SARs expense was \$0.6 million for the 2012. No SARs Plan expense was capitalized as part of an asset and no significant plan modifications impacted the recorded expense in any of the reported years. At December 31, 2012, there was \$0.6 million of deferred compensation liability related to the SARs Plan.

The following table summarizes the aggregate intrinsic value, which includes a dividend component, related to nonvested SARs as of December 31, 2012:

	Rights / Units	Int	rease in trinsic Value	Aggregate Intrinsic Value		
	(in thousands)	(per right)		(in thousands)		
Exercised rights					_	
Vested rights outstanding	970	\$	0.59	\$	570	

Total unrecognized compensation cost related to nonvested SARs, which includes a dividend component, is estimated to be \$1.1 million at December 31, 2012. This cost is expected to be recognized over a remaining weighted-average vesting period of 2.0 years.

15. Income Taxes

As a limited liability company, earnings are included in the income tax returns of the Investors with the exception of its HomeGain subsidiary, which is a C corporation acquired June 30, 2005.

HomeGain had deferred tax assets of approximately \$19.8 million and \$19.9 million as of December 31, 2012 and 2011, respectively, relating primarily to federal and state net operating loss carryforwards. Realization of the deferred tax assets is dependent upon future taxable income, the amount and timing of which are uncertain. Accordingly, the net deferred tax assets at December 31, 2012 and 2011 have been fully offset by a valuation allowance of \$19.8 million and \$19.9 million, respectively. HomeGain had federal net operating loss carryforwards of approximately \$49.4 million and \$48.4 million as of the year ended December 31, 2012 and 2011 respectively. The federal net operating loss carryforwards will begin to expire in 2019, if not utilized. No adjustments for uncertain tax positions, interest, or penalties were recorded at December 31, 2012, 2011 and 2010.

16. Commitments and Contingencies

The Company is party to lawsuits arising out of the normal course of business. Management believes the final outcome of such litigation will not have a material adverse effect on the Company's consolidated financial position, results of operations or cash flows.

17. Subsequent Events

The Company assessed events occurring subsequent to December 31, 2012 and through February 22, 2013, for potential recognition and disclosure in the consolidated financial statements. As of this date, no material subsequent events exist.

The Company determined, other than as disclosed below, that there were no subsequent events or transactions as of February 22, 2013 that required recognition or disclosure in the consolidated financial statements.

On February 4, 2013, the Company sold various assets and liabilities related to HomeGain for \$4.0 million, of which \$3.6 million consisted of immediate cash and the remaining \$0.4 million to be paid in one-year, subject to working capital adjustments. The sale resulted in a gain of approximately \$3.4 million.